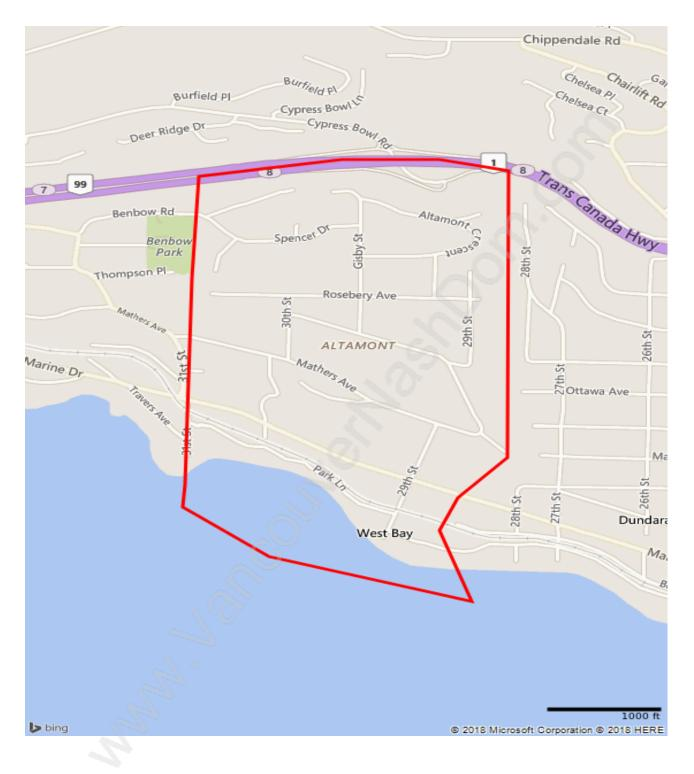
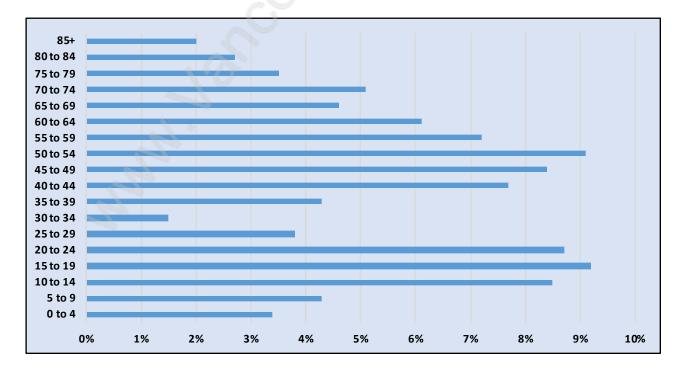
Altamont





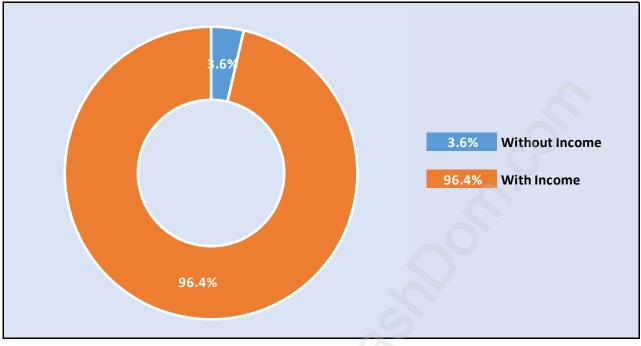


Population by Age in Altamont



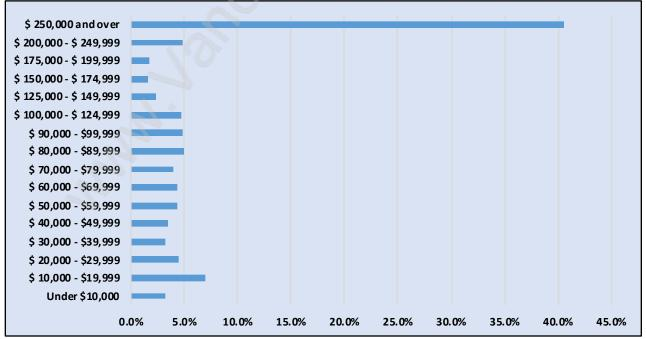
Population Age 15+ by Income Status in Altamont





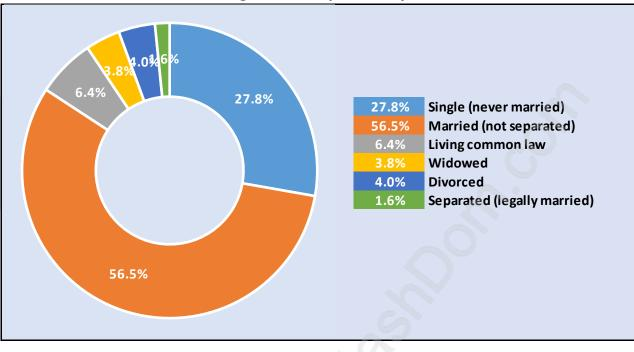
Households by Income in Altamont



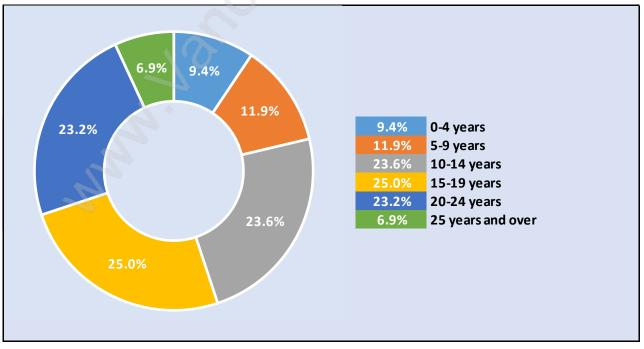


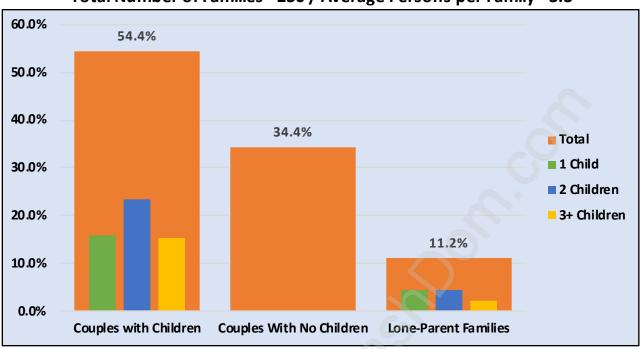
Families in Altamont

Average Persons per Family - 3.3



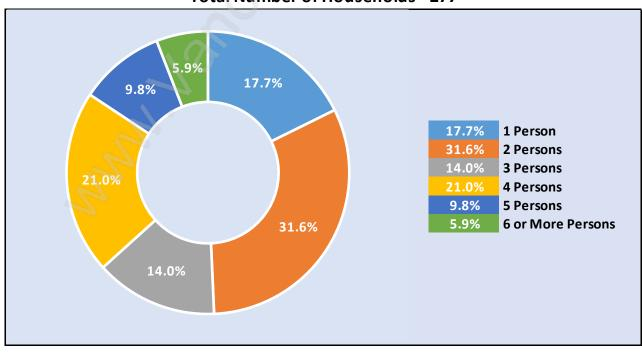
Children at Home in Altamont Total Number of Children at Home - 302



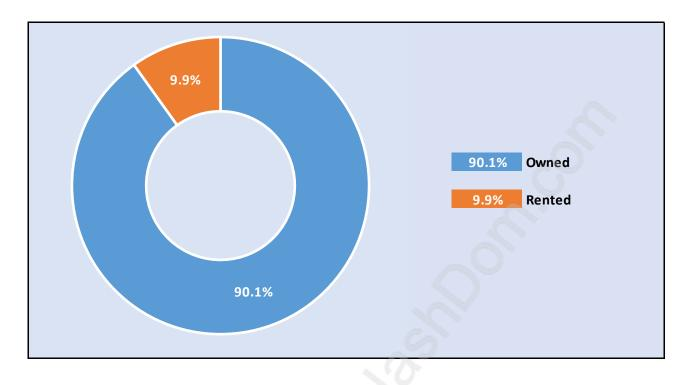


Family Structure in Altamont Total Number of Families - 230 / Average Persons per Family - 3.3

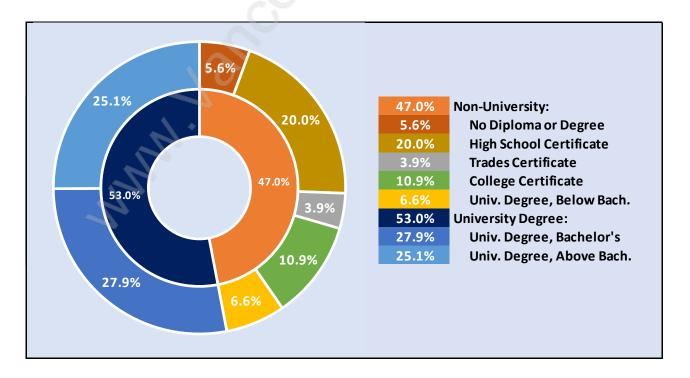
Households by Household Size in Altamont Total Number of Households - 277

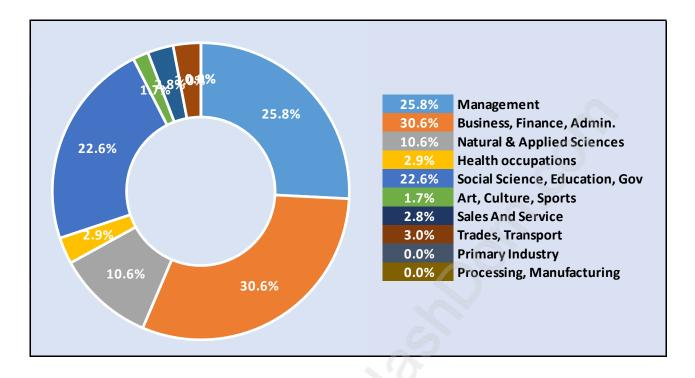


Dwellings in Altamont

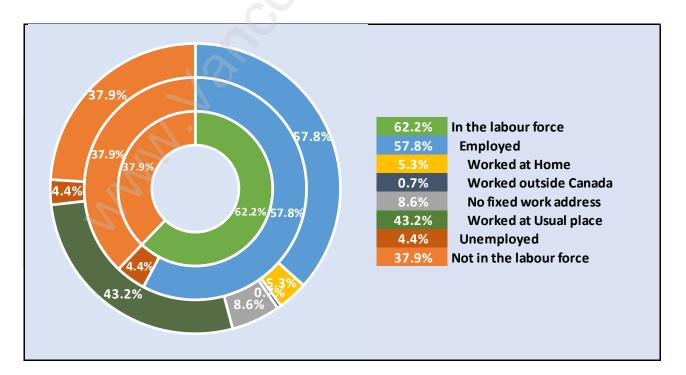


Population Age 15+ in Altamont

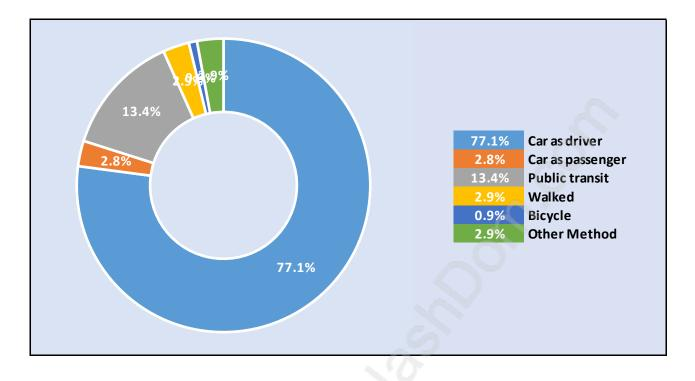




Labour Force Participation in Altamont

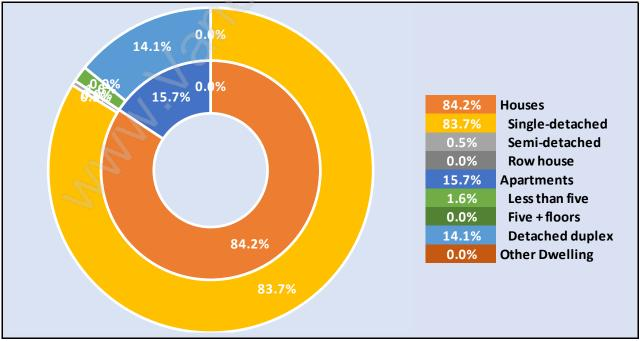


Travel To Work in (from) Altamont



Occupied Dwellings by Structure Type in Altamont

Dominant Bulding Type - Houses



Dominant Period of Construction - Before 1960 ۵% 47.6% Before 1960 21.1% 1961-1980 17.4% 1981-1990 17.4% 1991-2000 47.6% 2.2% 2001-2005

21.1%

5.4%

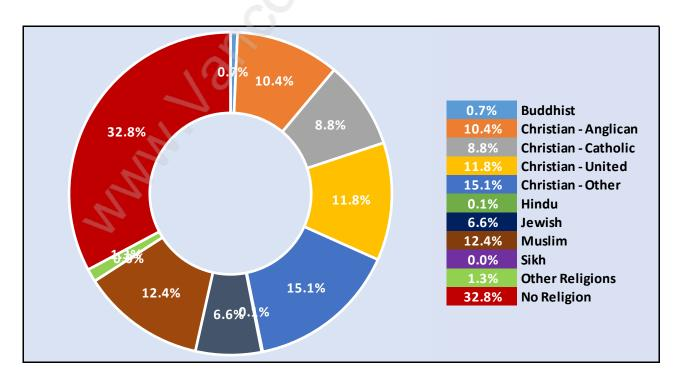
3.1%

2006-2012

After 2012

Private Dwellings by Period of Construction in Altamont

Population by Religion in Altamont



Population by Home Languages in Altamont

	0% 10%	20%	30%	40%	50%	60%	70%	80%	90%	100%
English									9	0.7%
Persian	2.9%									
Multiple Languages	1.6%									
Mandarin	1.0%									
Chinese n.o.s	0.9%									
Russian	0.7%									
Other Languages	0.5%									
French	0.5%									
Hungarian	0.4%									
Korean	0.2%									
Italian	0.2%									
Panjabi	0.1%									
Cantonese	0.1%									
Taga log	0.1%									
Arabic	0.1%									
Vietnamese	0.0%									
Hindi	0.0%									
Tamil	0.0%									
Spanish	0.0%									
Urdu	0.0%									
Bengali	0.0%									
Gujarati	0.0%									
German	0.0%									
Japanese	0.0%									
Portuguese	0.0%									
Greek	0.0%									
Polish	0.0%									
Aboriginal Languages	0.0%									
Somali	0.0%									
Czech	0.0%									
Turkish	0.0%									
Serbian	0.0%									
Creoles	0.0%									
Croatian	0.0%									
Romanian	0.0%									
Dutch	0.0%									
Ukrainian	0.0%									