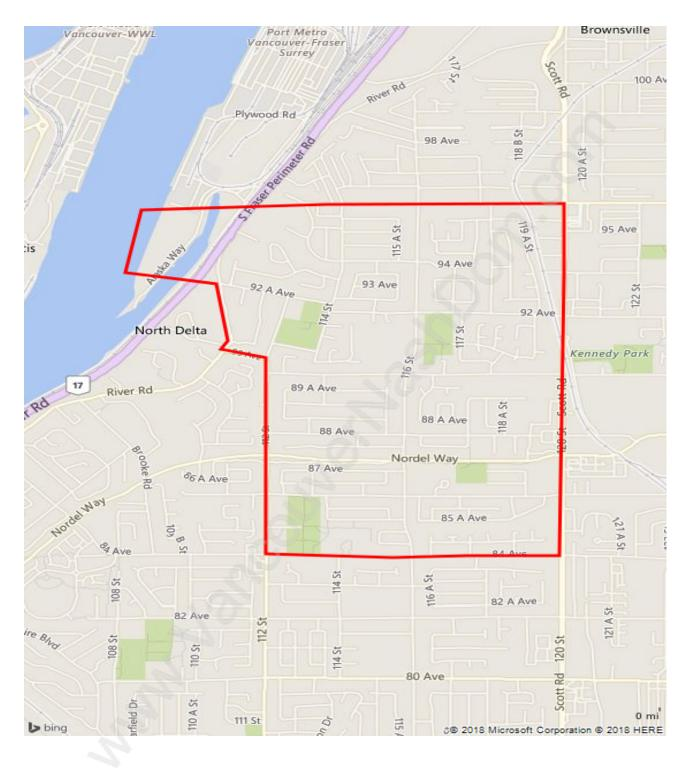
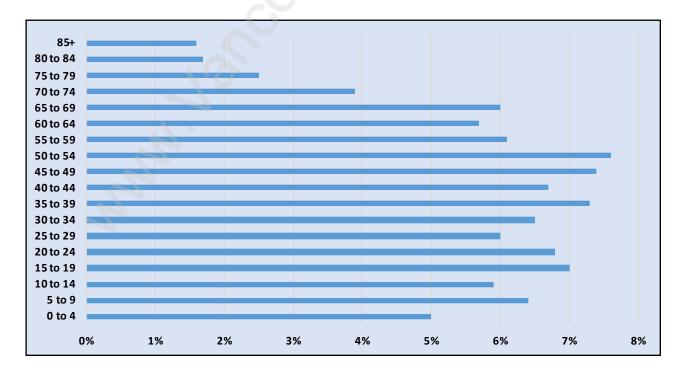
### Annieville





### **Population Trends in Annieville**

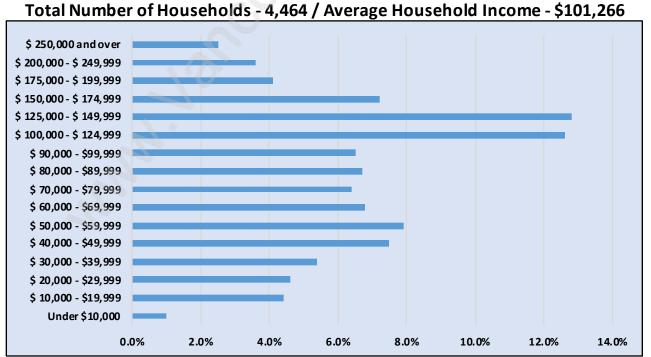
Population by Age in Annieville



# Total Population Age 15 - 11,656

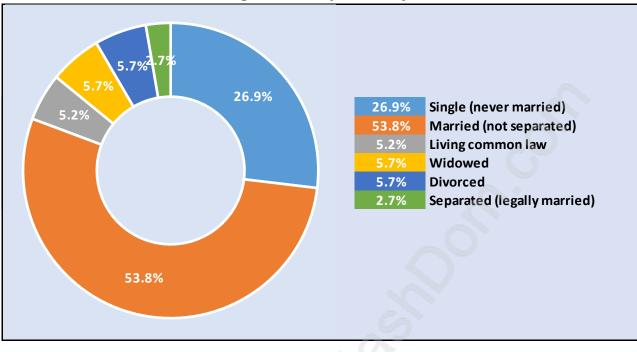
Population Age 15+ by Income Status in Annieville

# Households by Income in Annieville

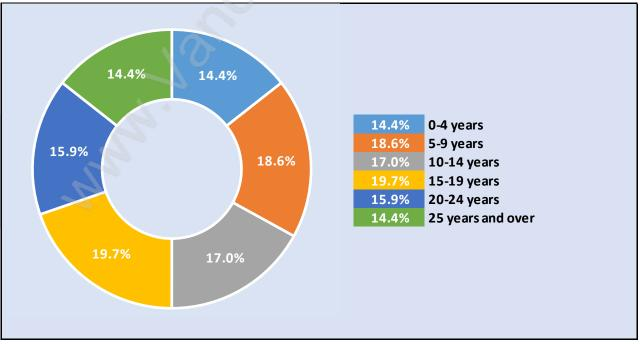


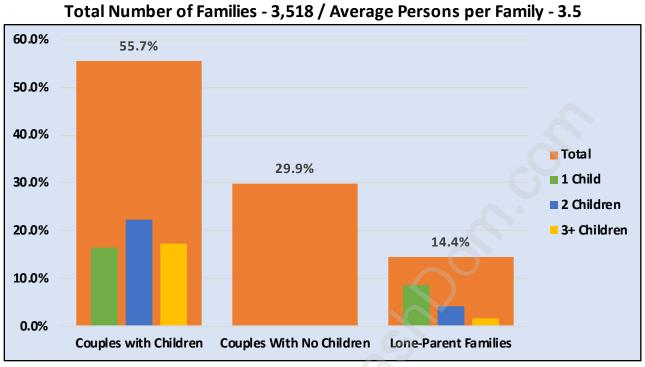
### **Families in Annieville**

**Average Persons per Family - 3.5** 



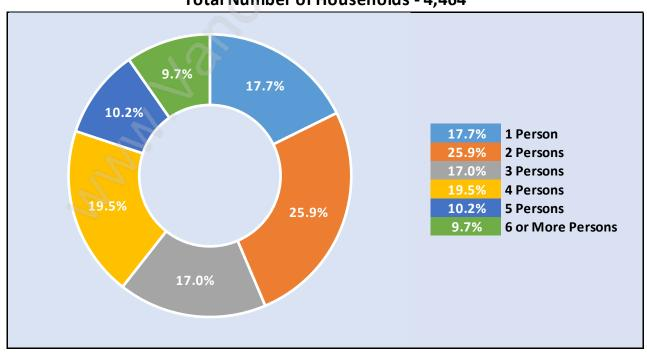
### Children at Home in Annieville Total Number of Children at Home - 4,880



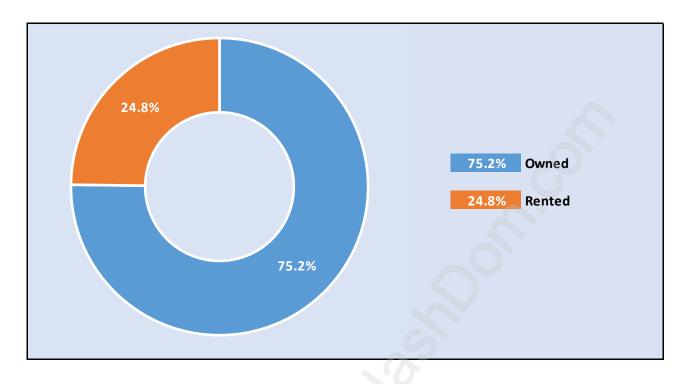


# Family Structure in Annieville

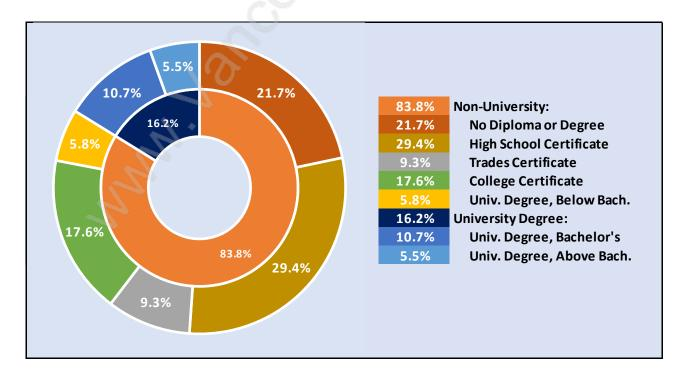
### Households by Household Size in Annieville Total Number of Households - 4,464

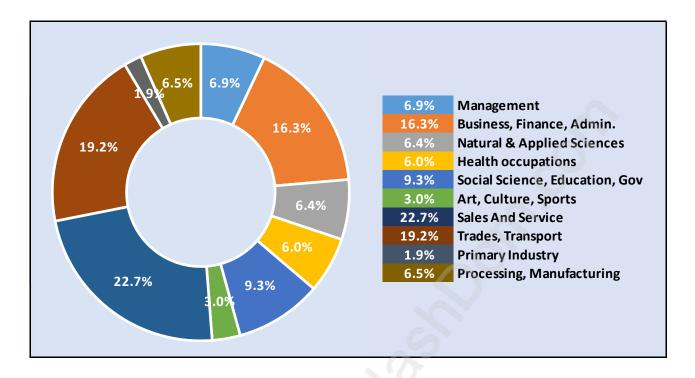


### **Dwellings in Annieville**

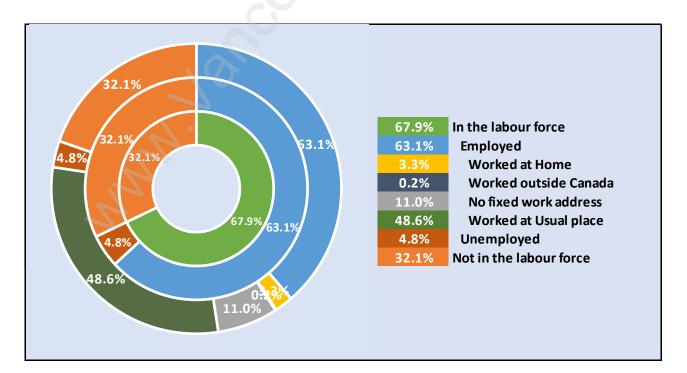


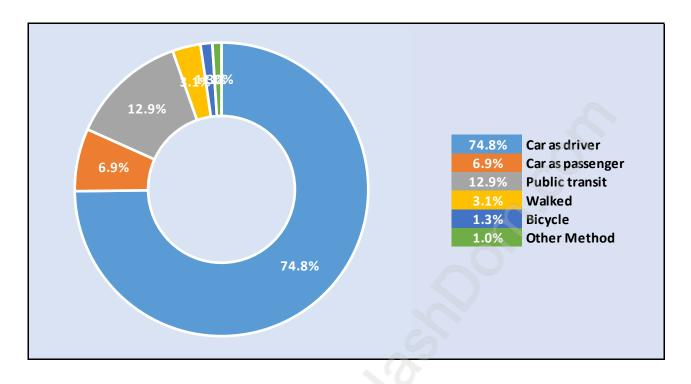
### Population Age 15+ in Annieville



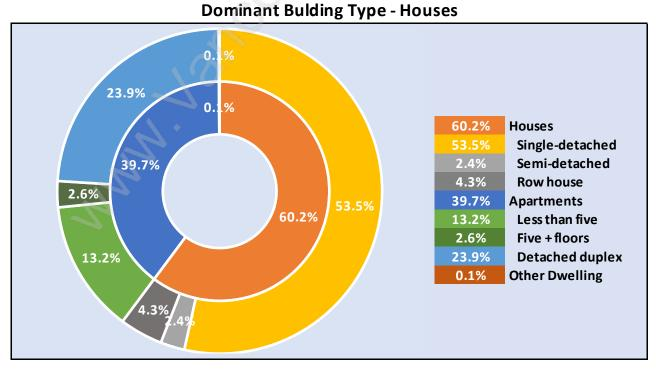


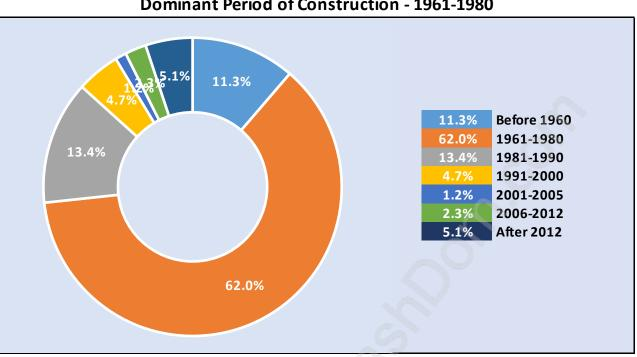
### Labour Force Participation in Annieville





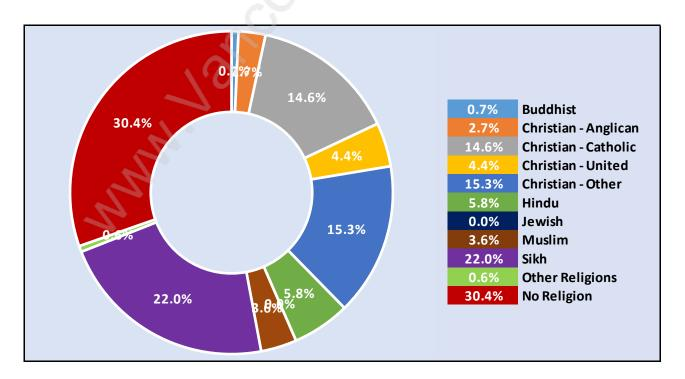
# Occupied Dwellings by Structure Type in Annieville





### Private Dwellings by Period of Construction in Annieville Dominant Period of Construction - 1961-1980

### Population by Religion in Annieville



# Population by Home Languages in Annieville

	0%	10%	20%	30%	40%	50%	60%	70%
English	1							66.4%
Panjab			16.3%					
Multiple Languages		8.1%						
Hind								
Other Languages	5 1.4%	6						
Tagalog								
Urdu	0.7%							
Chinese n.o.s	0.6%							
Spanish	0.6%							
Gujarat	i 0.4%							
Cantonese	e 0.3%							
Mandarir	n 0.3%							
Persiar	n 0.3%							
Russiar	n 0.2%							
Polish	n 0.2%							
Italiar	n 0.2%							
Vietnamese	e 0.1%							
Tami	l 0.1%							
Bengal	i 0.1%							
German	0.1%							
Japanese	e 0.1%							
Korear	( ) ( ) ( ) ( ) ( ) ( ) ( ) ( ) ( ) ( )							
Portuguese								
Arabio								
French								
Greek								
Serbiar	1 1 1 1 1 1 1 1 1 1 1 1 1 1 1 1 1 1 1							
Hungariar								
Romaniar								
Aboriginal Language								
Somal								
Czech								
Turkish								
Creoles								
Croatiar								
Dutch								
Ukrainiar	n 0.0%							