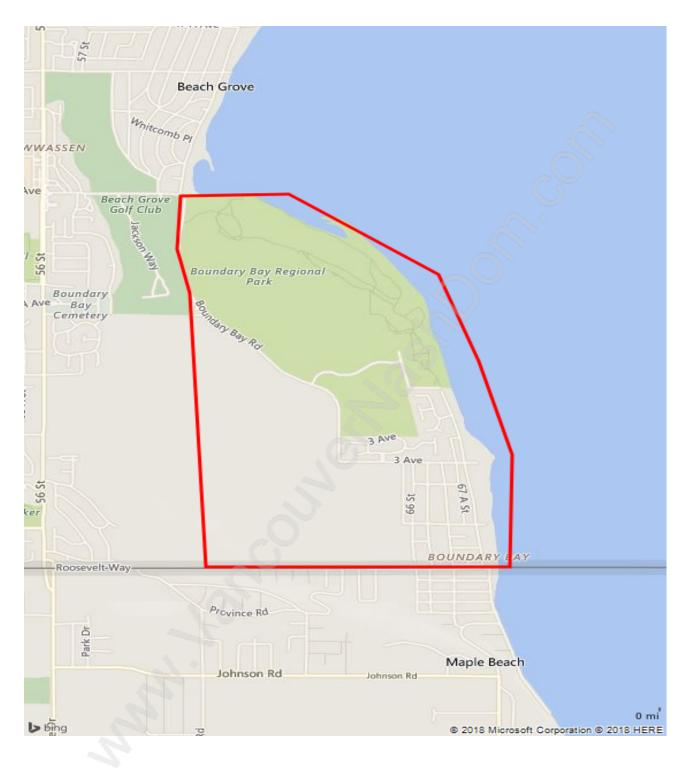
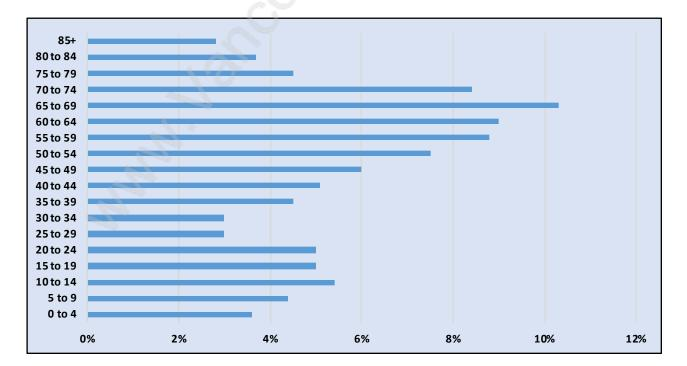
## **Boundary Beach**

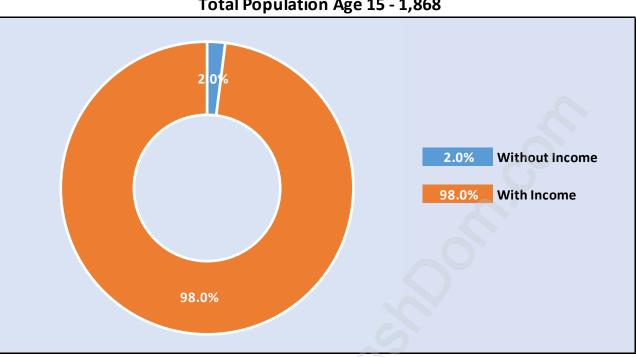




#### **Population Trends in Boundary Beach**

## Population by Age in Boundary Beach



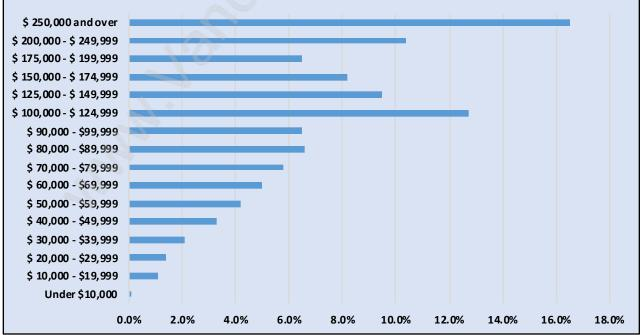


# Population Age 15+ by Income Status in Boundary Beach

Total Population Age 15 - 1,868

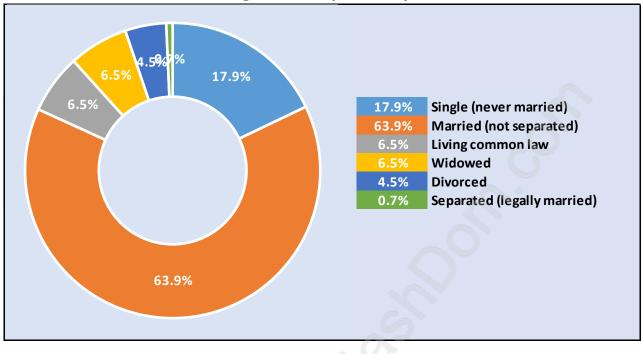
## Households by Income in Boundary Beach



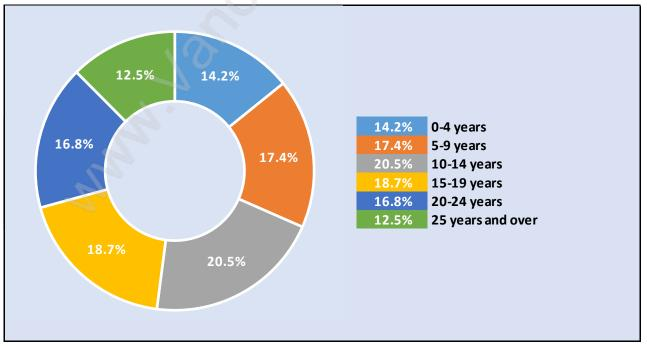


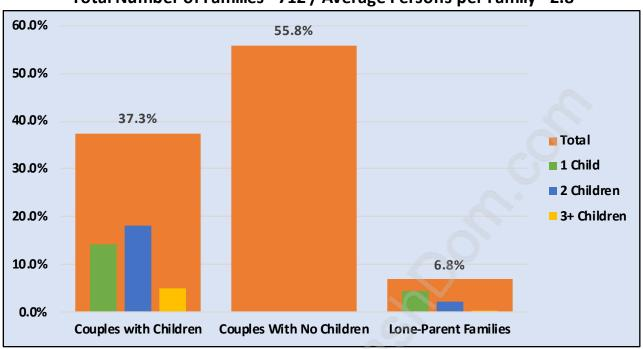
#### Families in Boundary Beach

**Average Persons per Family - 2.8** 



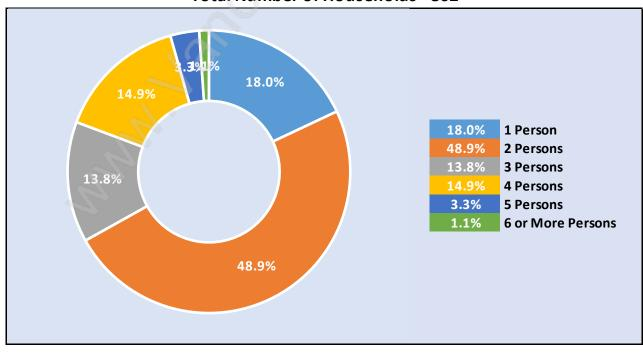
#### Children at Home in Boundary Beach Total Number of Children at Home - 548



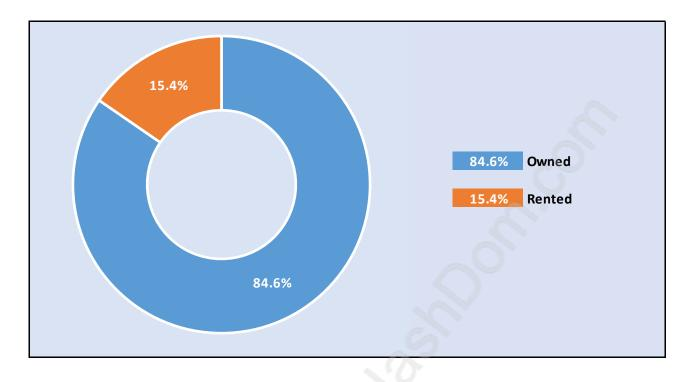


### Family Structure in Boundary Beach Total Number of Families - 712 / Average Persons per Family - 2.8

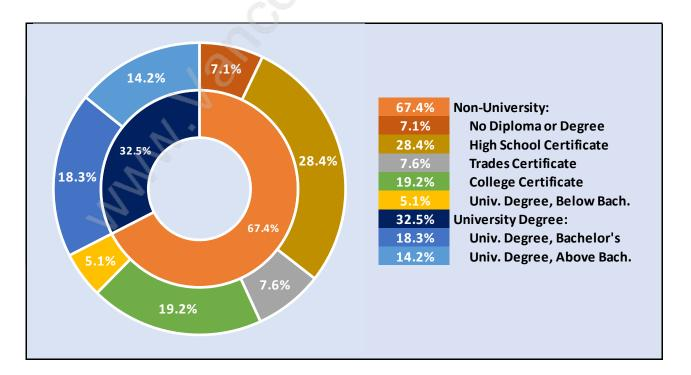
#### Households by Household Size in Boundary Beach Total Number of Households - 862

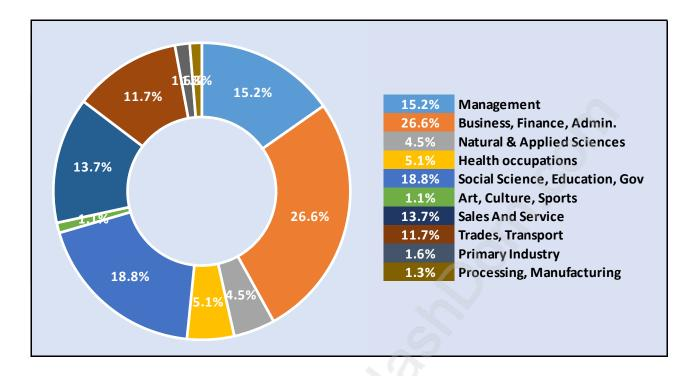


#### **Dwellings in Boundary Beach**

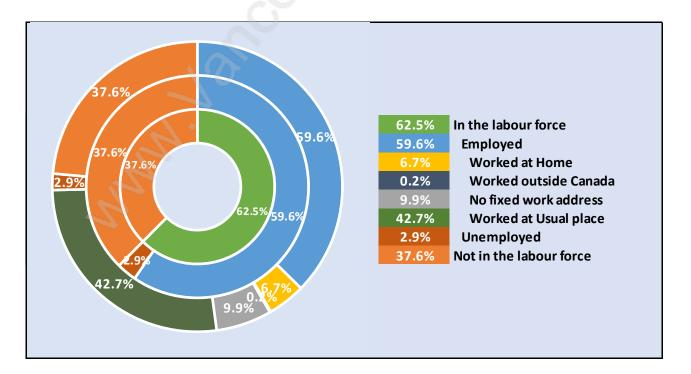


#### Population Age 15+ in Boundary Beach

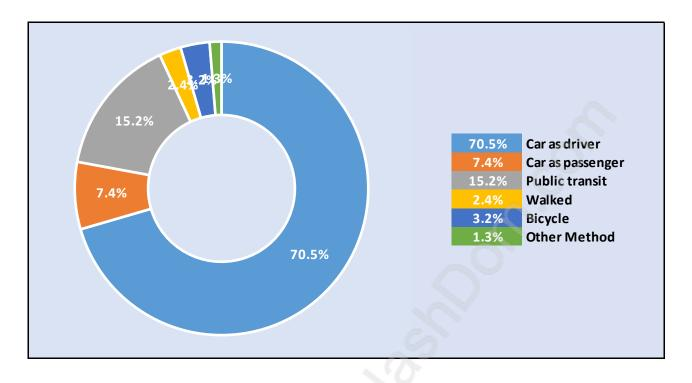




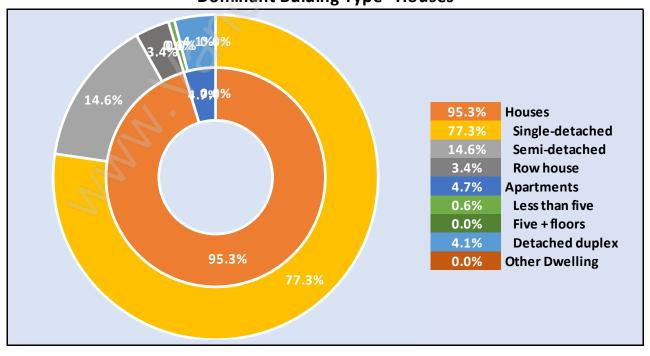
## Labour Force Participation in Boundary Beach

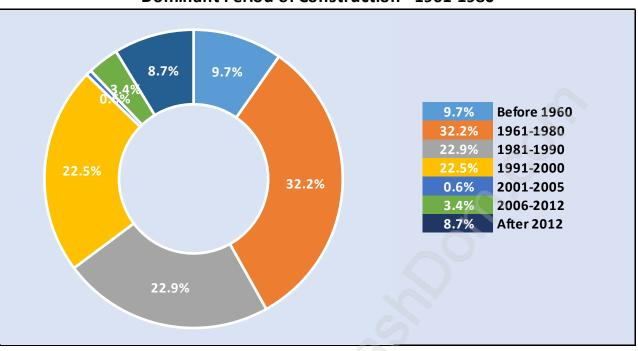


#### Travel To Work in (from) Boundary Beach



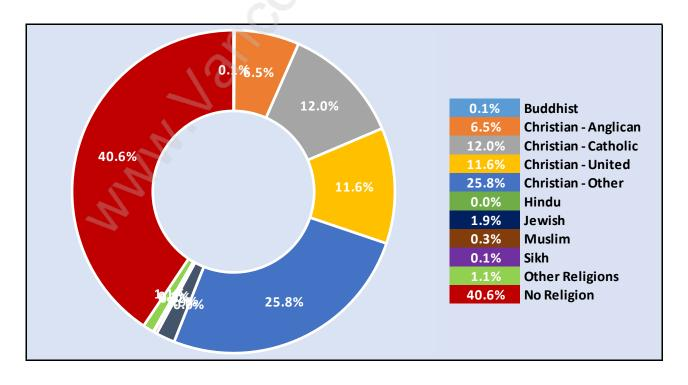
### Occupied Dwellings by Structure Type in Boundary Beach Dominant Bulding Type - Houses





#### Private Dwellings by Period of Construction in Boundary Beach Dominant Period of Construction - 1961-1980

#### Population by Religion in Boundary Beach



## Population by Home Languages in Boundary Beach

	0%	10%	20%	30%	40%	50%	60%	70%	80%	90%	100%	110%
English							1				97.6	5%
Multiple Languages		2%										
Other Languages												
Gujarati												
Korean	0.2	%										
French	0.2	%										
Russian	0.2	%										
Portuguese	0.1	%										
Panjabi	i 0.0	%										
Cantonese	0.0	%										
Tagalog	0.0	%										
Chinese n.o.s	0.0	%										
Vietnamese	0.0	%										
Mandarin	0.0	%										
Hindi	0.0	%										
Tami	0.0	%										
Spanish	0.0	%										
Urdu	0.0	%										
Bengali	i 0.0	%										
German	0.0	%										
Japanese	0.0	%										
Persian	0.0	%										
Arabic	0.0	%										
Greek	0.0	%										
Polish	0.0	%										
Italian	0.0	%										
Aboriginal Languages	0.0	%										
Somali	0.0	%										
Czech	0.0	%										
Turkish	0.0	%										
Serbian	0.0	%										
Creoles	0.0	%										
Croatian	0.0	%										
Hungarian	0.0	%										
Romanian	0.0	%										
Dutch	0.0	%										
Ukrainian	0.0	%										