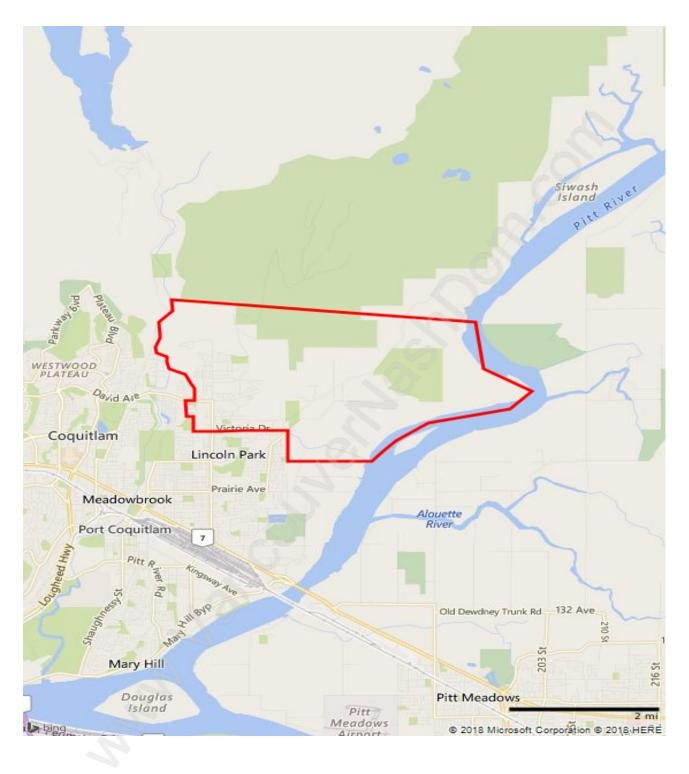
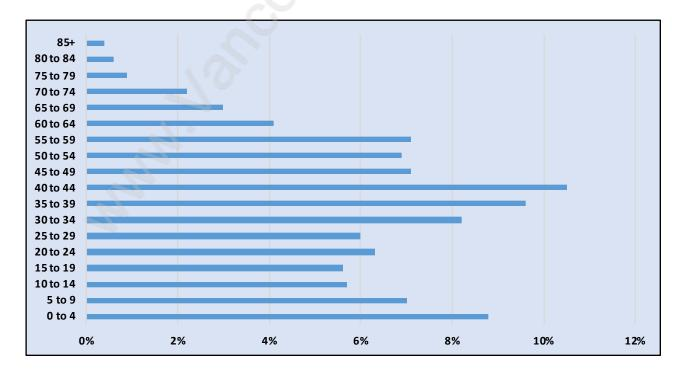
#### **Burke Mountain**

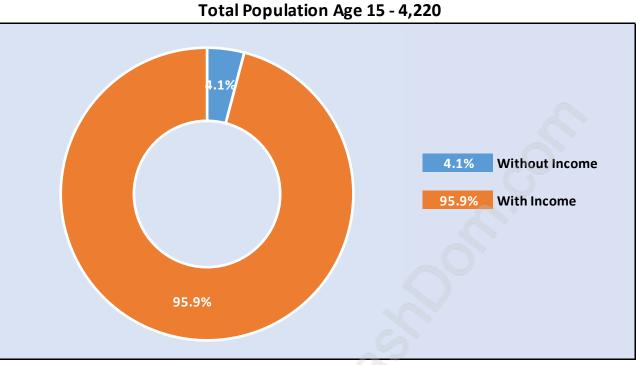




## **Population Trends in Burke Mountain**

Population by Age in Burke Mountain

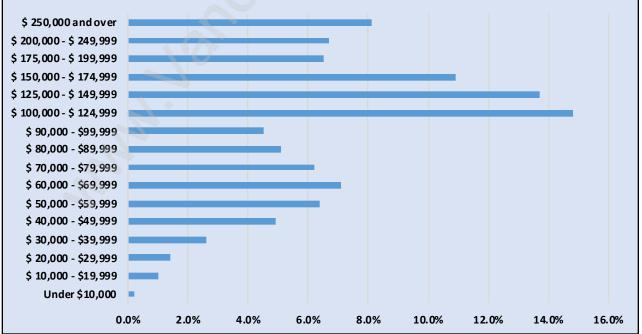




# Population Age 15+ by Income Status in Burke Mountain

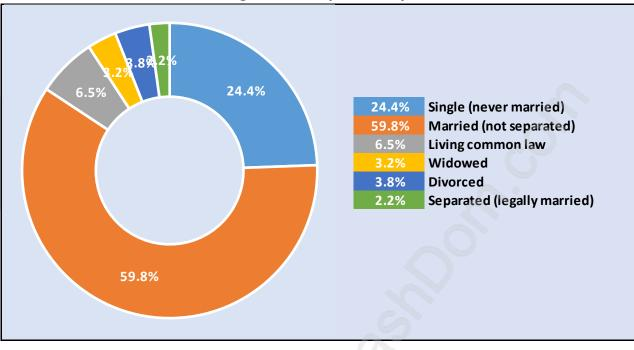
## Households by Income in Burke Mountain



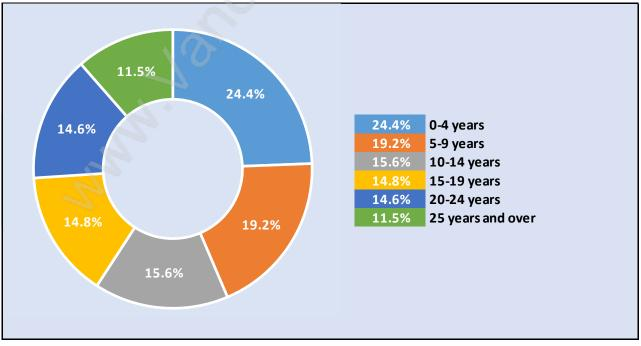


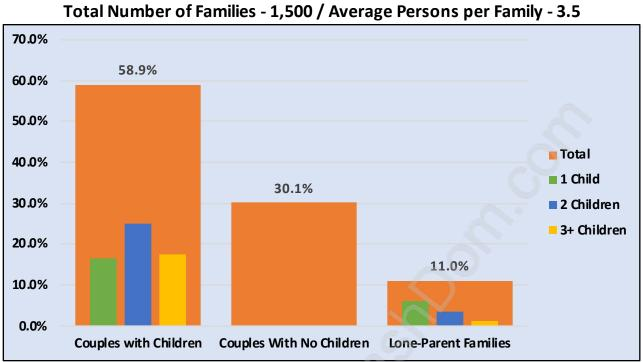
#### **Families in Burke Mountain**

**Average Persons per Family - 3.5** 



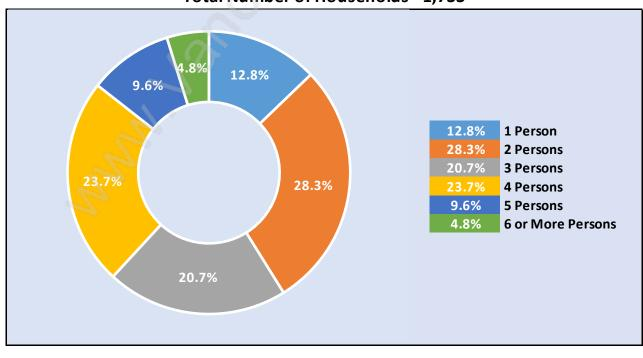
# Children at Home in Burke Mountain Total Number of Children at Home - 1,950



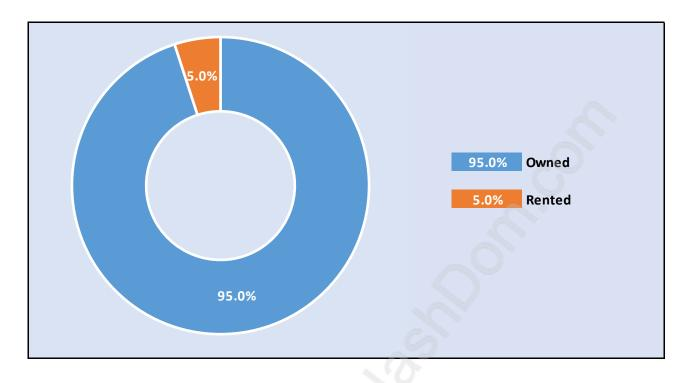


#### Family Structure in Burke Mountain Fotal Number of Families - 1,500 / Average Persons per Family - 3.5

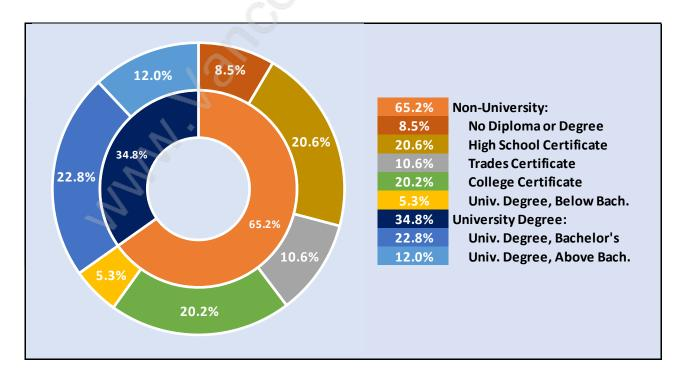
# Households by Household Size in Burke Mountain Total Number of Households - 1,733

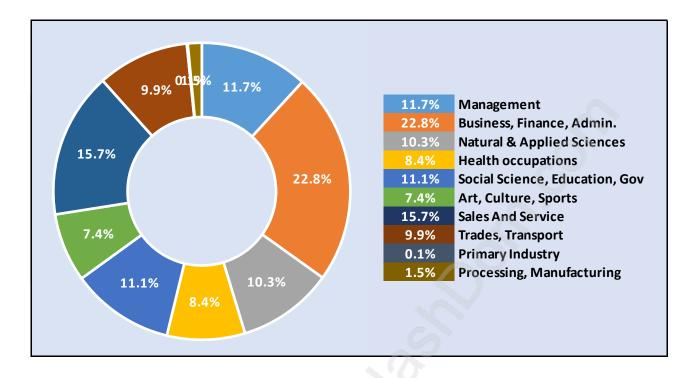


#### **Dwellings in Burke Mountain**

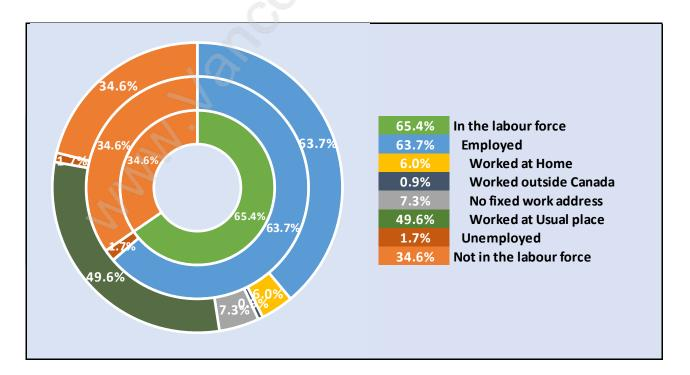


## Population Age 15+ in Burke Mountain

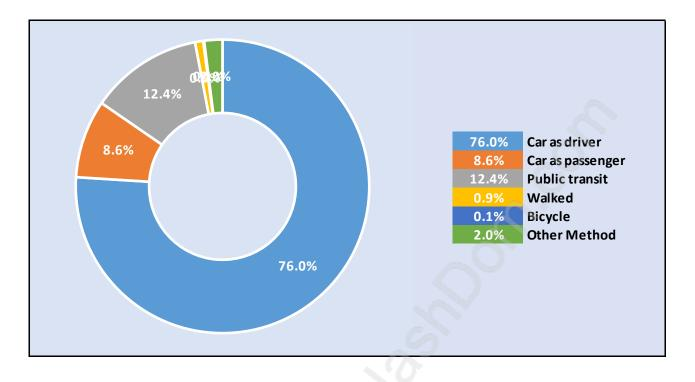




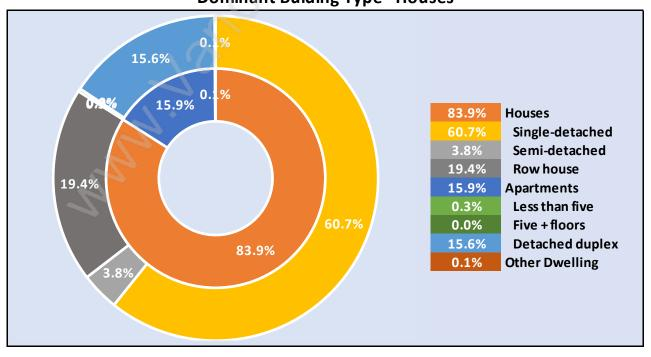
#### Labour Force Participation in Burke Mountain



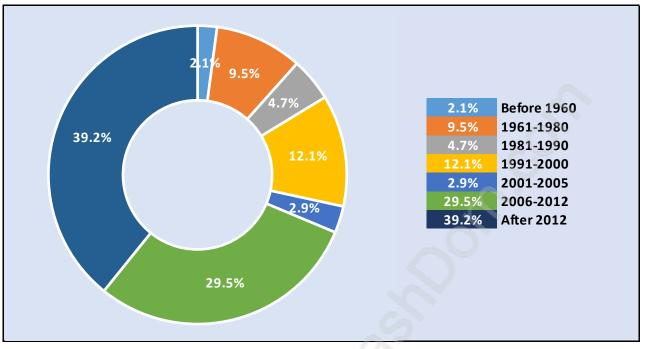
#### Travel To Work in (from) Burke Mountain



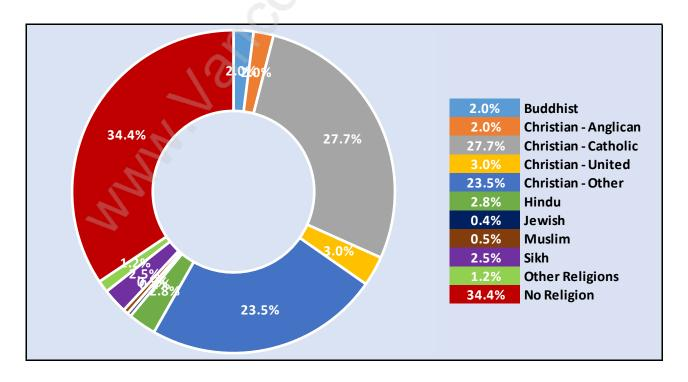
# Occupied Dwellings by Structure Type in Burke Mountain Dominant Bulding Type - Houses



## Private Dwellings by Period of Construction in Burke Mountain Dominant Period of Construction - After 2011



## Population by Religion in Burke Mountain



# Population by Home Languages in Burke Mountain

	0% 10%	20%	30%	40%	50%	60%	70%	80%	90%
English								76.6%	
Multiple Languages	4.8%								
Cantonese	3.2%								
Mandarin	2.9%								
Korean	2.5%								
Chinese n.o.s	1.8%								
Persian	1.5%								
Panjabi	1.2%								
Other Languages	1.0%								
Spanish	0.7%								
French	0.5%								
Russian	0.5%								
Tagalog	0.4%								
Japanese	0.4%								
Polish	0.4%								
Hindi	0.2%								
German	0.2%								
Portuguese	0.2%								
Italian	0.2%								
Vietnamese	0.1%								
Gujarati	0.1%								
Czech	0.1%								
Turkish	0.1%								
Serbian	0.1%								
Hungarian	0.1%								
Romanian	0.1%								
Dutch	0.1%								
Tamil	0.0%								
Urdu	0.0%								
Bengali	0.0%								
Arabic	0.0%								
Greek	0.0%								
Aboriginal Languages	0.0%								
Somali	0.0%								
Creoles	0.0%								
Croatian	0.0%								
Ukrainian	0.0%								