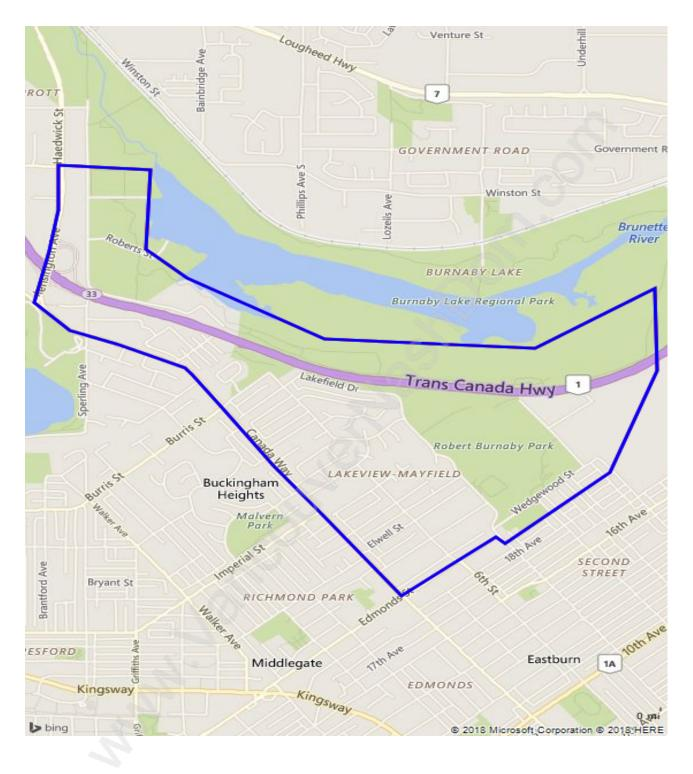
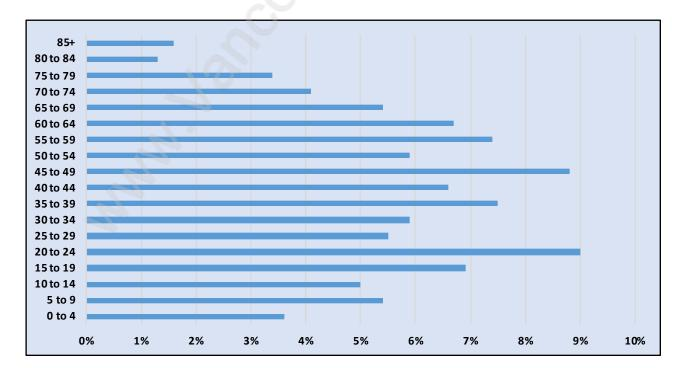
Burnaby Lake

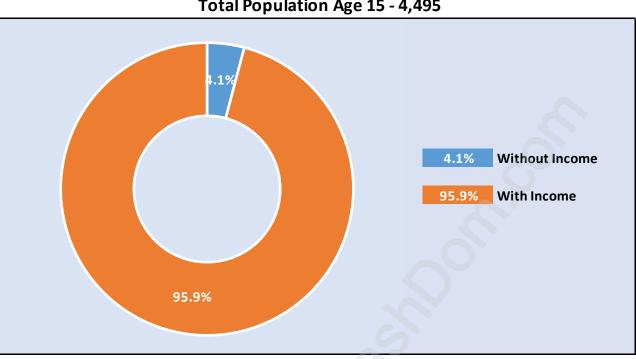




Population Trends in Burnaby Lake

Population by Age in Burnaby Lake



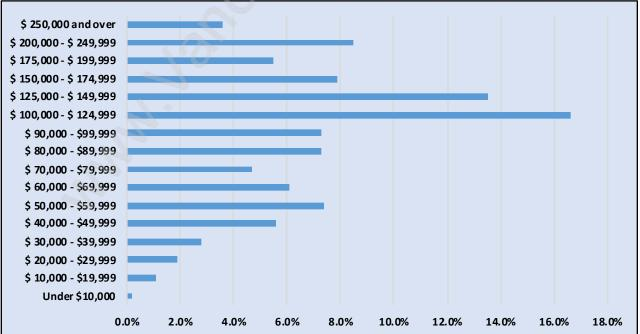


Population Age 15+ by Income Status in Burnaby Lake

Total Population Age 15 - 4,495

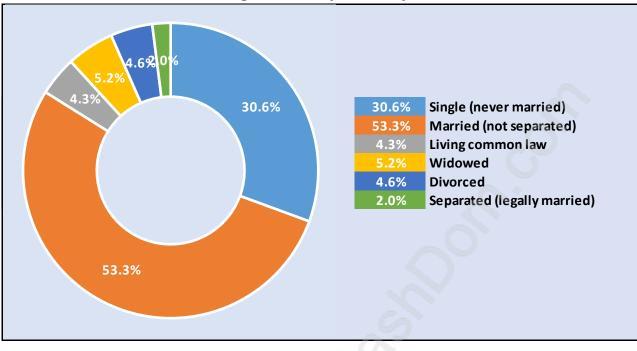
Households by Income in Burnaby Lake



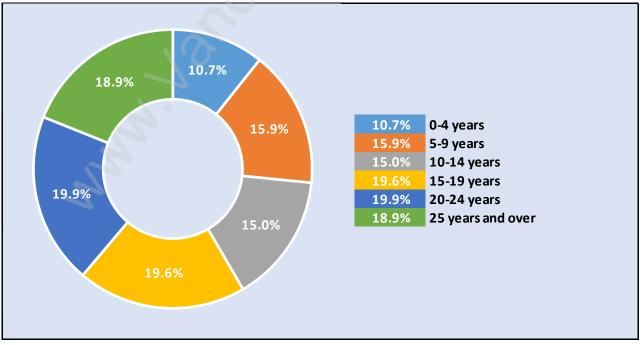


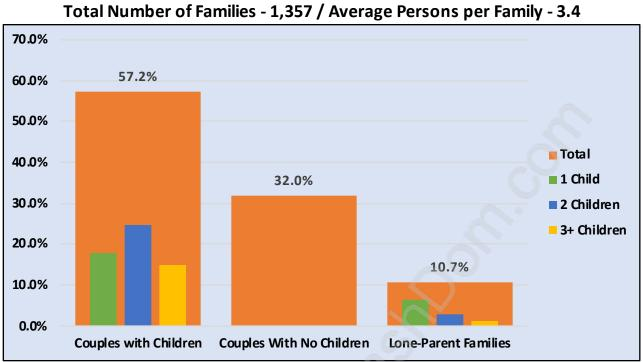
Families in Burnaby Lake

Average Persons per Family - 3.4



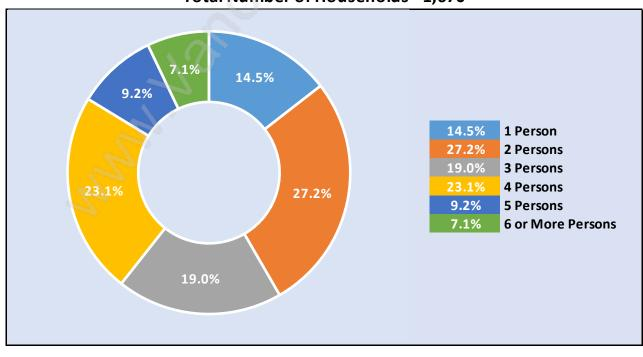
Children at Home in Burnaby Lake Total Number of Children at Home - 1,761



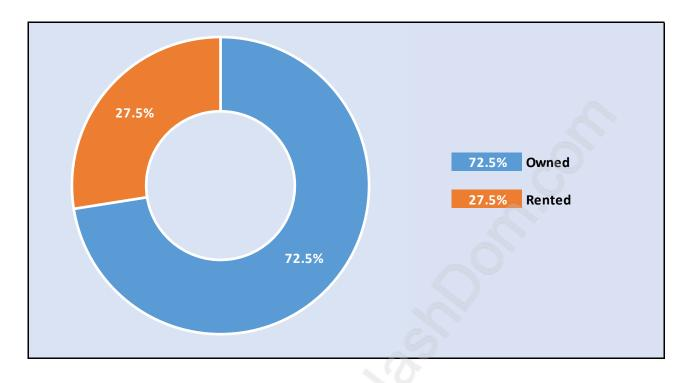


Family Structure in Burnaby Lake Total Number of Families - 1.357 / Average Persons per Family - 3.4

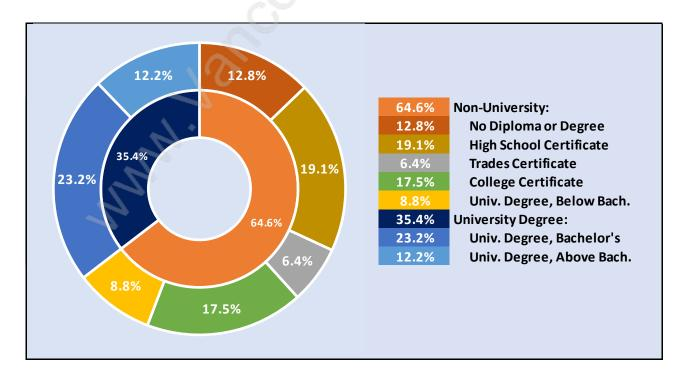
Households by Household Size in Burnaby Lake Total Number of Households - 1,670

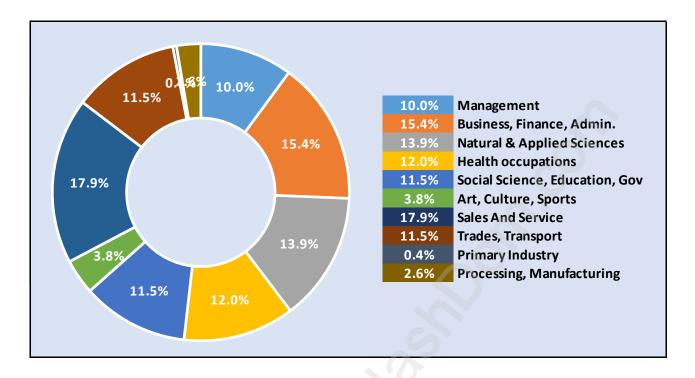


Dwellings in Burnaby Lake

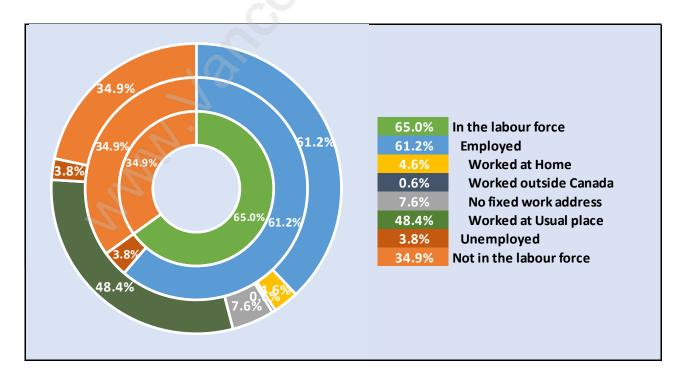


Population Age 15+ in Burnaby Lake

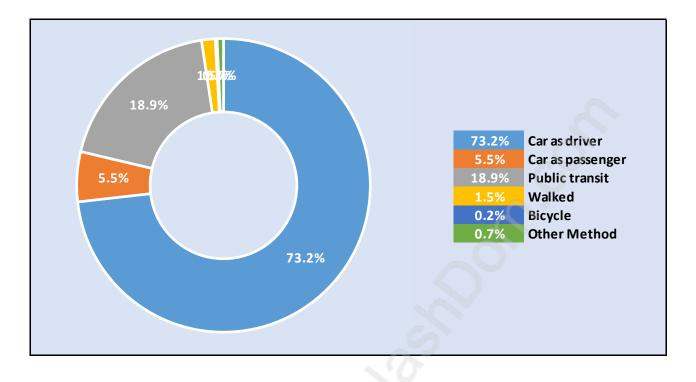




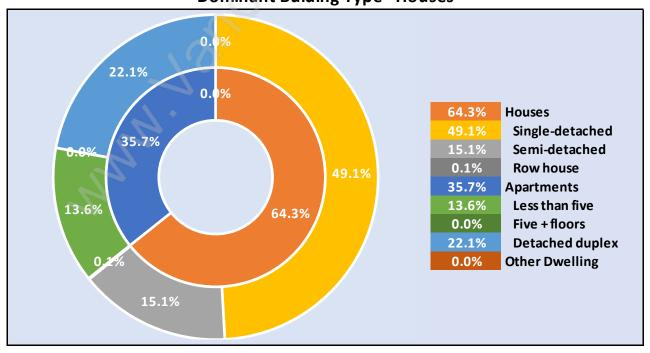
Labour Force Participation in Burnaby Lake

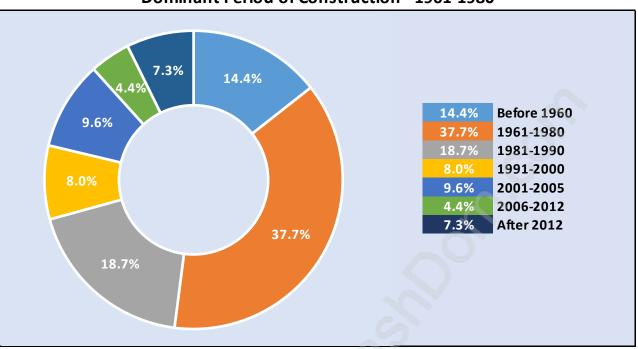


Travel To Work in (from) Burnaby Lake



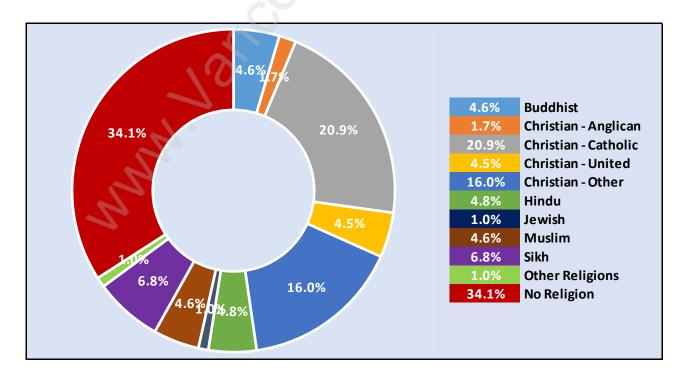
Occupied Dwellings by Structure Type in Burnaby Lake Dominant Bulding Type - Houses





Private Dwellings by Period of Construction in Burnaby Lake Dominant Period of Construction - 1961-1980

Population by Religion in Burnaby Lake



Population by Home Languages in Burnaby Lake

| | 0% | 10% | 20% | 30% | 40% | 50% | 60% | 70% |
|-------------------------------|-----------|------|-----|-----|-----|-----|-----|-------|
| English | 1 | | | | | | | 64.6% |
| Multiple Languages | | 6.4% | | | | | | |
| Mandarin | | 5.1% | | | | | | |
| Chinese n.o.s | 5 | 5.0% | | | | | | |
| Cantonese | 2 | 3.8% | | | | | | |
| Panjab | i 💼 : | 3.2% | | | | | | |
| Other Languages | 5 📕 1. | 8% | | | | | | |
| Tagalog | g 📘 1. | 6% | | | | | | |
| Korear | າ 📕 1. | 6% | | | | | | |
| Spanish | n 📕 1.2 | 2% | | | | | | |
| Vietnamese | | | | | | | | |
| Gujarat | | | | | | | | |
| Persiar | | | | | | | | |
| Italiar | | | | | | | | |
| Hind | | | | | | | | |
| Japanese | | | | | | | | |
| Russiar | | | | | | | | |
| Serbiar | | | | | | | | |
| Romaniar | | | | | | | | |
| Tami | | | | | | | | |
| French | | | | | | | | |
| Polish | | | | | | | | |
| Urdu | | | | | | | | |
| Bengal | | | | | | | | |
| German | | | | | | | | |
| Portuguese Arabio | | | | | | | | |
| Greek | | | | | | | | |
| Czech | | | | | | | | |
| Aboriginal Languages | | | | | | | | |
| Aboriginal Languages Somal | | | | | | | | |
| Turkish | | | | | | | | |
| Creoles | | | | | | | | |
| Croatiar | | | | | | | | |
| Hungariar | | | | | | | | |
| Dutch | | | | | | | | |
| Ukrainiar | | | | | | | | |
| | 010 | | | | | | | |