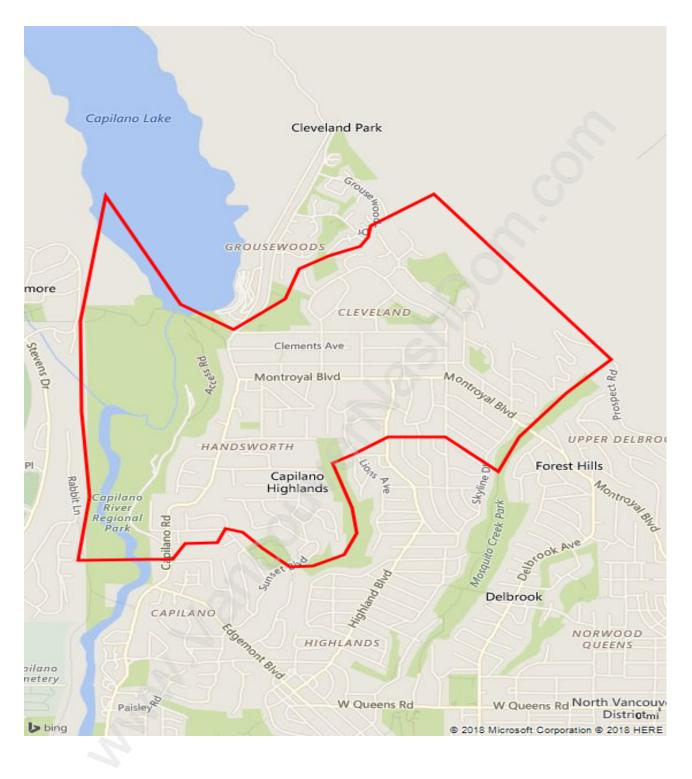
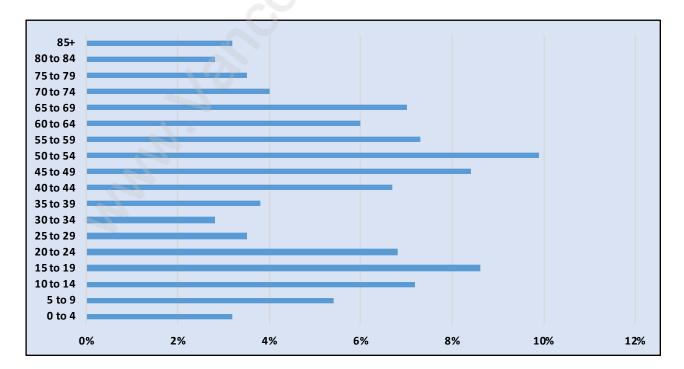
Canyon Heights

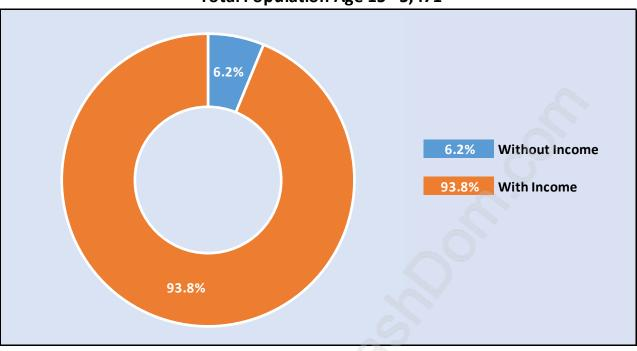




Population Trends in Canyon Heights

Population by Age in Canyon Heights



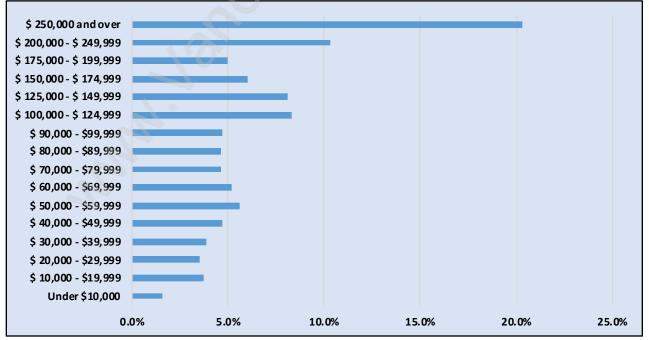


Population Age 15+ by Income Status in Canyon Heights

Total Population Age 15 - 5,471

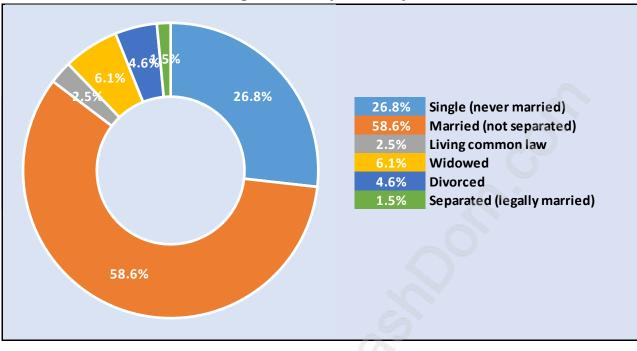
Households by Income in Canyon Heights



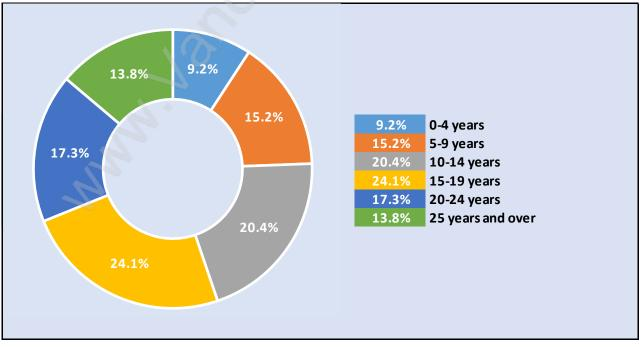


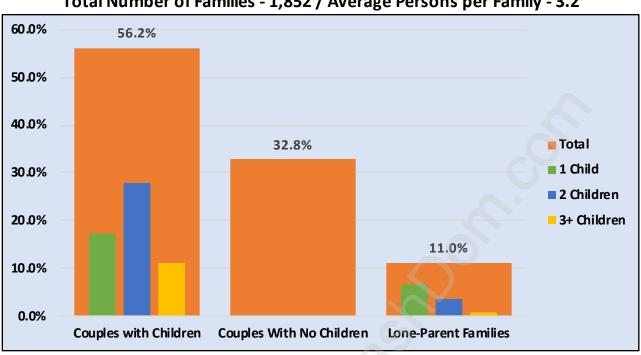
Families in Canyon Heights

Average Persons per Family - 3.2



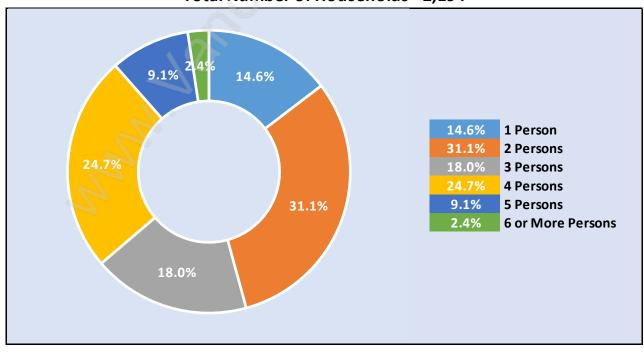
Children at Home in Canyon Heights Total Number of Children at Home - 2,277



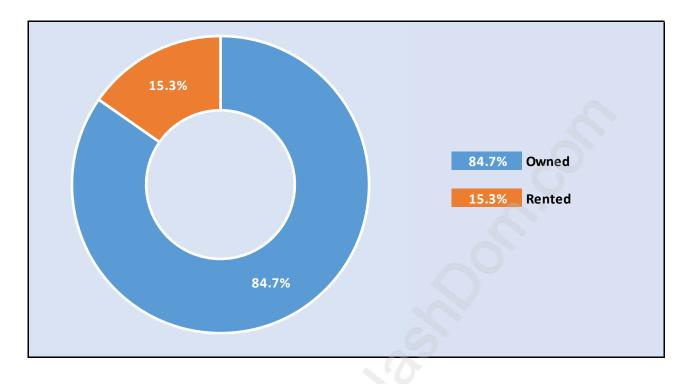


Family Structure in Canyon Heights Total Number of Families - 1,852 / Average Persons per Family - 3.2

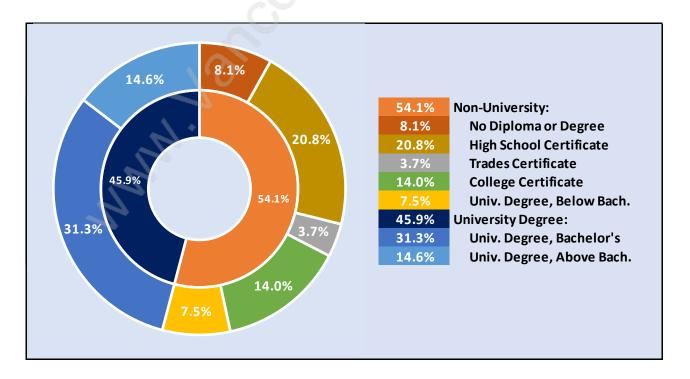
Households by Household Size in Canyon Heights Total Number of Households - 2,194

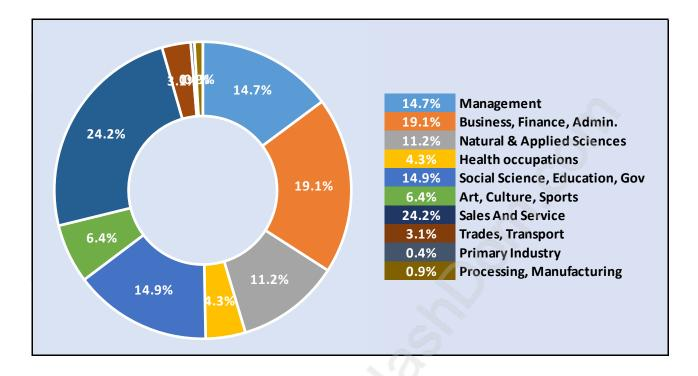


Dwellings in Canyon Heights

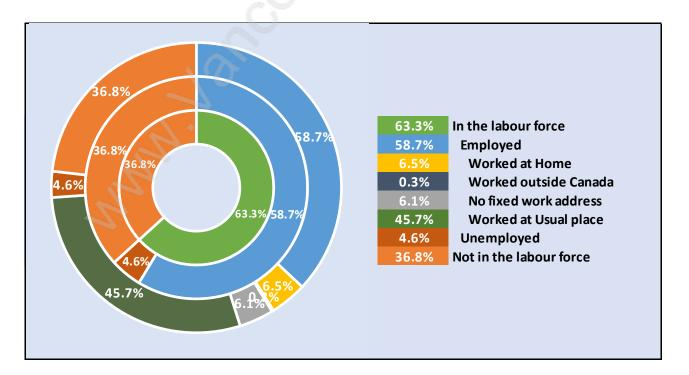


Population Age 15+ in Canyon Heights

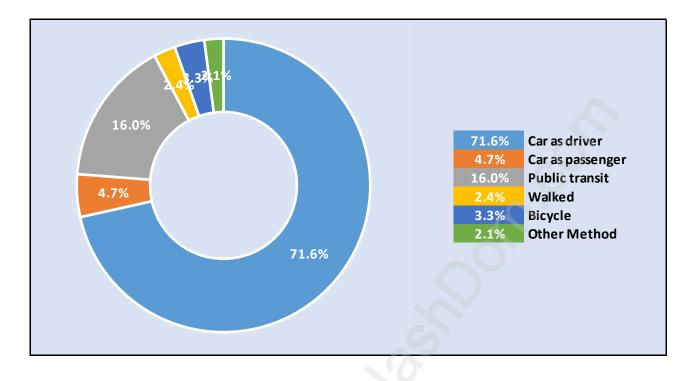




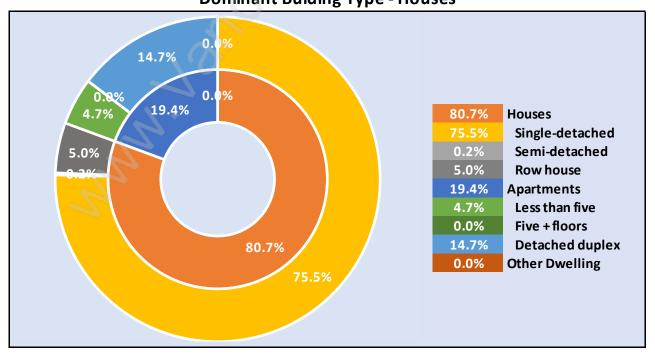
Labour Force Participation in Canyon Heights



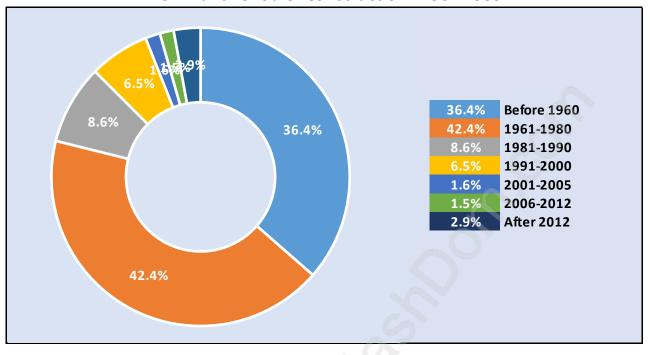
Travel To Work in (from) Canyon Heights



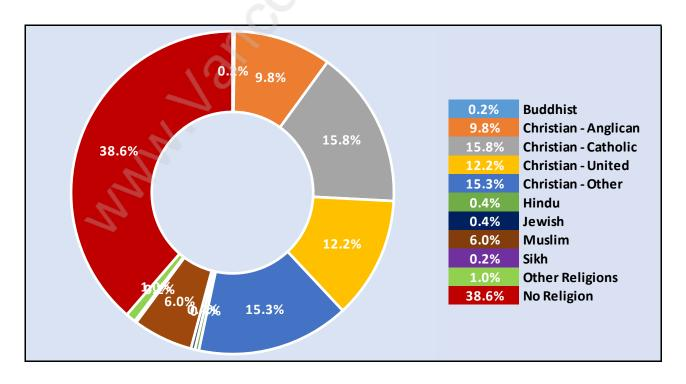
Occupied Dwellings by Structure Type in Canyon Heights Dominant Bulding Type - Houses



Private Dwellings by Period of Construction in Canyon Heights Dominant Period of Construction - 1961-1980



Population by Religion in Canyon Heights



Population by Home Languages in Canyon Heights

(0% 10%	20%	30%	40%	50%	60%	70%	80%	90%
English								8	1.3%
Persian	5.0%								
Multiple Languages	3.5%								
Korean	2.6%								
Chinese n.o.s	1.7%								
Cantonese	1.3%								
Mandarin	1.1%								
Other Languages	0.9%								
Spanish	0.5%								
French	0.5%								
Japanese	0.4%								
German	0.2%								
Russian	0.2%								
Tagalog	0.1%								
Hindi	0.1%								
Urdu	0.1%								
Gujarati	0.1%								
Polish	0.1%								
Czech	0.1%								
Turkish	0.1%								
Serbian	0.1%								
Hungarian	0.1%								
Panjabi	0.0%								
Vietnamese	0.0%								
Tamil	0.0%								
Bengali	0.0%								
Portuguese	0.0%								
Arabic	0.0%								
Greek	0.0%								
Italian	0.0%								
Aboriginal Languages	0.0%								
Somali	0.0%								
Creoles	0.0%								
Croatian	0.0%								
Romanian	0.0%								
Dutch	0.0%								
Ukrainian	0.0%								