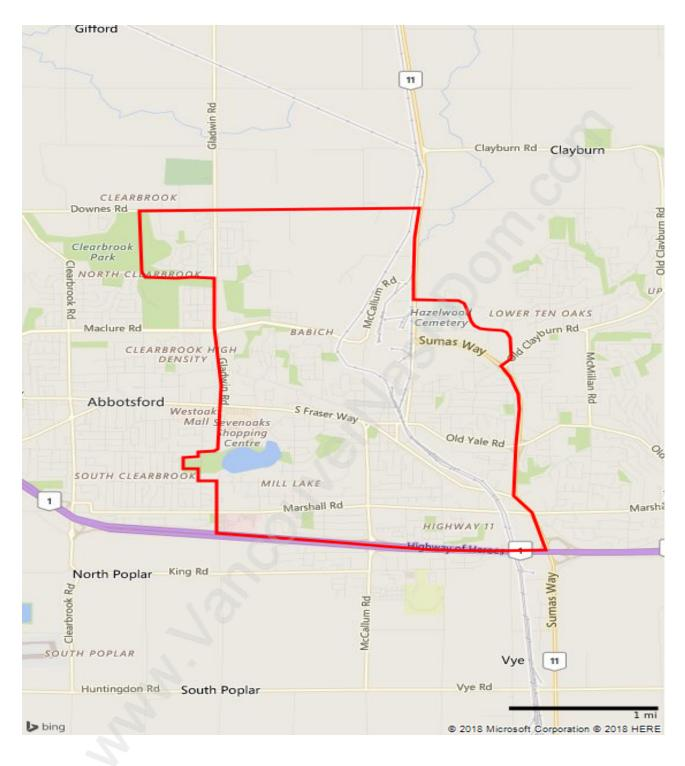
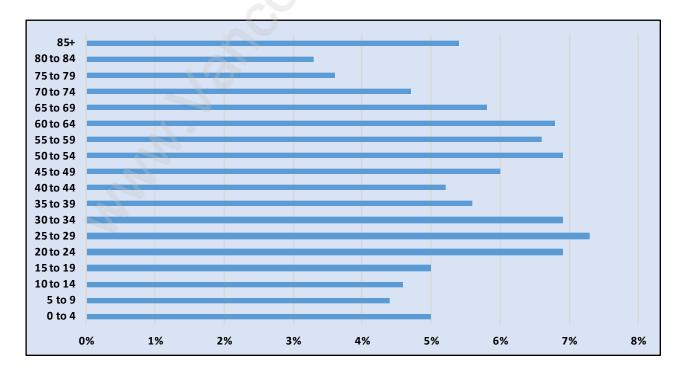
Central Abbotsford



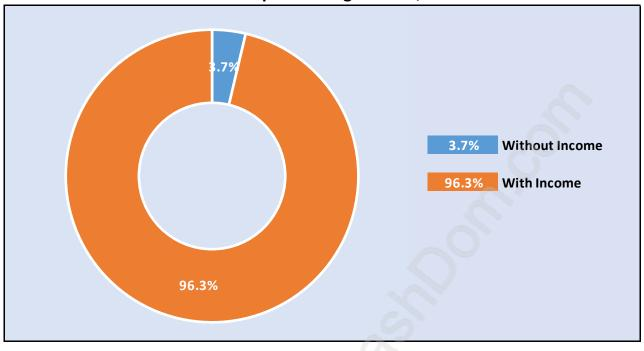


Population Trends in Central Abbotsford

Population by Age in Central Abbotsford

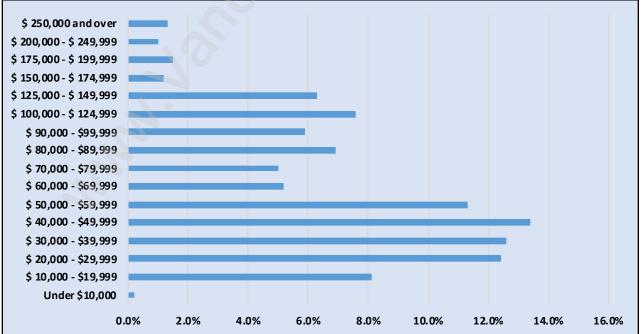


Population Age 15+ by Income Status in Central Abbotsford Total Population Age 15 - 26,910



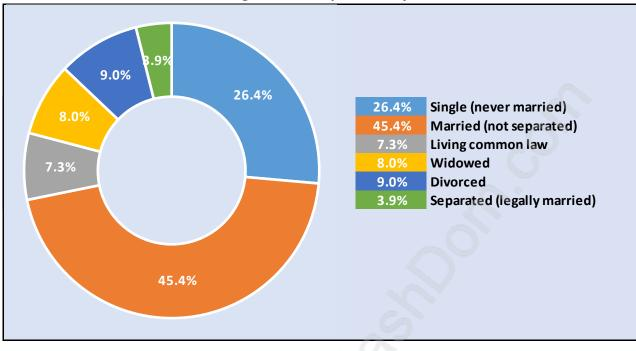
Households by Income in Central Abbotsford

Total Number of Households - 14,007 / Average Household Income - \$69,537

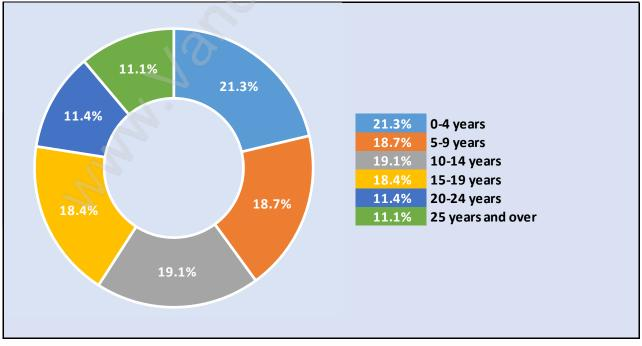


Families in Central Abbotsford

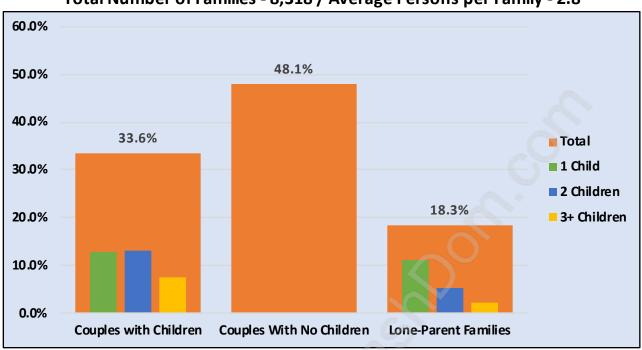
Average Persons per Family - 2.8



Children at Home in Central Abbotsford

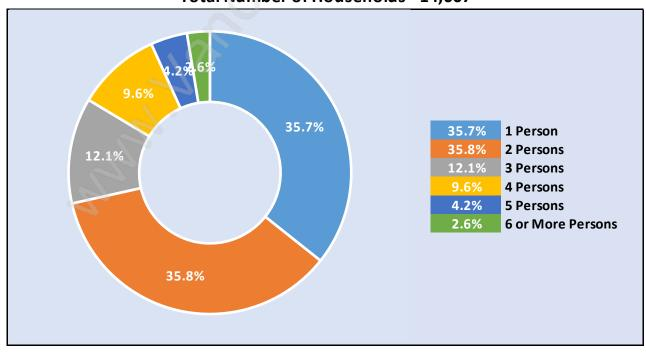


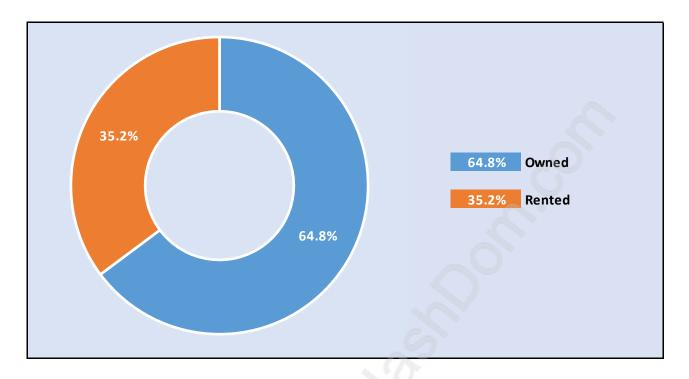
Total Number of Children at Home - 7,679



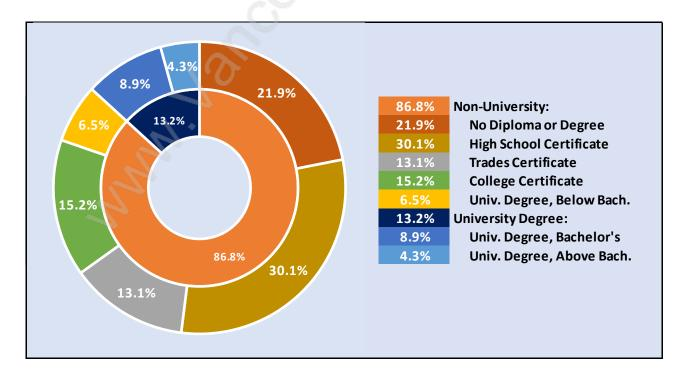
Family Structure in Central Abbotsford Total Number of Families - 8,318 / Average Persons per Family - 2.8

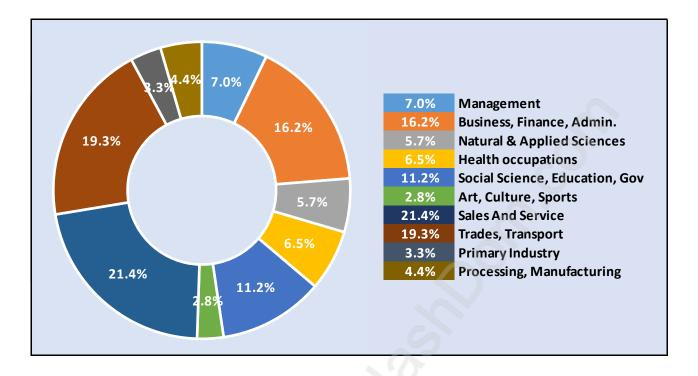
Households by Household Size in Central Abbotsford Total Number of Households - 14,007



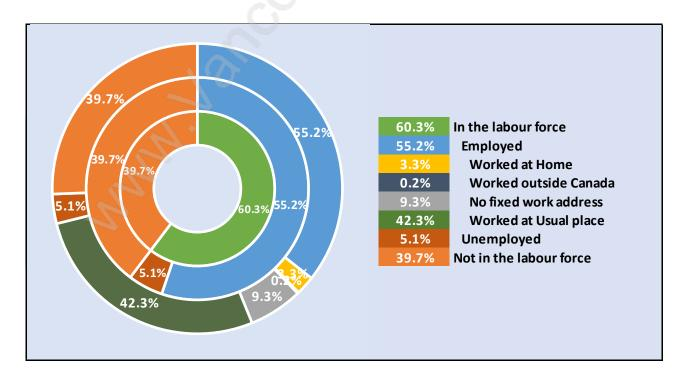


Population Age 15+ in Central Abbotsford

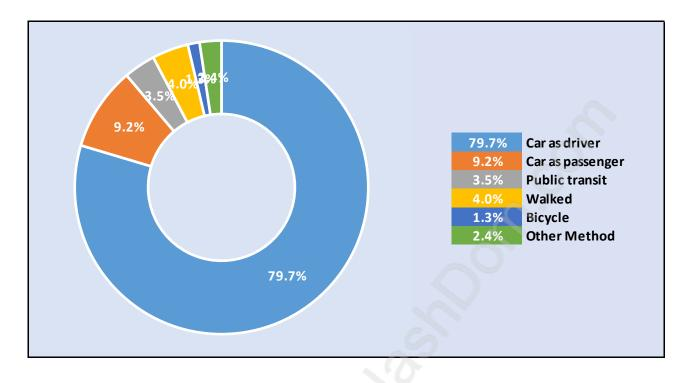




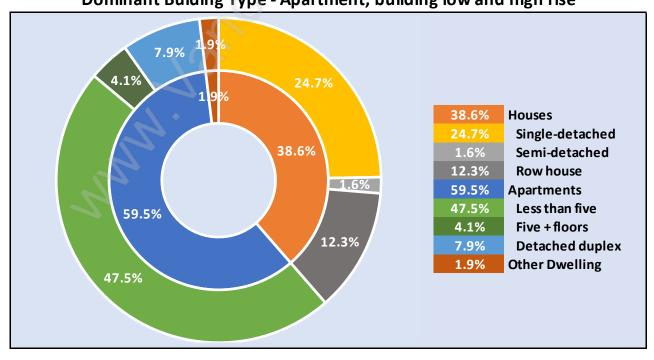
Labour Force Participation in Central Abbotsford



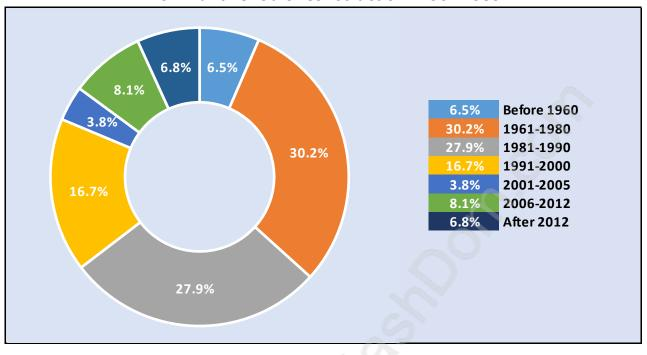
Travel To Work in (from) Central Abbotsford



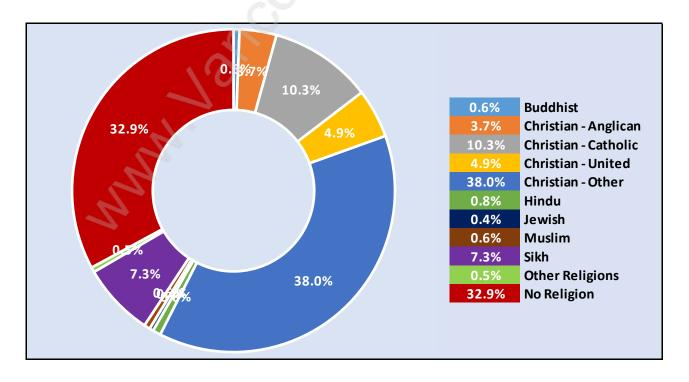
Occupied Dwellings by Structure Type in Central Abbotsford Dominant Bulding Type - Apartment, building low and high rise



Private Dwellings by Period of Construction in Central Abbotsford Dominant Period of Construction - 1961-1980



Population by Religion in Central Abbotsford



Population by Home Languages in Central Abbotsford

0)% 10%	20%	30%	40%	50%	60%	70%	80%	90%	100%
English									87.1	.%
Panjabi	4.3%									
Multiple Languages	2.5%									
Korean	1.4%									
German	0.7%									
Other Languages	0.6%									
Spanish	0.5%									
Mandarin	0.4%									
Chinese n.o.s	0.3%									
Viet na mes e	0.3%									
Tagalog	0.2%									
Hindi	0.2%									
Arabic	0.2%									
French	0.2%									
Russian	0.2%									
Cantonese	0.1%									
Urdu	0.1%									
Japanese	0.1%									
Persian	0.1%									
Polish	0.1%									
Hungarian	0.1%									
Romanian	0.1%									
Dutch	0.1%									
Tamil	0.0%									
Bengali	0.0%									
Gujarati	0.0%									
Portuguese	0.0%									
Greek	0.0%									
Italian	0.0%									
Aboriginal Languages	0.0%									
Somali	0.0%									
Czech	0.0%									
Turkish	0.0%									
Serbian	0.0%									
Creoles	0.0%									
Croatian	0.0%									
Ukrainian	0.0%									