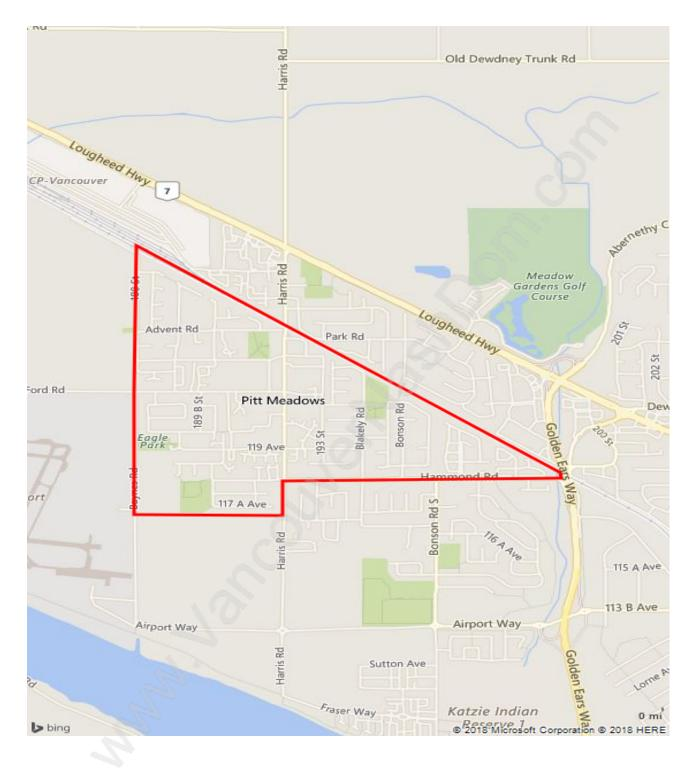
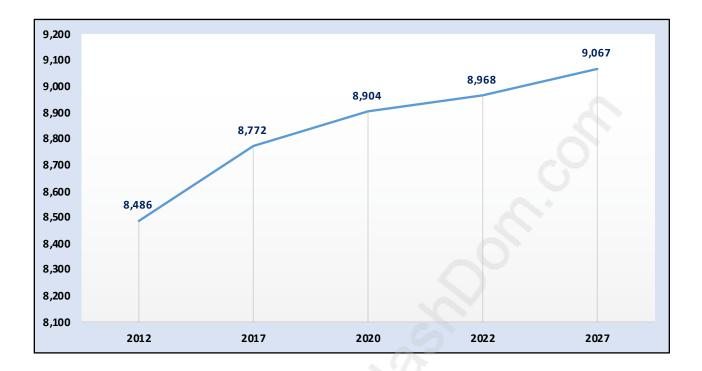
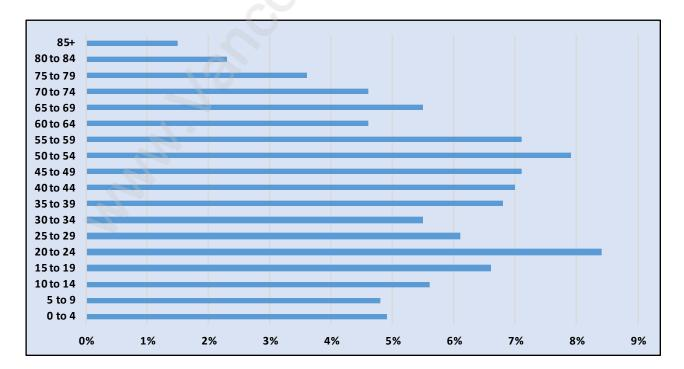
Central Meadows

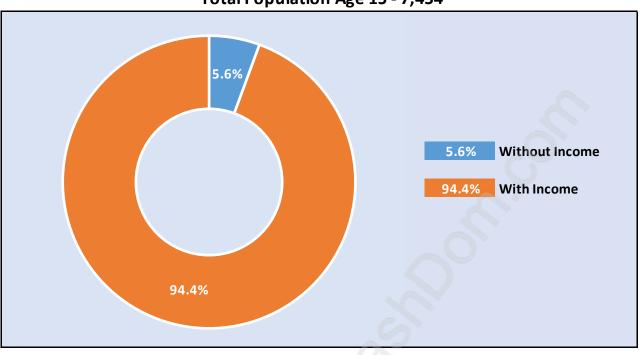




Population Trends in Central Meadows

Population by Age in Central Meadows

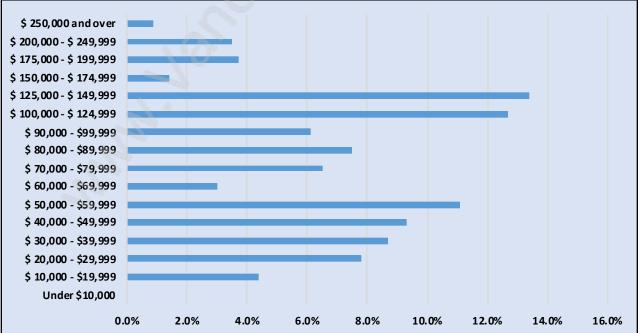




Population Age 15+ by Income Status in Central Meadows Total Population Age 15 - 7,454

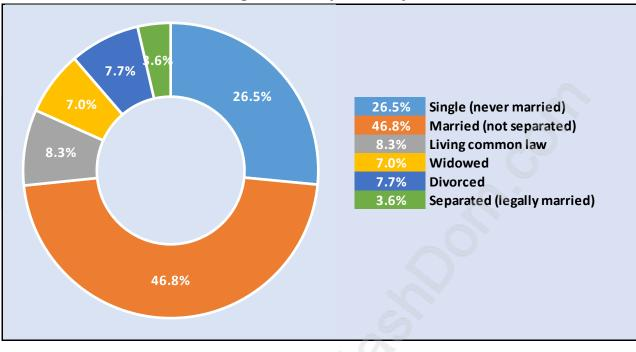
Households by Income in Central Meadows

Total Number of Households - 3,530 / Average Household Income - \$88,545

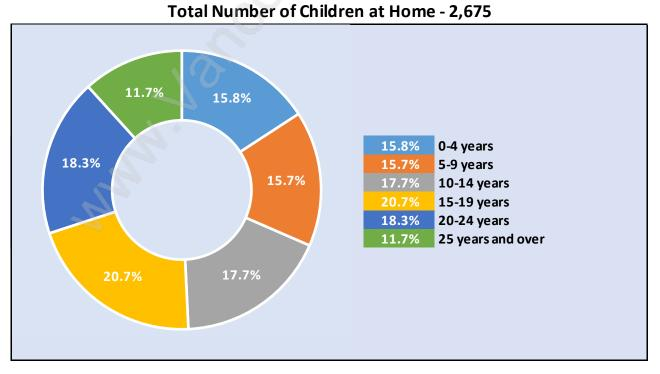


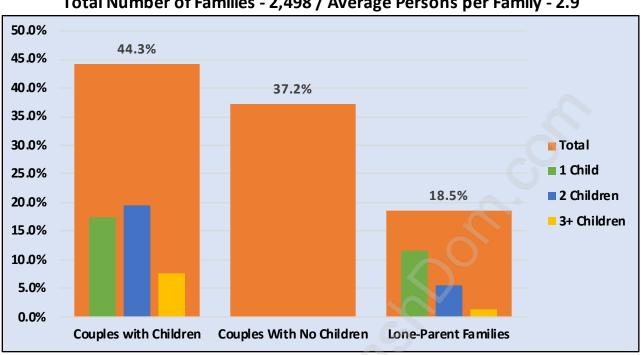
Families in Central Meadows

Average Persons per Family - 2.9



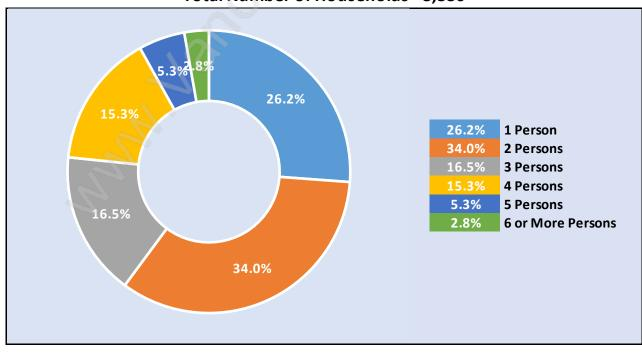
Children at Home in Central Meadows

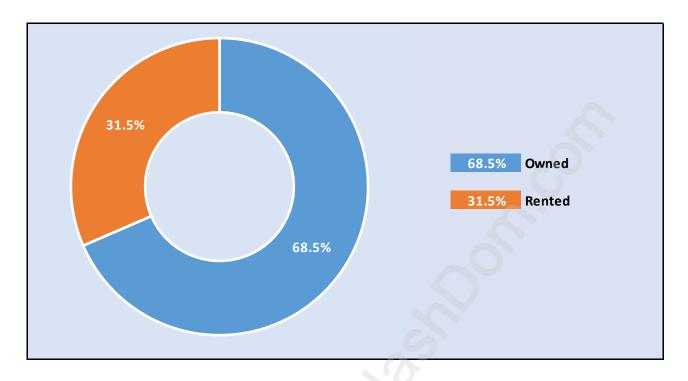




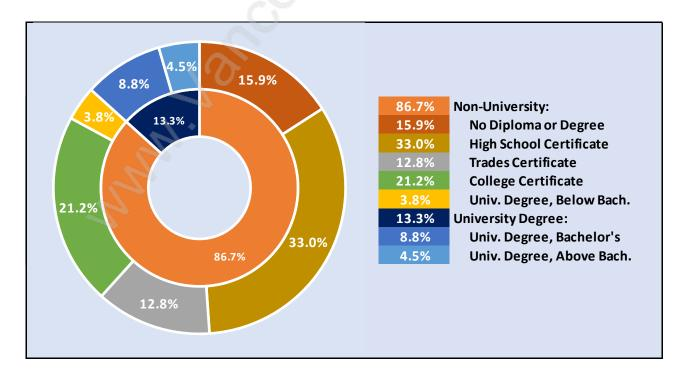
Family Structure in Central Meadows Total Number of Families - 2,498 / Average Persons per Family - 2.9

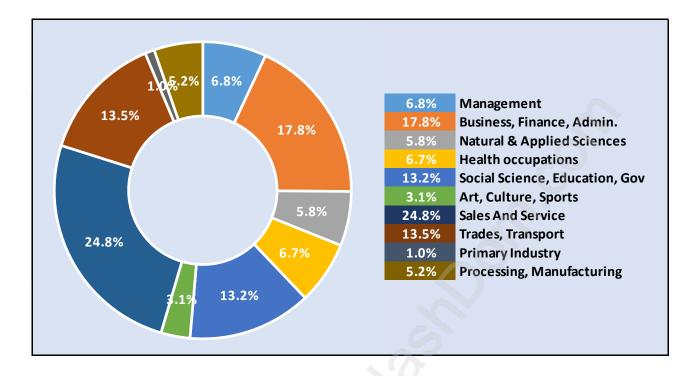
Households by Household Size in Central Meadows Total Number of Households - 3,530



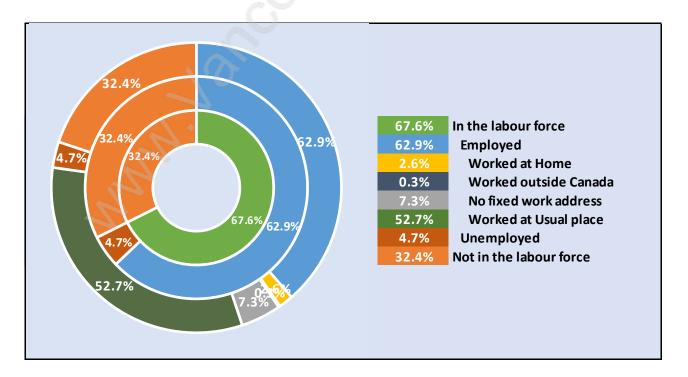


Population Age 15+ in Central Meadows

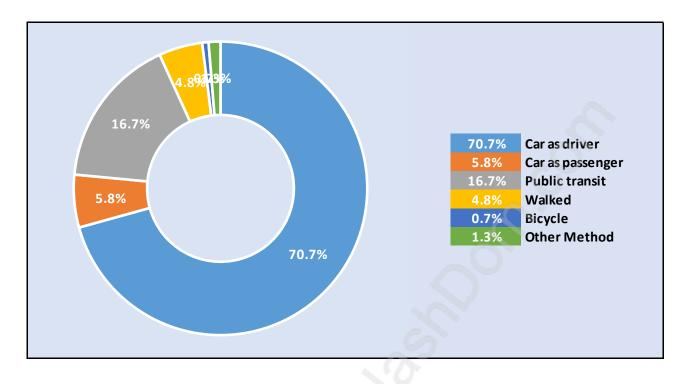




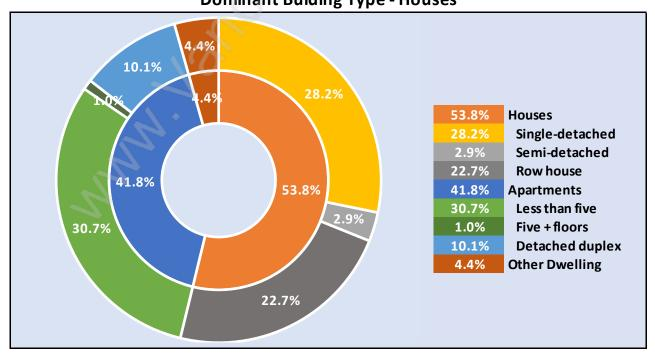
Labour Force Participation in Central Meadows



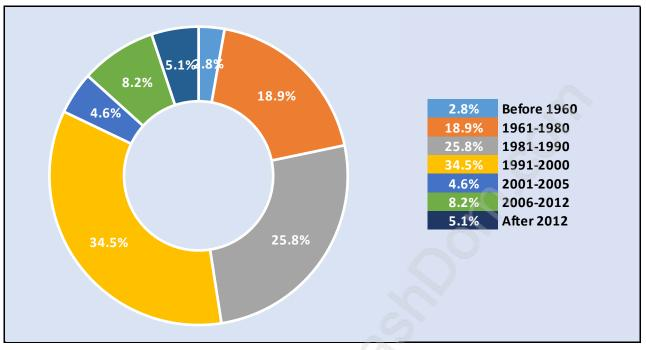
Travel To Work in (from) Central Meadows



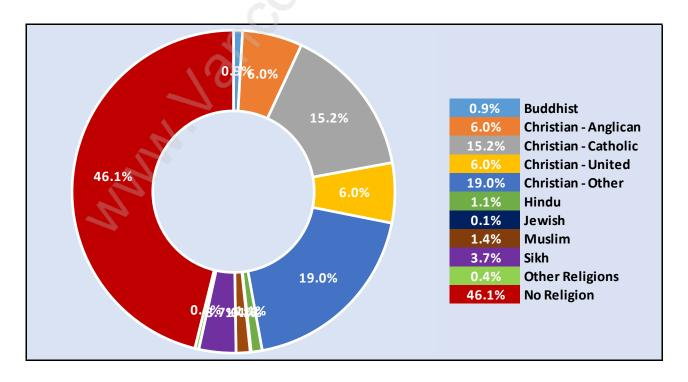
Occupied Dwellings by Structure Type in Central Meadows Dominant Bulding Type - Houses



Private Dwellings by Period of Construction in Central Meadows Dominant Period of Construction - 1991-2000



Population by Religion in Central Meadows



Population by Home Languages in Central Meadows

C	0% 10%	20%	30%	40%	50%	60%	70%	80%	90%	100
English									88	.9%
Multiple Languages	3.2%									
Panjabi	1.6%									
Taga log	0.7%									
Other Languages	0.7%									
Russian	0.6%									
Spanish	0.5%									
Korean	0.5%									
Persian	0.5%									
Mandarin	0.4%									
Romanian	0.4%									
Cantonese	0.2%									
Chinese n.o.s	0.2%									
German	0.2%									
French	0.2%									
Greek	0.2%									
Polish	0.2%									
Hindi	0.1%									
Ja panes e	0.1%									
Portuguese	0.1%									
Arabic	0.1%									
Italian	0.1%									
Czech	0.1%									
Croatian	0.1%									
Hungarian	0.1%									
Dutch	0.1%									
Ukrainian	0.1%									
Vietnamese	0.0%									
Tamil	0.0%									
Urdu	0.0%									
Bengali	0.0%									
Gujarati	0.0%									
Aboriginal Languages	0.0%									
Somali	0.0%									
Turkish	0.0%									
Serbian	0.0%									
Creoles	0.0%									