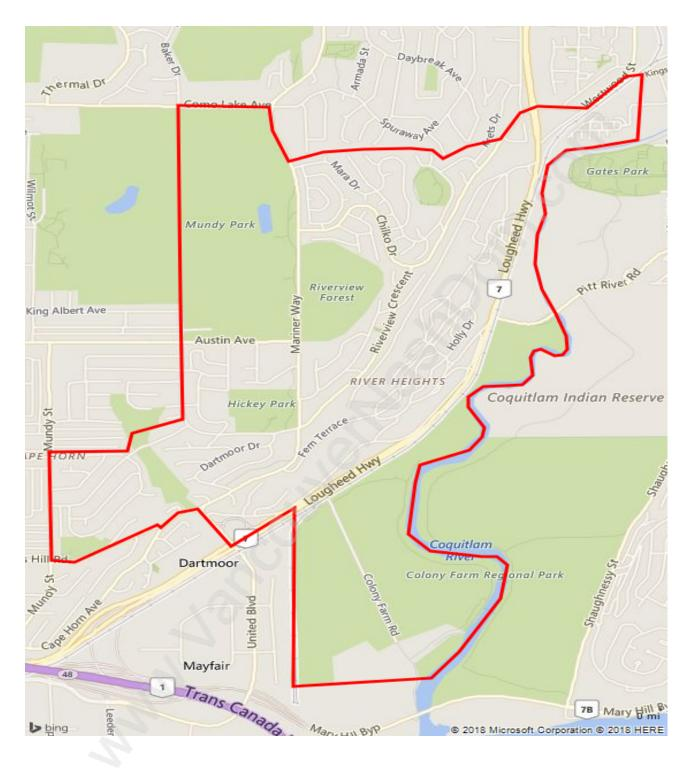
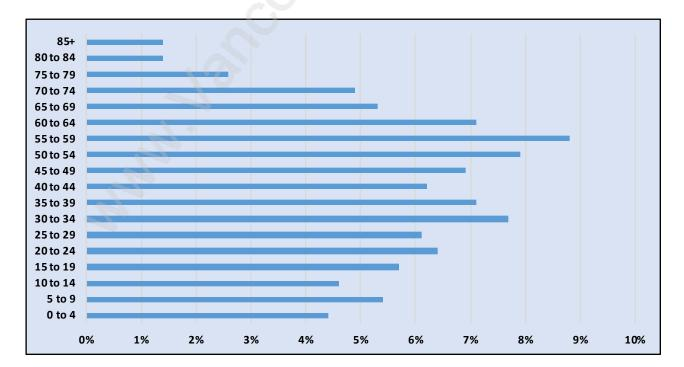
Coquitlam East

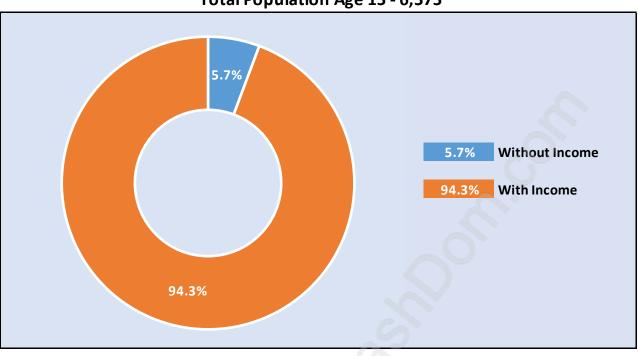




Population Trends in Coquitlam East

Population by Age in Coquitlam East



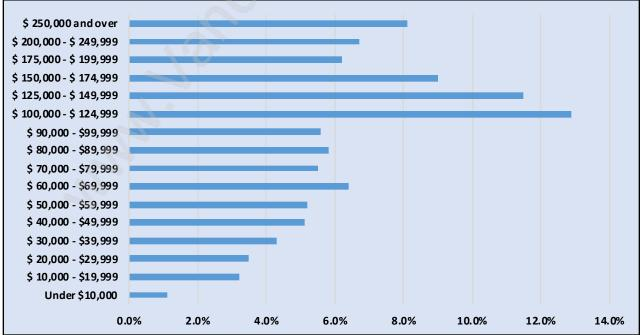


Population Age 15+ by Income Status in Coquitlam East

Total Population Age 15 - 6,575

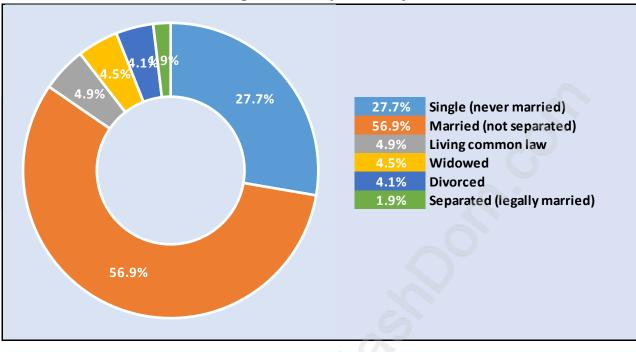
Households by Income in Coquitlam East



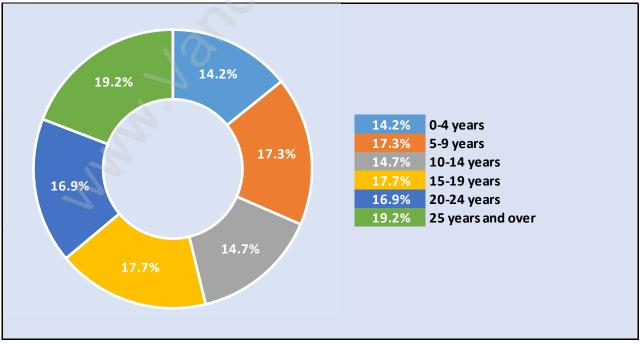


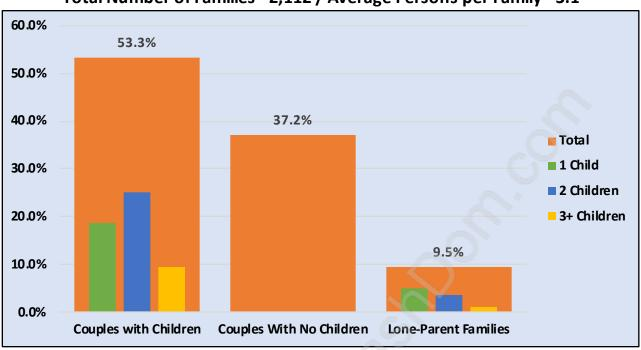
Families in Coquitlam East

Average Persons per Family - 3.1



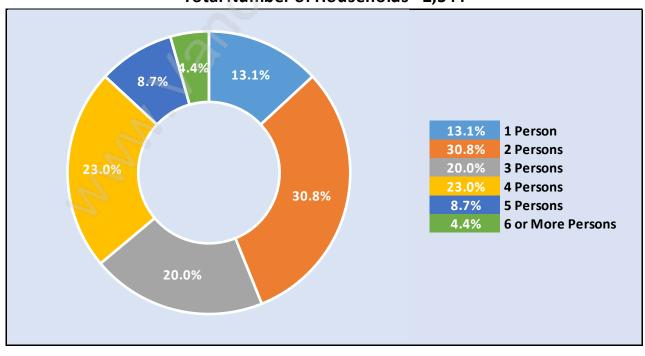
Children at Home in Coquitlam East Total Number of Children at Home - 2,443



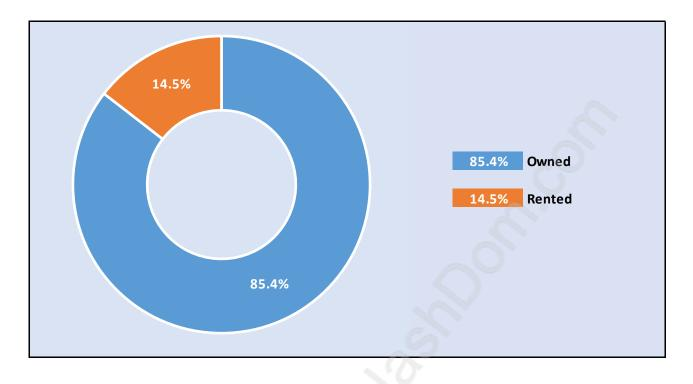


Family Structure in Coquitlam East Total Number of Families - 2,112 / Average Persons per Family - 3.1

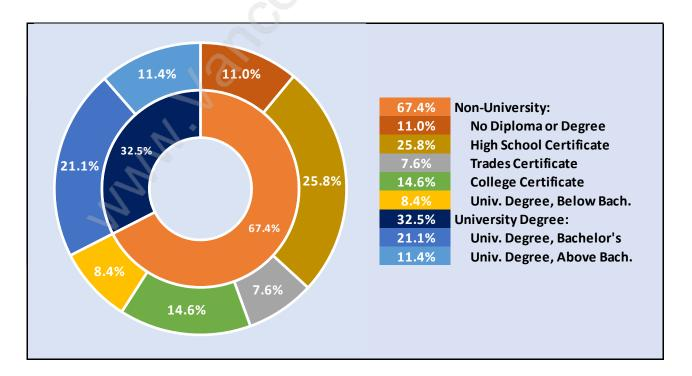
Households by Household Size in Coquitlam East Total Number of Households - 2,544

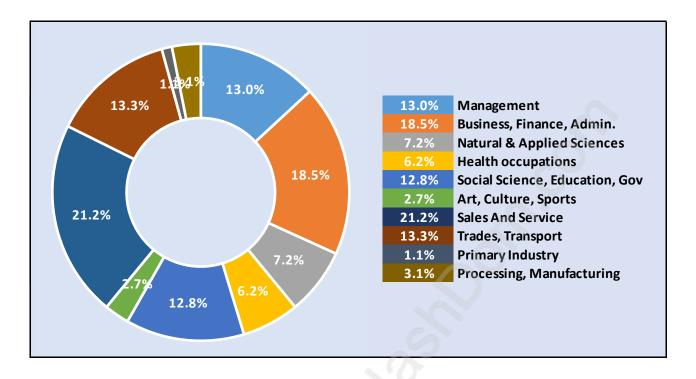


Dwellings in Coquitlam East

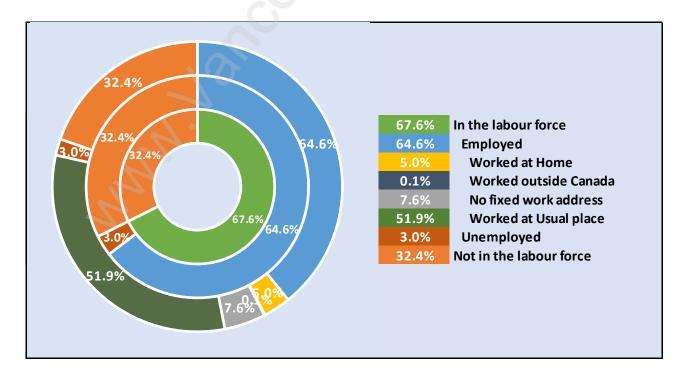


Population Age 15+ in Coquitlam East

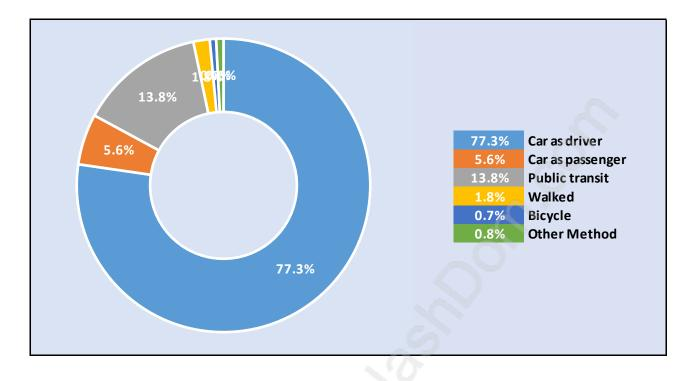




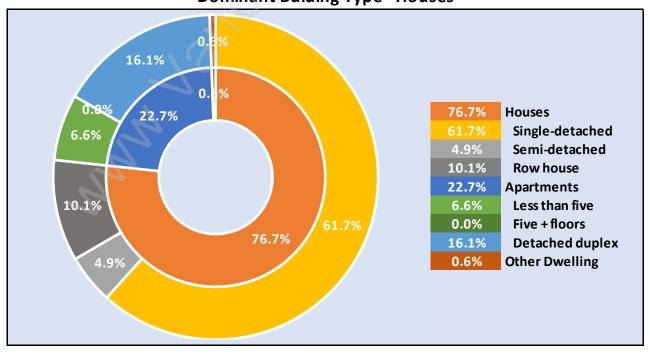
Labour Force Participation in Coquitlam East



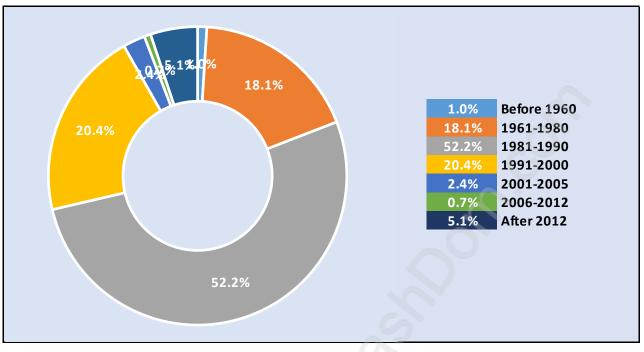
Travel To Work in (from) Coquitlam East



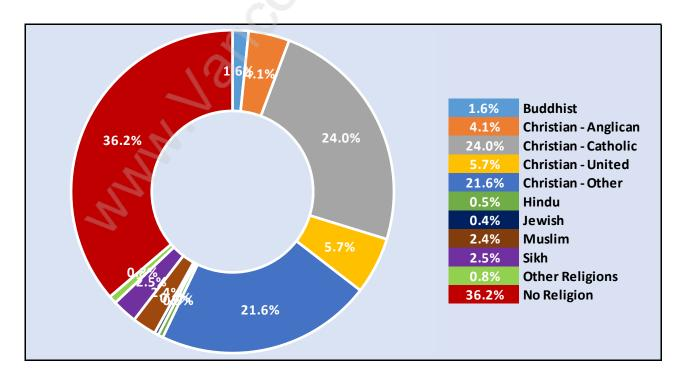
Occupied Dwellings by Structure Type in Coquitlam East Dominant Bulding Type - Houses



Private Dwellings by Period of Construction in Coquitlam East Dominant Period of Construction - 1981-1990



Population by Religion in Coquitlam East



Population by Home Languages in Coquitlam East

	0% :	L 0%	20%	30%	40%	50%	60%	70%	80%
English									73.0%
Multiple Languages	5	.4%							
Korean	5.	<mark>2</mark> %							
Mandarin	3.5	%							
Cantonese	2.89	6							
Chinese n.o.s	2.3%	6							
Other Languages	0.9%								
Persian	0.9%								
Spanish	0.8%								
Panjabi	0.6%								
Tagalog	0.4%								
Polish	0.4%								
Vietnamese	0.3%								
Japanese	0.3%								
Arabic	0.3%								
French	0.3%								
Italian	0.3%								
Romanian	0.3%								
Hindi	0.2%								
Gujarati	0.2%								
Portuguese	0.2%								
Russian	0.2%								
Croatian	0.2%								
Hungarian	0.2%								
Urdu	0.1%								
German	0.1%								
Greek	0.1%								
Czech	0.1%								
Serbian	0.1%								
Dutch	0.1%								
Ukrainian	0.1%								
Tamil	0.0%								
Bengali	0.0%								
Aboriginal Languages	0.0%								
Somali	0.0%								
Turkish	0.0%								
Creoles	0.0%								