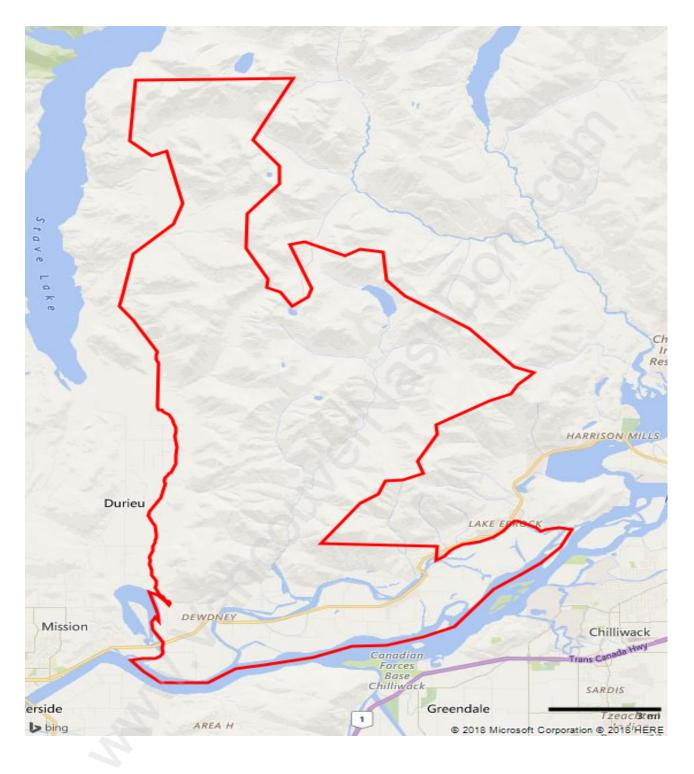
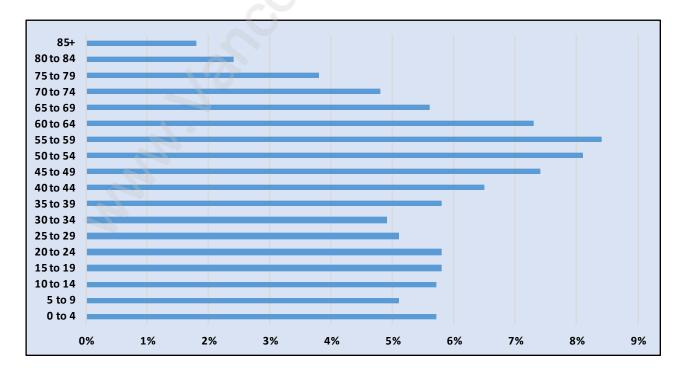
Dewdney Deroche



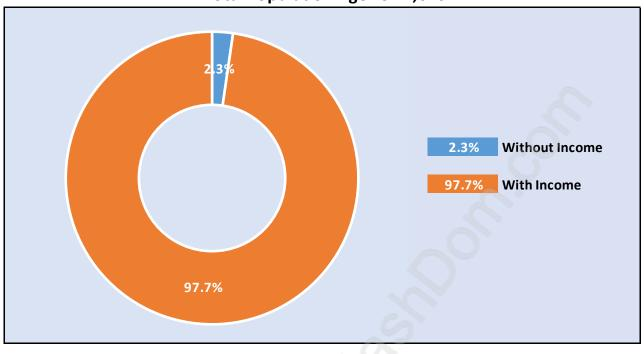


Population Trends in Dewdney Deroche

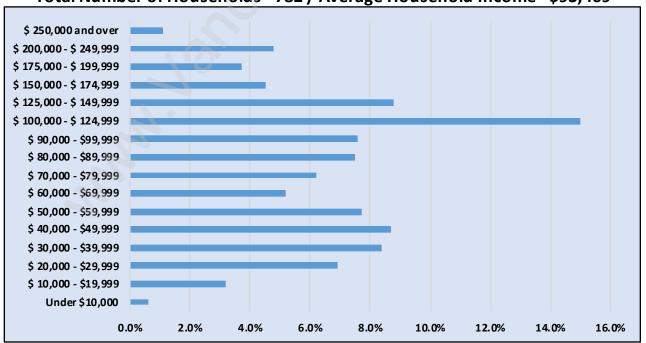
Population by Age in Dewdney Deroche



Population Age 15+ by Income Status in Dewdney Deroche Total Population Age 15 - 1,670

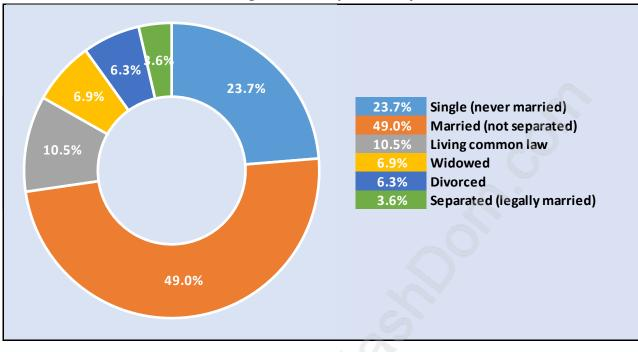


Households by Income in Dewdney Deroche Total Number of Households - 782 / Average Household Income - \$93,469

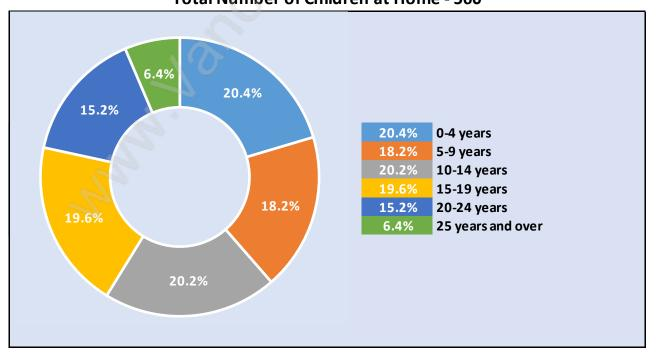


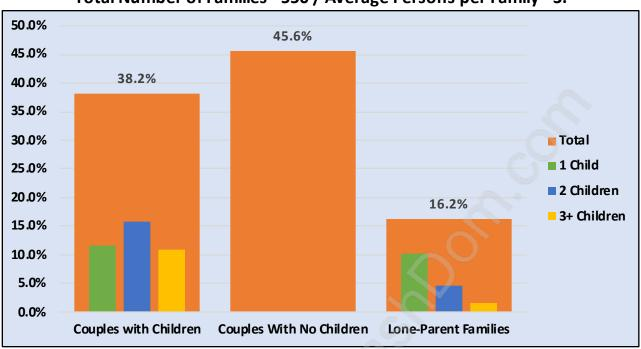
Families in Dewdney Deroche

Average Persons per Family - 3



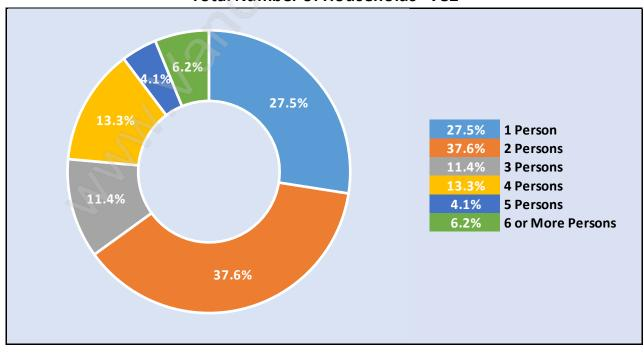
Children at Home in Dewdney Deroche Total Number of Children at Home - 560



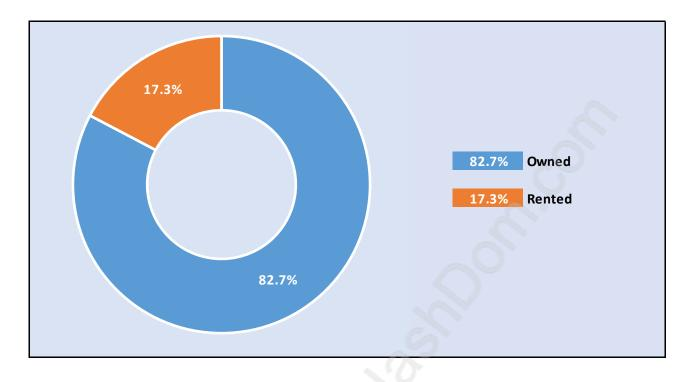


Family Structure in Dewdney Deroche Total Number of Families - 550 / Average Persons per Family - 3.

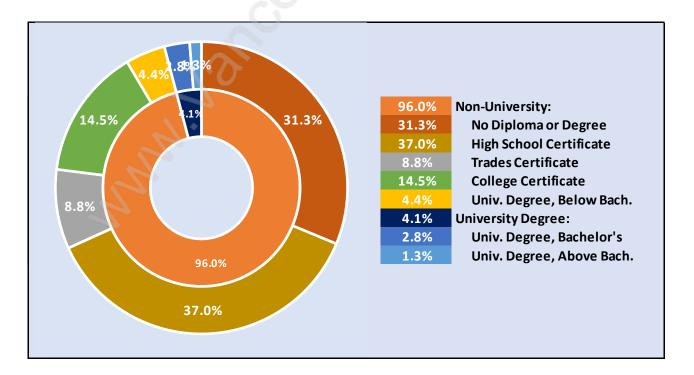
Households by Household Size in Dewdney Deroche Total Number of Households - 782

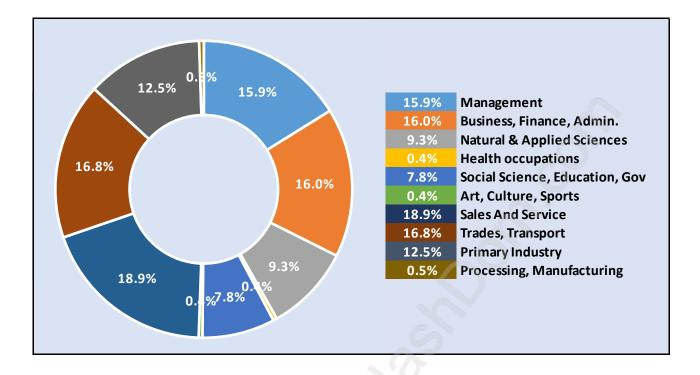


Dwellings in Dewdney Deroche

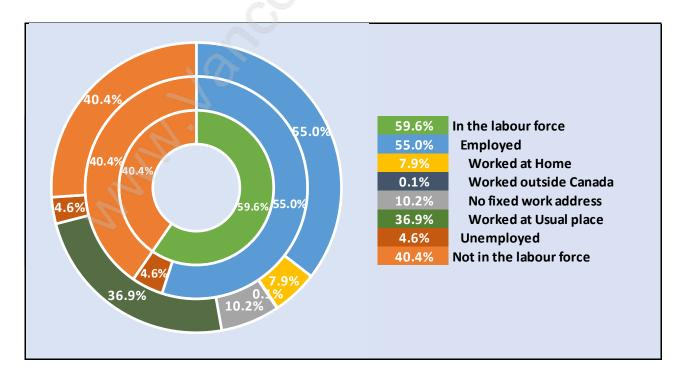


Population Age 15+ in Dewdney Deroche

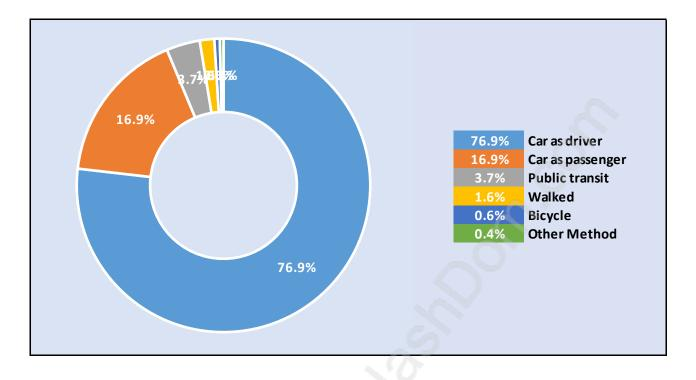




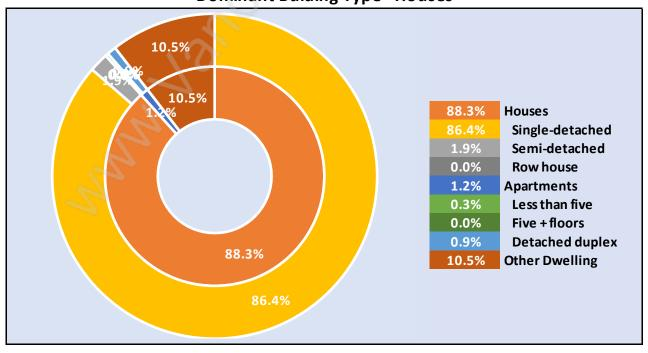
Labour Force Participation in Dewdney Deroche

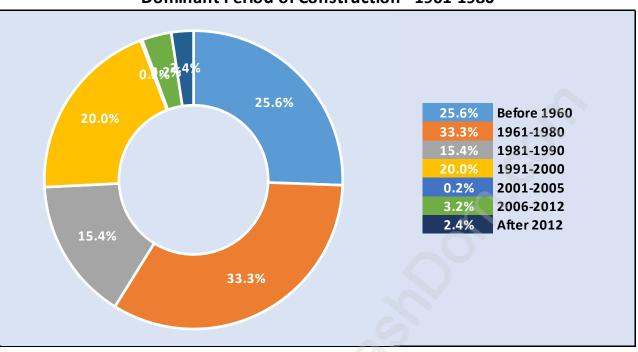


Travel To Work in (from) Dewdney Deroche



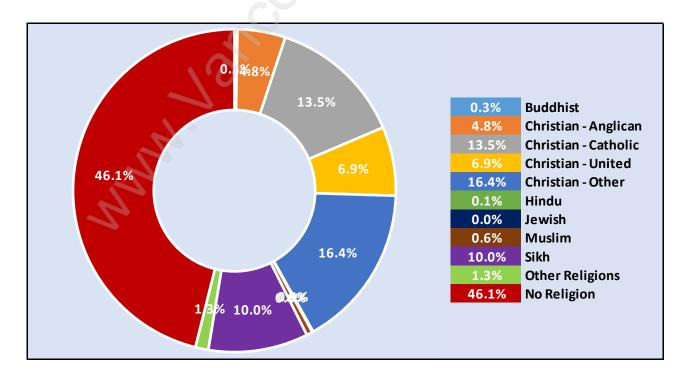
Occupied Dwellings by Structure Type in Dewdney Deroche Dominant Bulding Type - Houses





Private Dwellings by Period of Construction in Dewdney Deroche Dominant Period of Construction - 1961-1980

Population by Religion in Dewdney Deroche



Population by Home Languages in Dewdney Deroche

	0% 10%	20%	30%	40%	50%	60%	70%	80%	90%	100%
English									89	.0%
Panjabi	7.0)%								
Multiple Languages	2.3%									
Spanish	0.4%									
Greek	0.2%									
Hungarian	0.2%									
Dutch	0.2%									
Chinese n.o.s	0.1%									
Other Languages	0.1%									
Vietnamese	0.1%									
German	0.1%									
French	0.1%									
Cantonese	0.0%									
Tagalog	0.0%									
Mandarin	0.0%									
Hindi	0.0%									
Tamil	0.0%									
Urdu	0.0%									
Bengali	0.0%									
Gujarati	0.0%									
Japanese	0.0%									
Korean	0.0%									
Persian	0.0%									
Portuguese	0.0%									
Arabic	0.0%									
Russian	0.0%									
Polish	0.0%									
Italian	0.0%									
Aboriginal Languages	0.0%									
Somali	0.0%									
Czech	0.0%									
Turkish	0.0%									
Serbian	0.0%									
Creoles	0.0%									
Croatian	0.0%									
Romanian	0.0%									
Ukrainian	0.0%									