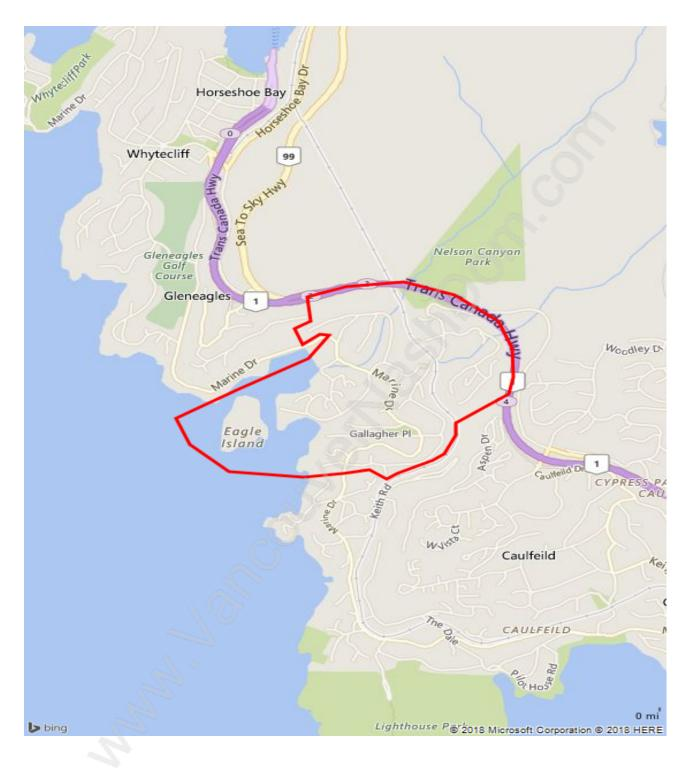
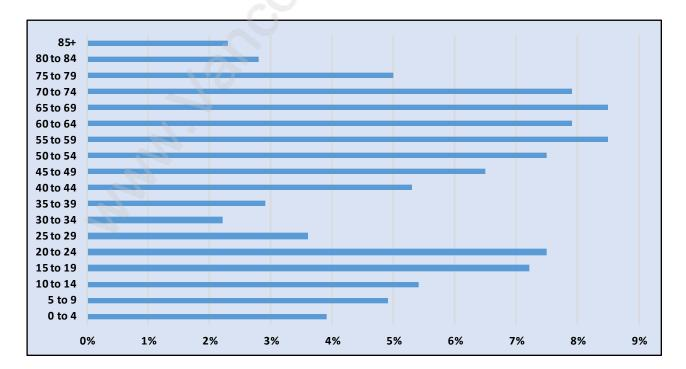
## Eagle Harbour

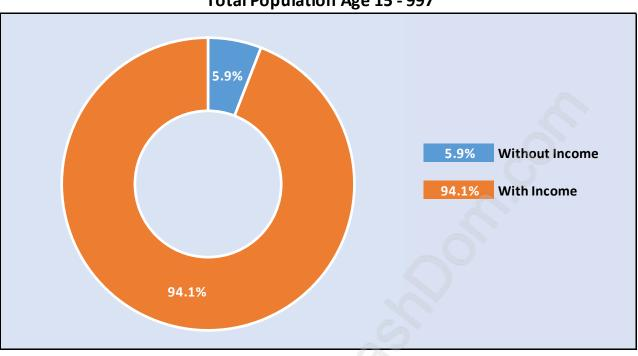




## **Population Trends in Eagle Harbour**

Population by Age in Eagle Harbour

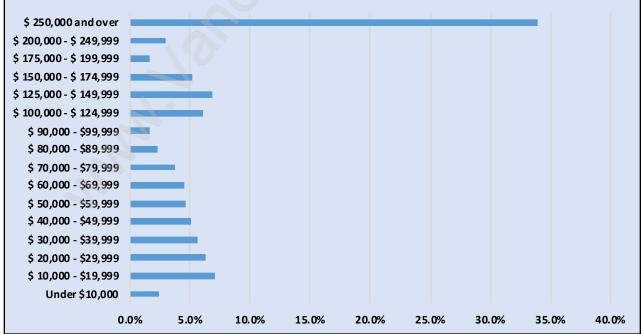




### Population Age 15+ by Income Status in Eagle Harbour Total Population Age 15 - 997

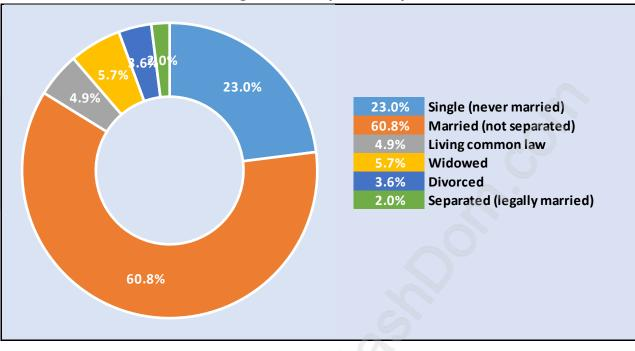
## Households by Income in Eagle Harbour



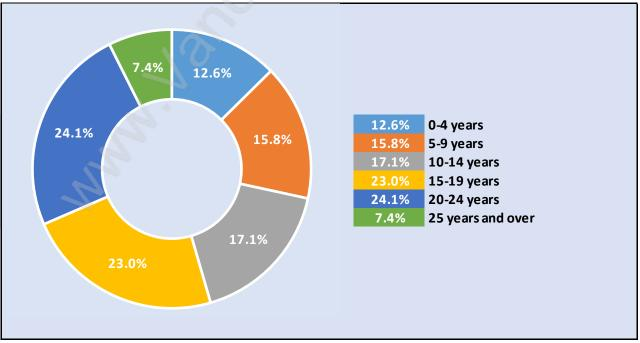


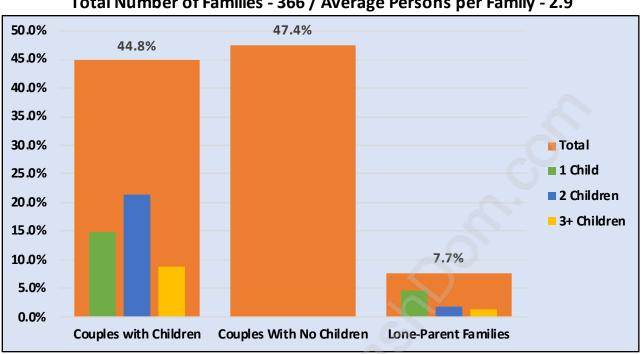
#### **Families in Eagle Harbour**

**Average Persons per Family - 2.9** 



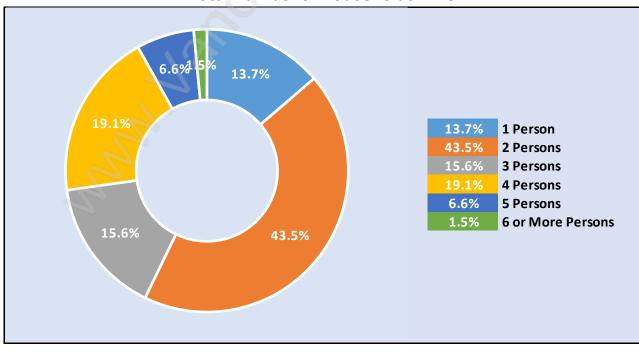
## Children at Home in Eagle Harbour Total Number of Children at Home - 356



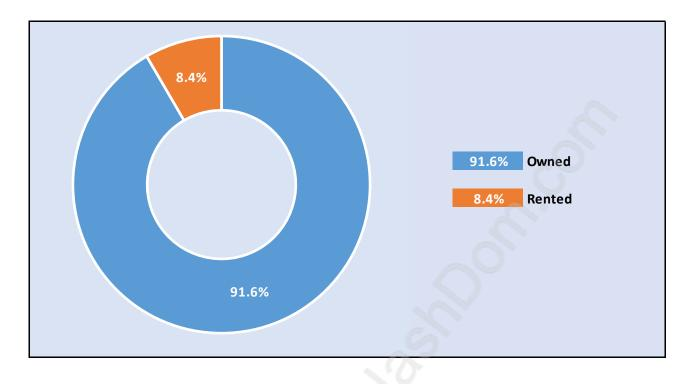


### Family Structure in Eagle Harbour Total Number of Families - 366 / Average Persons per Family - 2.9

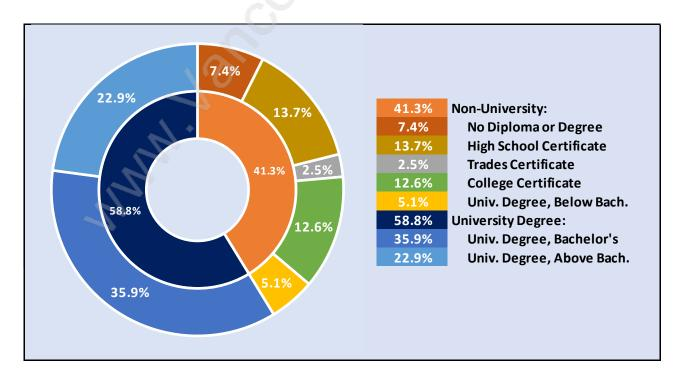
#### Households by Household Size in Eagle Harbour Total Number of Households - 425

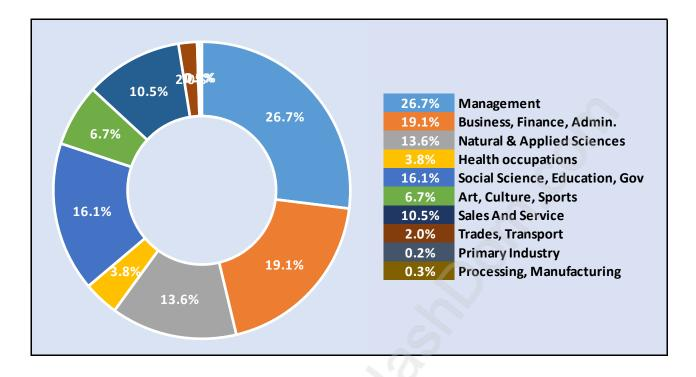


#### **Dwellings in Eagle Harbour**

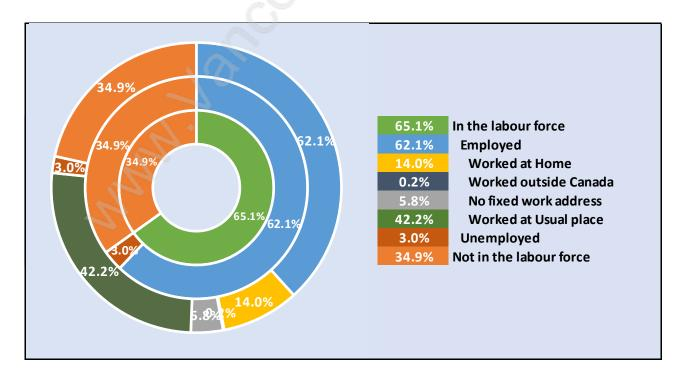


### Population Age 15+ in Eagle Harbour

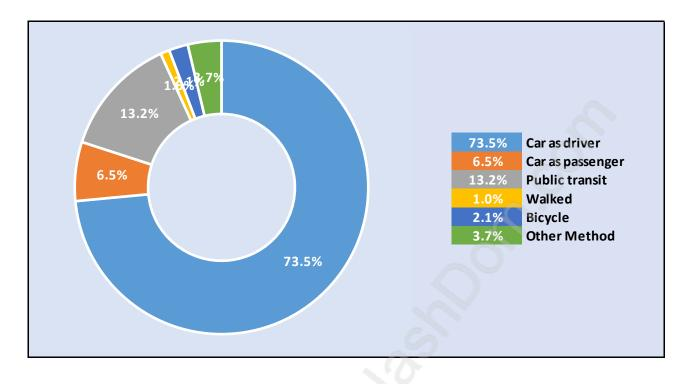




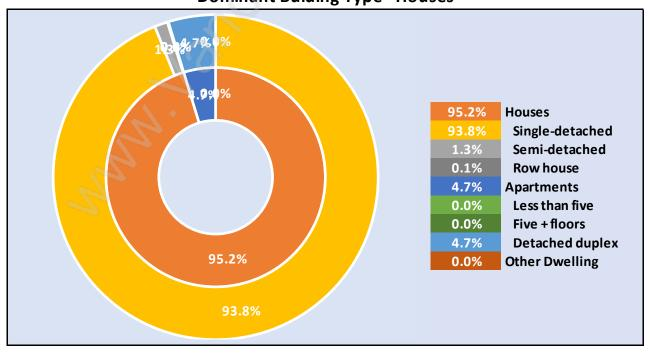
### Labour Force Participation in Eagle Harbour

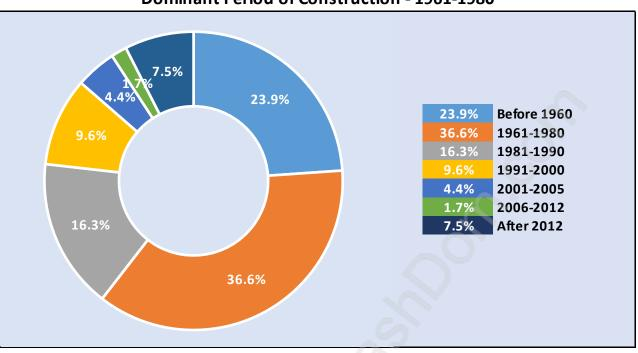


#### Travel To Work in (from) Eagle Harbour



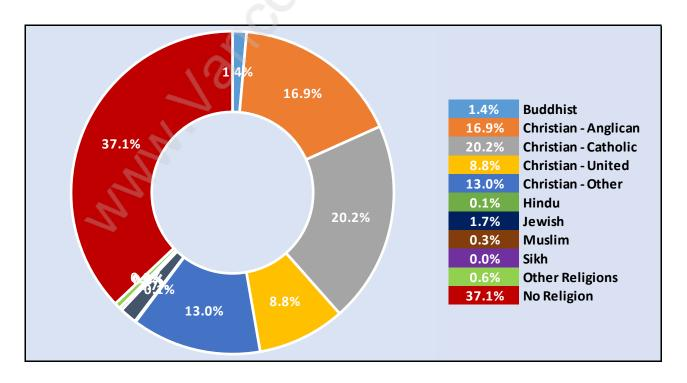
## Occupied Dwellings by Structure Type in Eagle Harbour Dominant Bulding Type - Houses





### Private Dwellings by Period of Construction in Eagle Harbour Dominant Period of Construction - 1961-1980

### Population by Religion in Eagle Harbour



## Population by Home Languages in Eagle Harbour

	0% 10%	5 <b>20%</b>	30%	40%	50%	60%	70%	80%	90%	100%
English										92.1%
Multiple Languages	1.8%									
German	1.5%									
Korean	1.1%									
Mandarin	0.7%									
French	0.7%									
Spanish	0.4%									
Other Languages	0.3%									
Persian	0.3%									
Romanian	0.3%									
Dutch	0.2%									
Cantonese	0.1%									
Tagalog	0.1%									
Chinese n.o.s	0.1%									
Portuguese	0.1%									
Russian	0.1%									
Panjabi	0.0%									
Vietnamese	0.0%									
Hindi	0.0%									
Tamil	0.0%									
Urdu	0.0%									
Bengali	0.0%									
Gujarati	0.0%									
Japanese	0.0%									
Arabic	0.0%									
Greek	0.0%									
Polish	0.0%									
Italian	0.0%									
Aboriginal Languages	0.0%									
Somali	0.0%									
Czech	0.0%									
Turkish	0.0%									
Serbian	0.0%									
Creoles	0.0%									
Croatian	0.0%									
Hungarian	0.0%									
Ukrainian	0.0%									