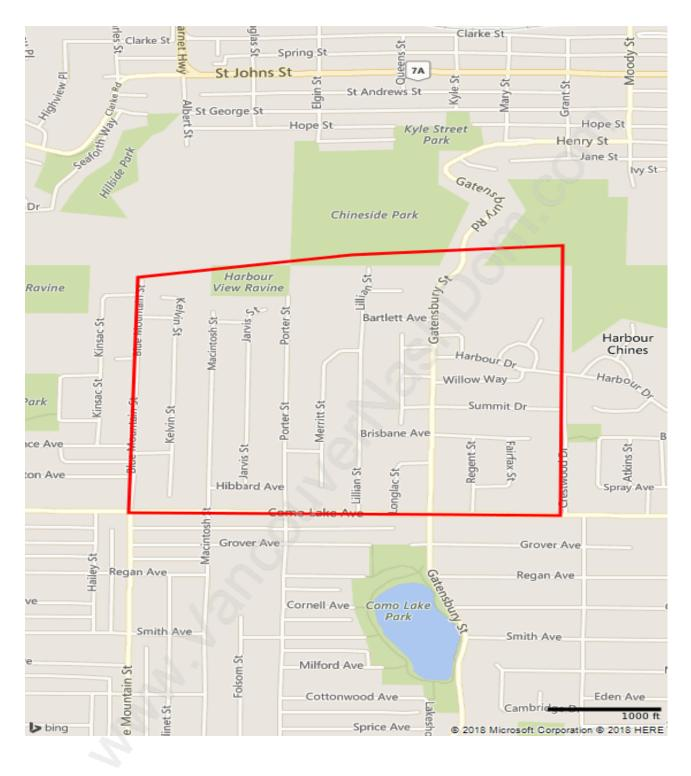
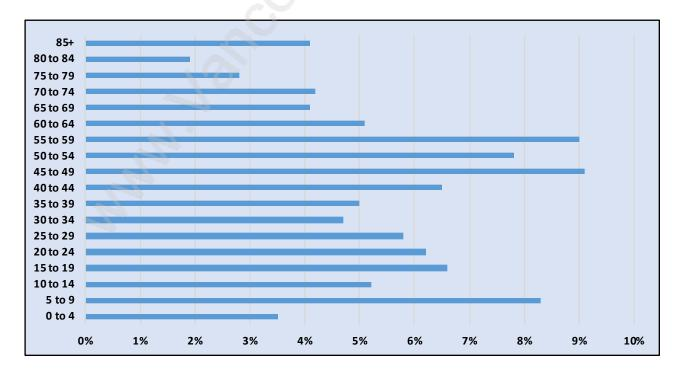
#### **Harbour Chines**

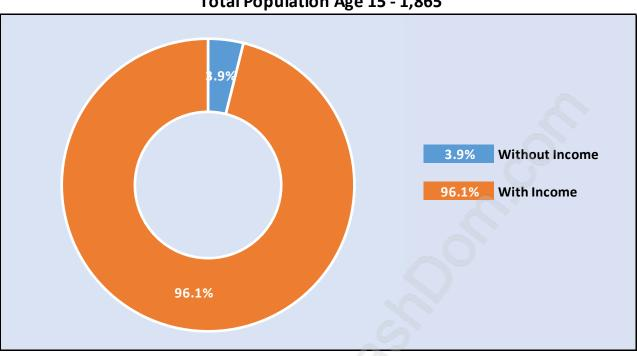




### **Population Trends in Harbour Chines**

Population by Age in Harbour Chines



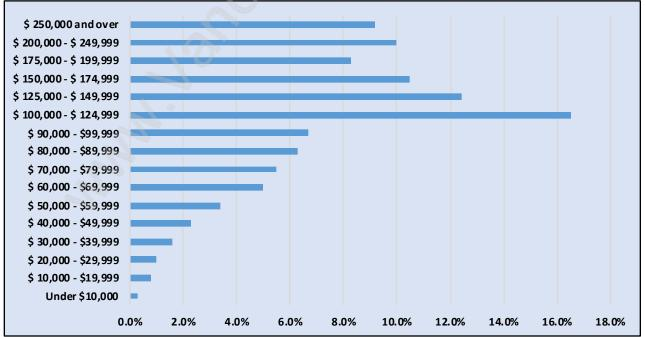


# Population Age 15+ by Income Status in Harbour Chines

Total Population Age 15 - 1,865

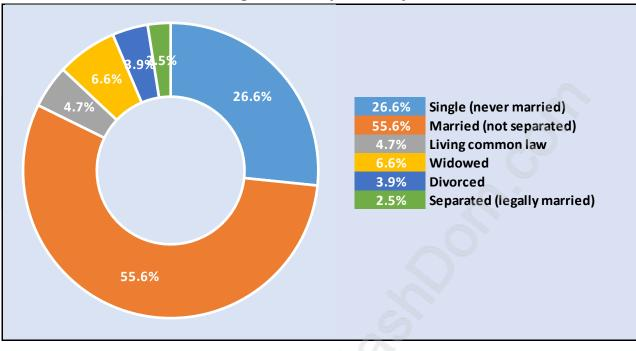
### Households by Income in Harbour Chines



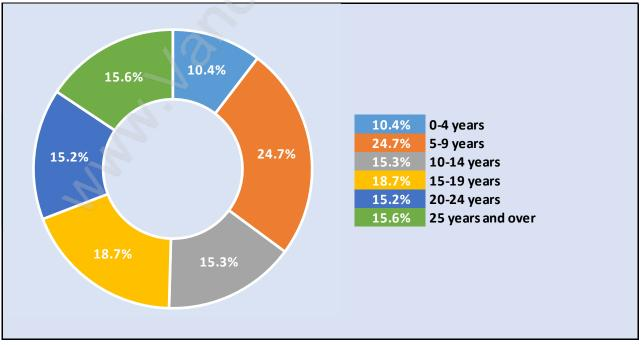


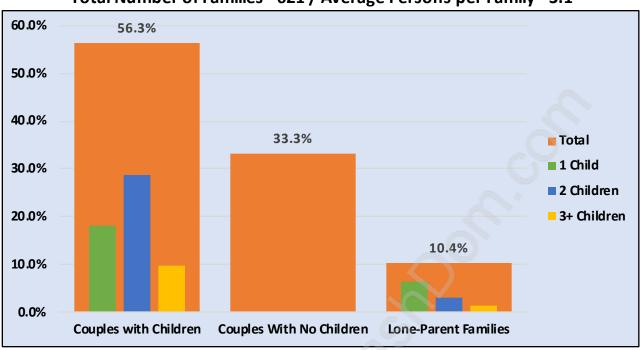
#### **Families in Harbour Chines**

**Average Persons per Family - 3.1** 



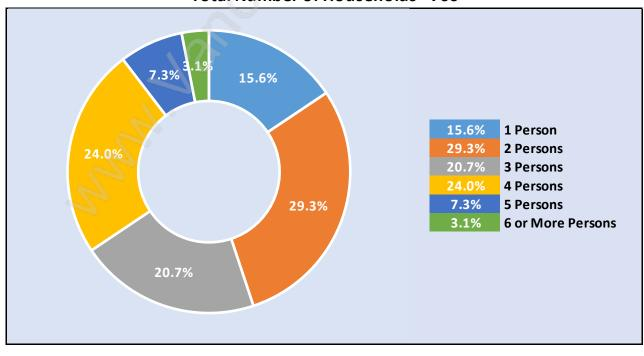
# Children at Home in Harbour Chines Total Number of Children at Home - 748



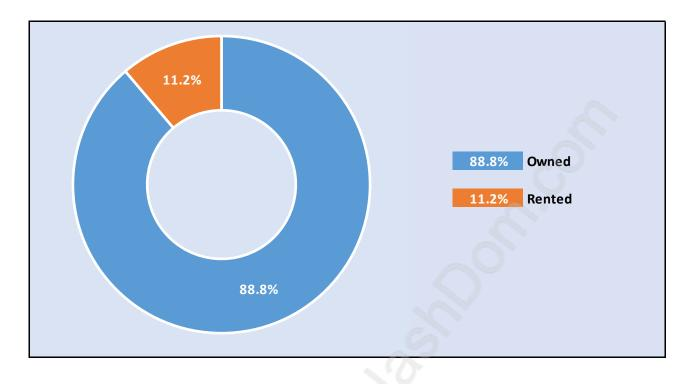


# Family Structure in Harbour Chines Total Number of Families - 621 / Average Persons per Family - 3.1

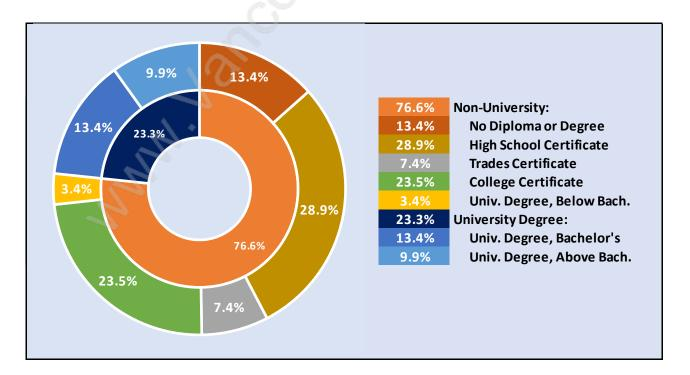
#### Households by Household Size in Harbour Chines Total Number of Households - 766

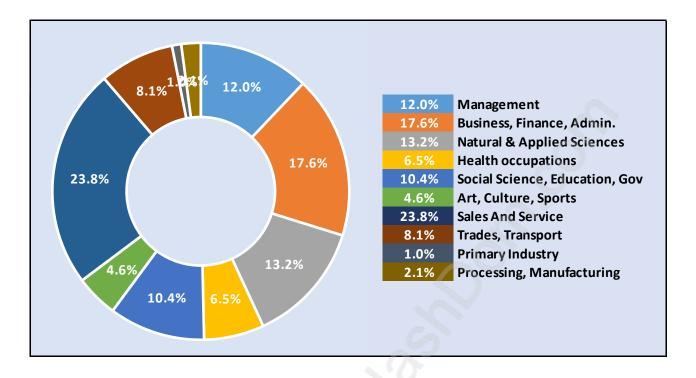


#### **Dwellings in Harbour Chines**

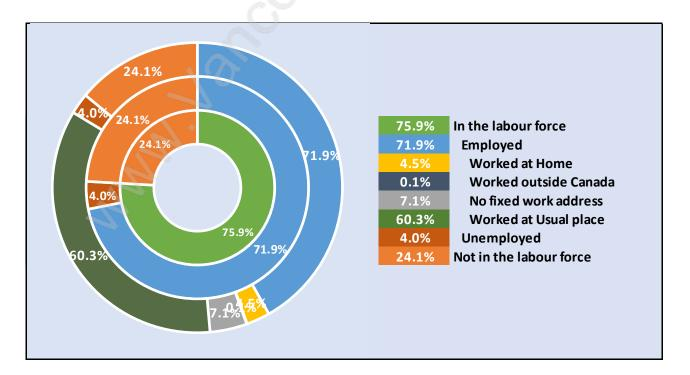


#### Population Age 15+ in Harbour Chines

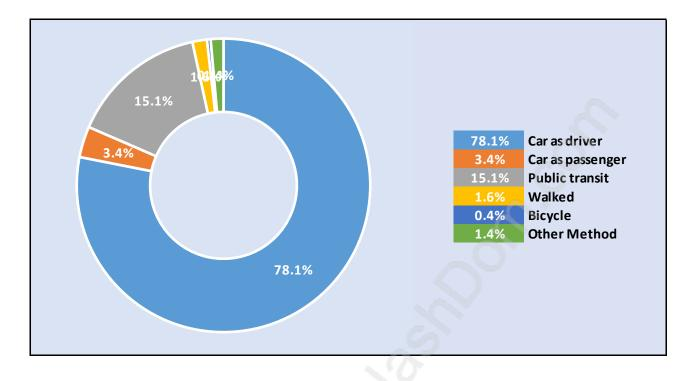




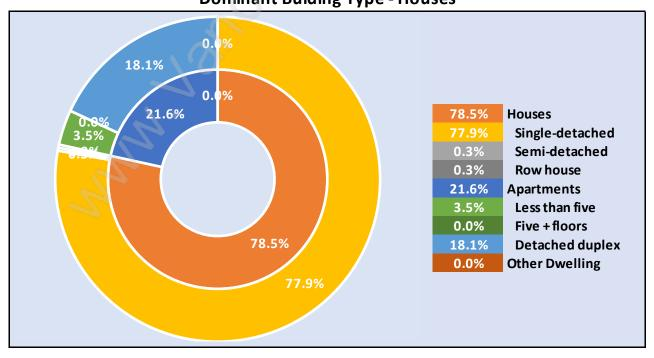
#### Labour Force Participation in Harbour Chines



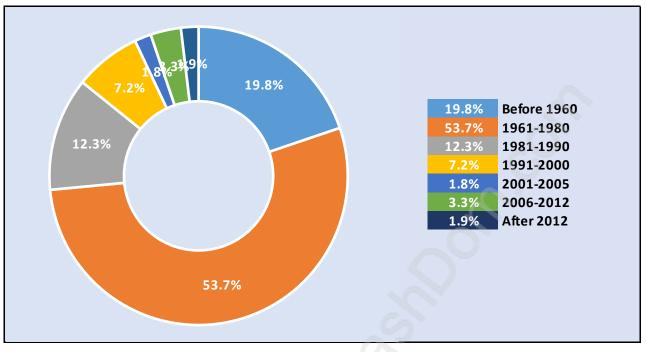
#### Travel To Work in (from) Harbour Chines



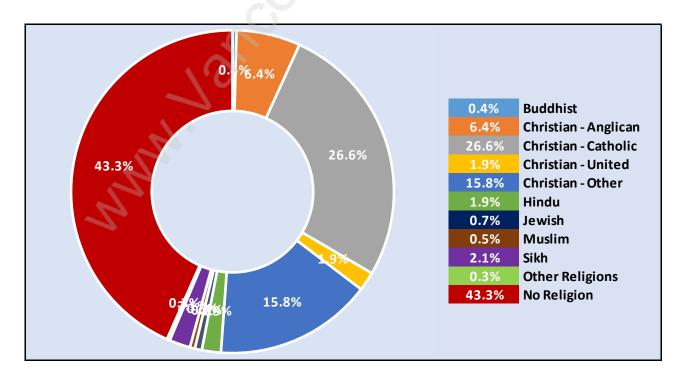
## Occupied Dwellings by Structure Type in Harbour Chines Dominant Bulding Type - Houses



#### Private Dwellings by Period of Construction in Harbour Chines Dominant Period of Construction - 1961-1980



# Population by Religion in Harbour Chines



# Population by Home Languages in Harbour Chines

(	0% 10%	20%	30%	40%	50%	60%	70%	80%	90%
English									83.7%
Multiple Languages	3.2%								
Korean	2.7%								
Mandarin	1.7%								
Cantonese	1.4%								
Persian	1.1%								
Chinese n.o.s	0.8%								
Spanish	0.7%								
Russian	0.7%								
Italian	0.7%								
Other Languages	0.5%								
Japanese	0.4%								
French	0.4%								
Serbian	0.4%								
Polish	0.3%								
Croatian	0.3%								
Hungarian	0.3%								
Hindi	0.2%								
Portuguese	0.2%								
Czech	0.2%								
Vietnamese	0.1%								
German	0.1%								
Arabic	0.1%								
Panjabi	0.0%								
Tagalog	0.0%								
Tamil	0.0%								
Urdu	0.0%								
Bengali	0.0%								
Gujarati	0.0%								
Greek	0.0%								
Aboriginal Languages	0.0%								
Somali	0.0%								
Turkish	0.0%								
Creoles	0.0%								
Romanian	0.0%								
Dutch	0.0%								
Ukrainian	0.0%								