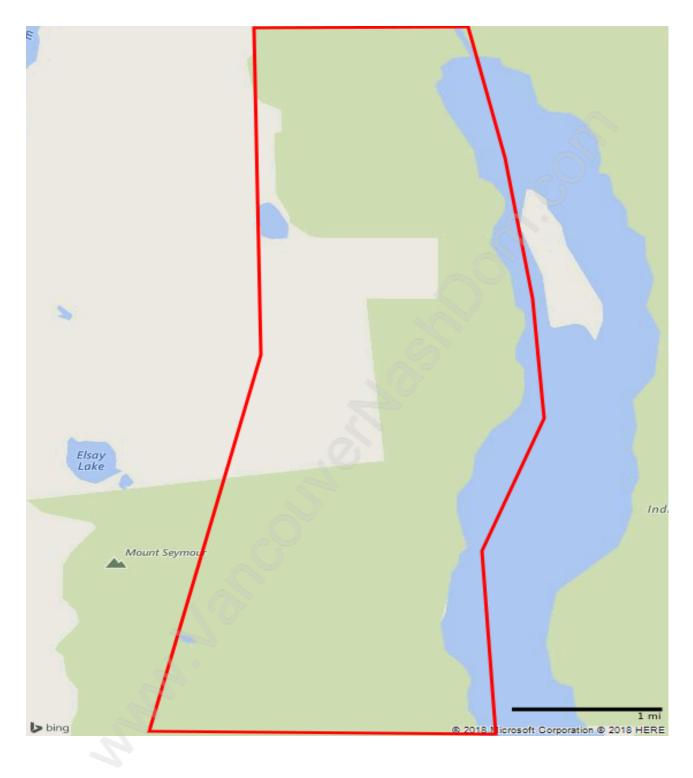
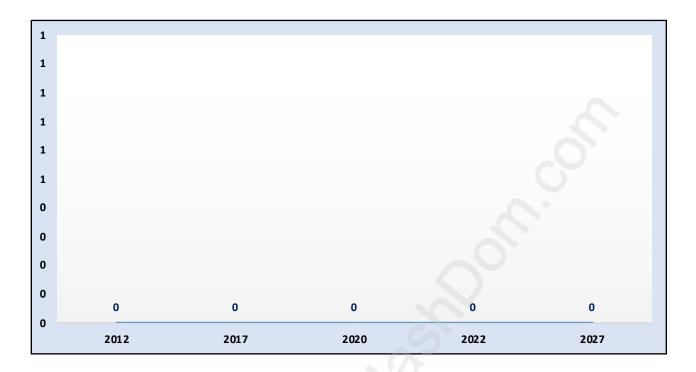
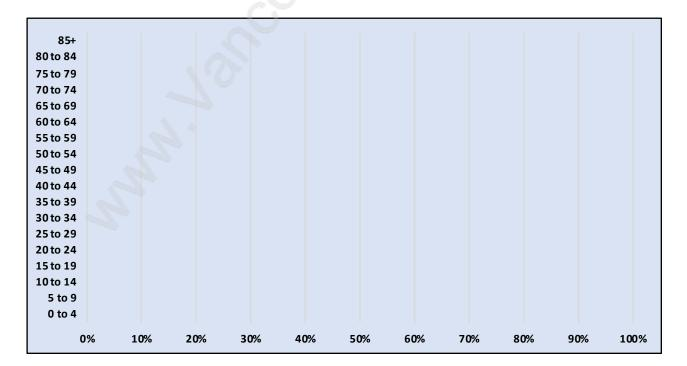
## Indian Arm



**Population Trends in Indian Arm** 



## Population by Age in Indian Arm

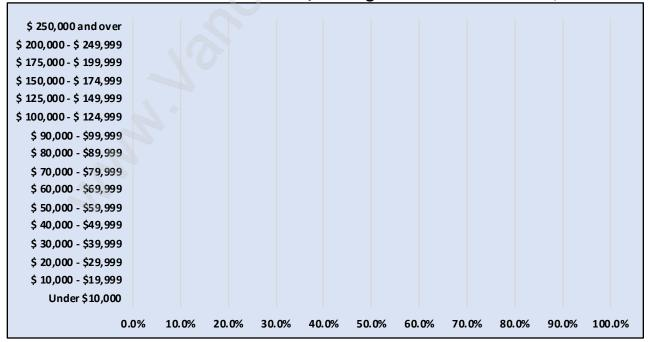


#### Population Age 15+ by Income Status in Indian Arm

**Total Population Age 15 -**



# Households by Income in Indian Arm Total Number of Households - / Average Household Income - \$\*\*\*



#### **Families in Indian Arm**

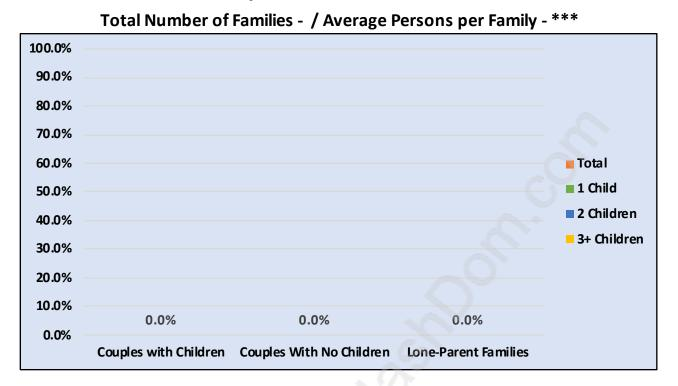
Average Persons per Family - \*\*\*



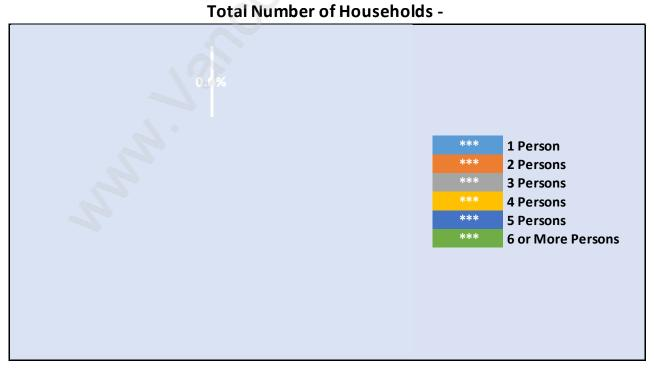
#### Children at Home in Indian Arm

Total Number of Children at Home -





#### Family Structure in Indian Arm





Households by Household Size in Indian Arm

#### **Dwellings in Indian Arm**



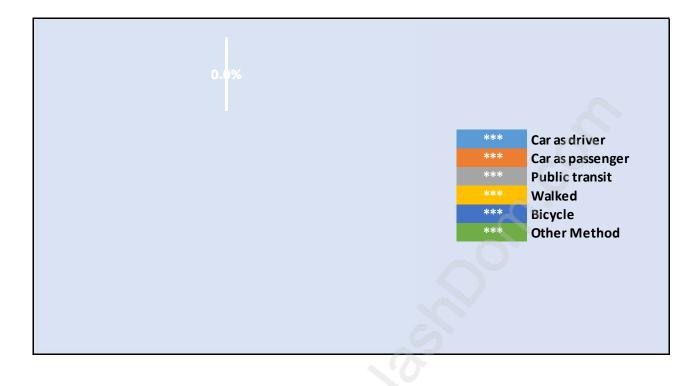
### Population Age 15+ in Indian Arm



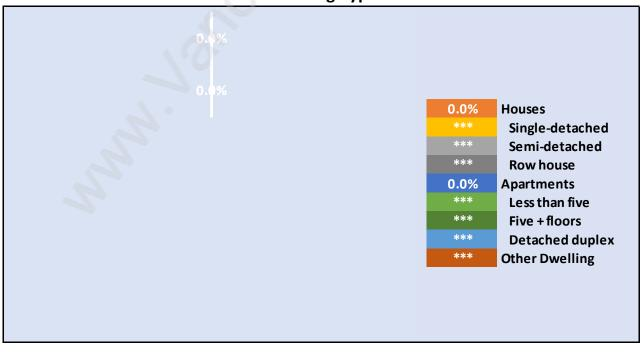


### Labour Force Participation in Indian Arm





# Occupied Dwellings by Structure Type in Indian Arm Dominant Bulding Type - Houses

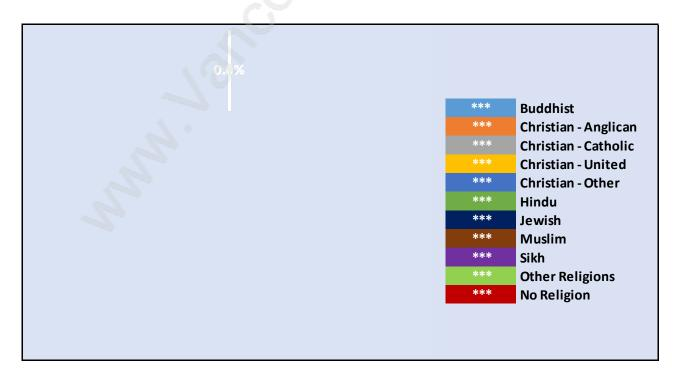


# Private Dwellings by Period of Construction in Indian Arm

**Dominant Period of Construction - Before 1960** 



## Population by Religion in Indian Arm



	0%	10%	20%	30%	40%	50%	60%	70%	80%	90%	100%
#N/A	#N	/A									
#N/A											
#N/A											
#N/A											
#N/A											
#N/A											
#N/A	#N	/A									
#N/A	#N	/A									
#N/A	#N	/A									
#N/A	#N	/A									
#N/A	#N	/A									
#N/A	4N	/A									
#N/A	#N	/A									
#N/A	#N	/A									
#N/A	4N	/A									
#N/A	4N	/A									
#N/A	4N	/A									
#N/A	4N	/A									
#N/A	4N	/A									
#N/A	4N	/A									
#N/A	4N	/A									
#N/A	4N	/A									
#N/A	4N	/A									
#N/A	4N	/A									
#N/A	4N	/A									
#N/A	4N	/A									
#N/A	#N	/A									
#N/A	#N	/A									
#N/A	#N	/A									
#N/ <i>A</i>	#N	/A									
#N/A	#N	/A									
#N/A	#N	/A									
#N/A	#N	/A									
#N/A	#N	/A									
#N/A											
#N/A											
#N/A											