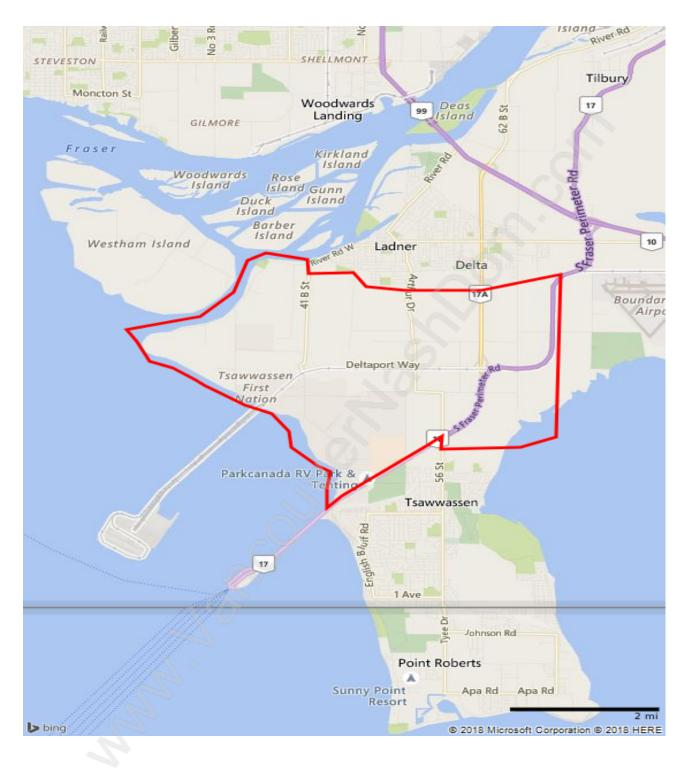
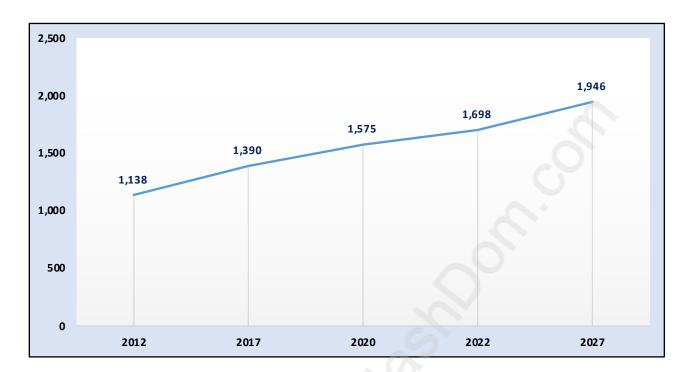
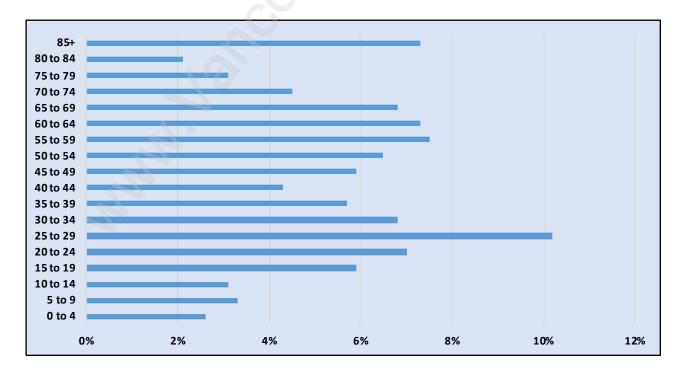
Ladner Rural

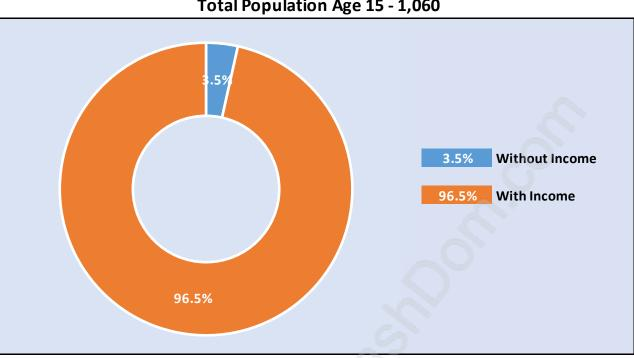




Population Trends in Ladner Rural

Population by Age in Ladner Rural



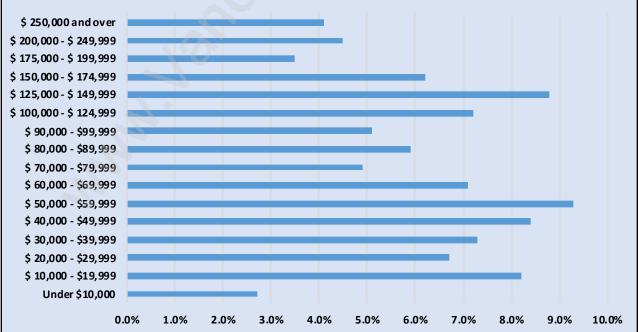


Population Age 15+ by Income Status in Ladner Rural

Total Population Age 15 - 1,060

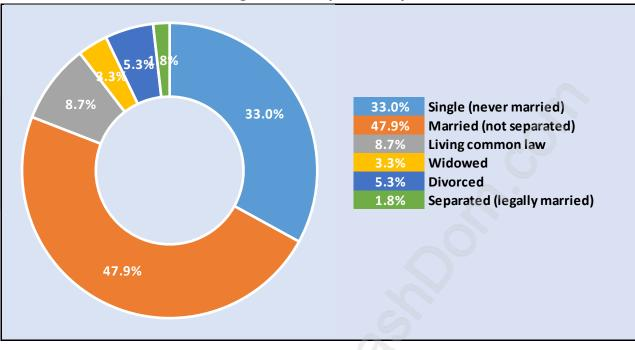
Households by Income in Ladner Rural



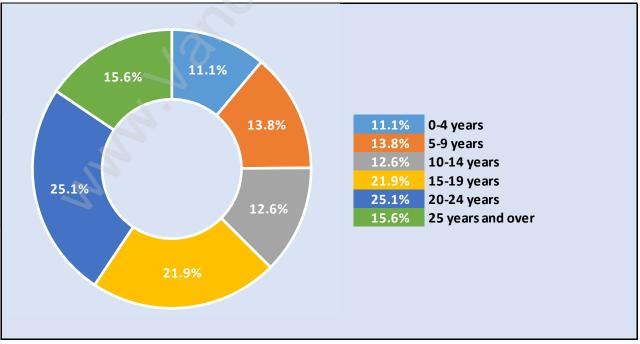


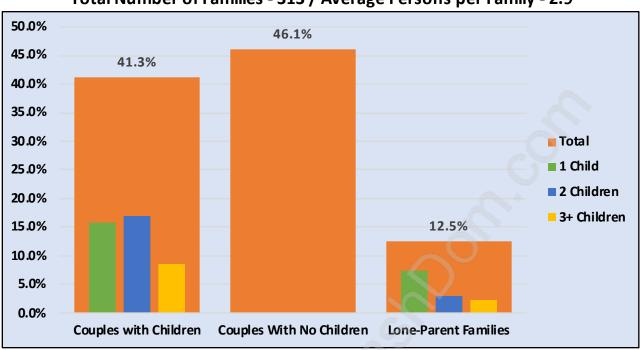
Families in Ladner Rural

Average Persons per Family - 2.9



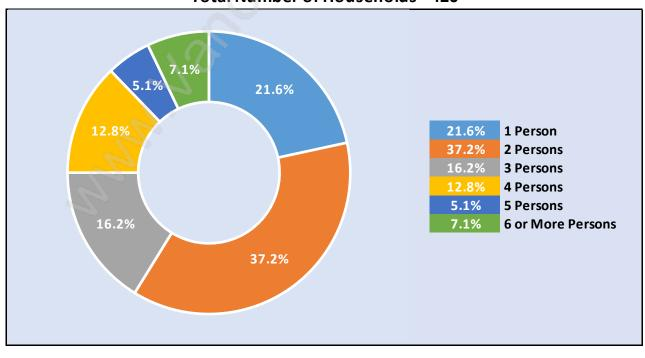
Children at Home in Ladner Rural Total Number of Children at Home - 327



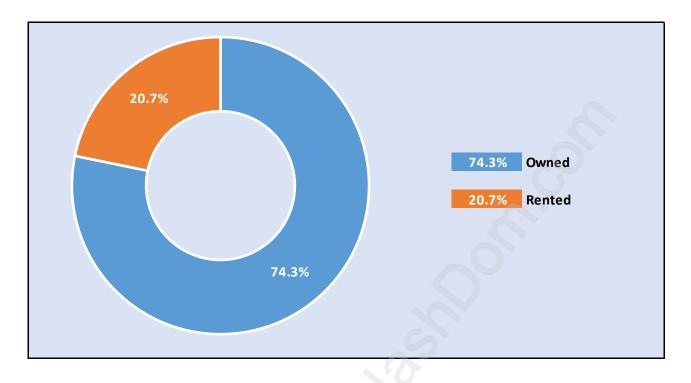


Family Structure in Ladner Rural Total Number of Families - 313 / Average Persons per Family - 2.9

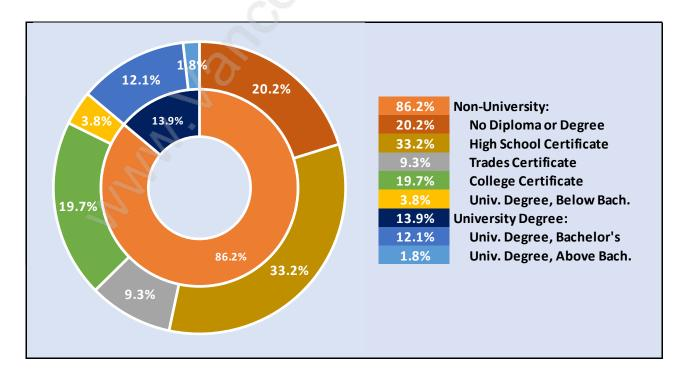
Households by Household Size in Ladner Rural Total Number of Households - 420

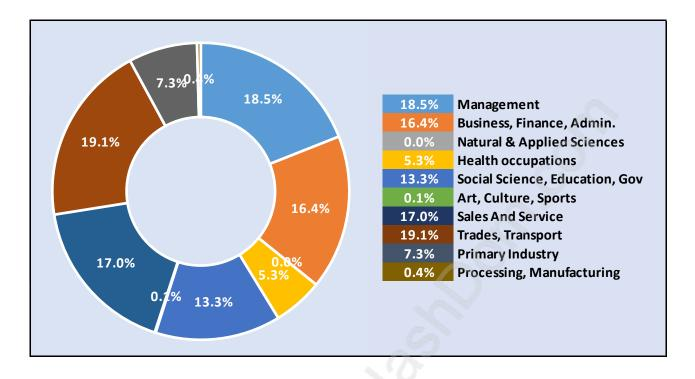


Dwellings in Ladner Rural

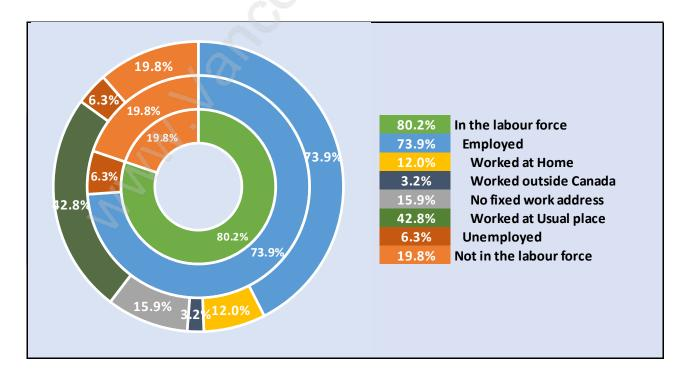


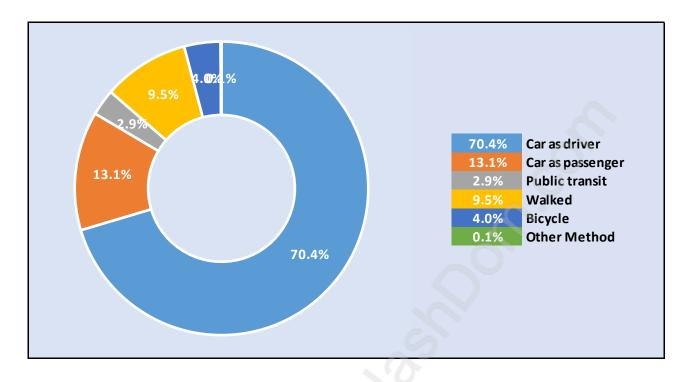
Population Age 15+ in Ladner Rural



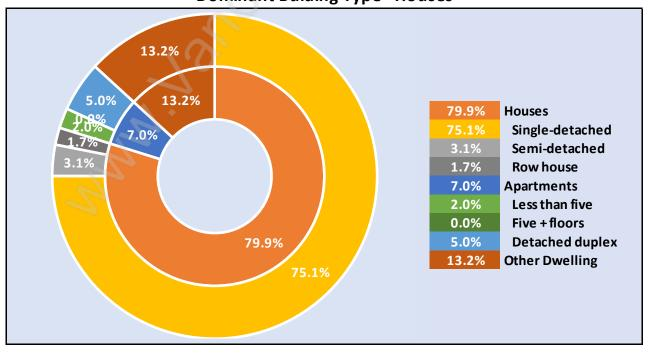


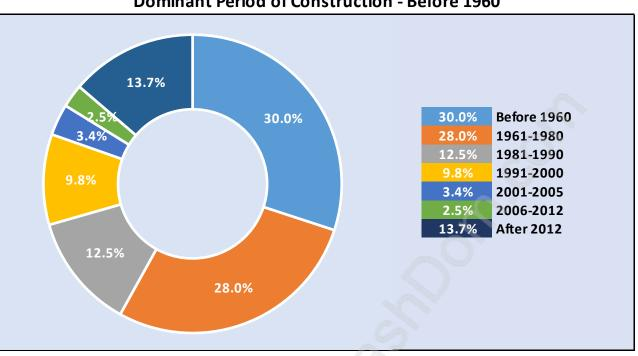
Labour Force Participation in Ladner Rural





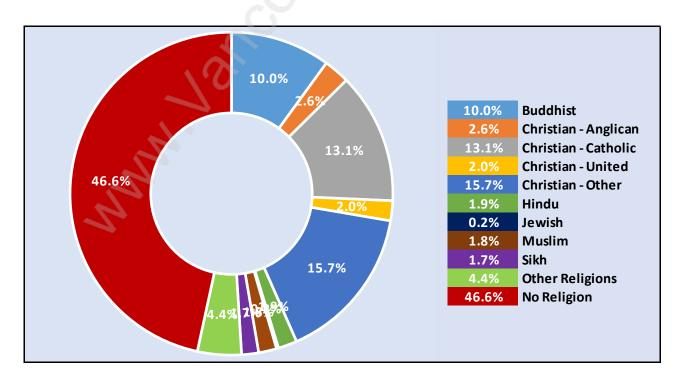
Occupied Dwellings by Structure Type in Ladner Rural Dominant Bulding Type - Houses





Private Dwellings by Period of Construction in Ladner Rural Dominant Period of Construction - Before 1960

Population by Religion in Ladner Rural



Population by Home Languages in Ladner Rural

0	% 10%	20%	30%	40%	50%	60%	70%	80%	90%	100%
English									90	0.1%
Panjabi	3.6%									
Spanish	2.9%									
Multiple Languages	1.9%									
Mandarin	0.5%									
Other Languages	0.2%									
French	0.2%									
Cantonese	0.1%									
Urdu	0.1%									
Ja panes e	0.1%									
Aboriginal Languages	0.1%									
Czech	0.1%									
Serbian	0.1%									
Taga log	0.0%									
Chinese n.o.s	0.0%									
Vietnamese	0.0%									
Hindi	0.0%									
Tamil	0.0%									
Bengali	0.0%									
Gujarati	0.0%									
German	0.0%									
Korean	0.0%									
Persian	0.0%									
Portuguese	0.0%									
Arabic	0.0%									
Greek	0.0%									
Russian	0.0%									
Polish	0.0%									
Italian	0.0%									
Somali	0.0%									
Turkish	0.0%									
Creoles	0.0%									
Croatian	0.0%									
Hungarian	0.0%									
Romanian	0.0%									
Dutch	0.0%									
Ukrainian	0.0%									