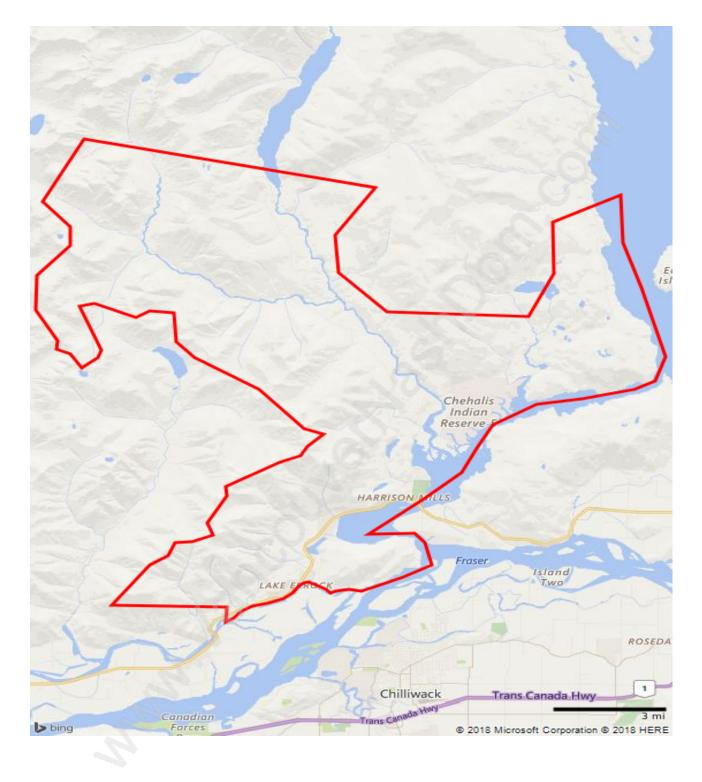
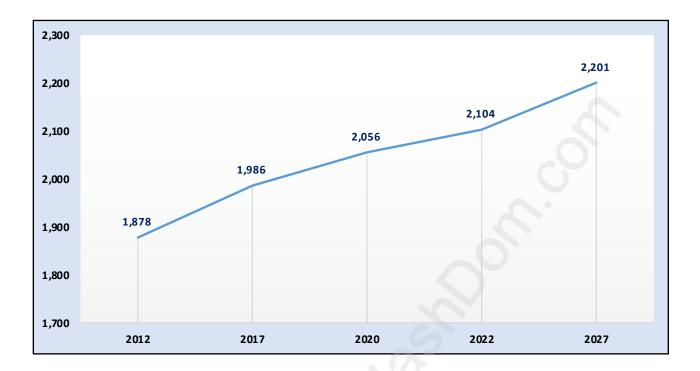
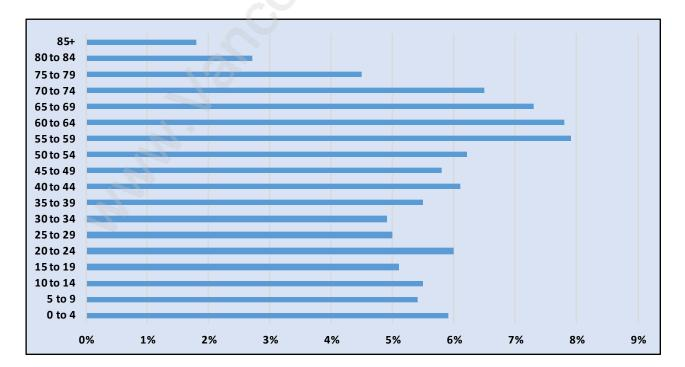
Lake Errock

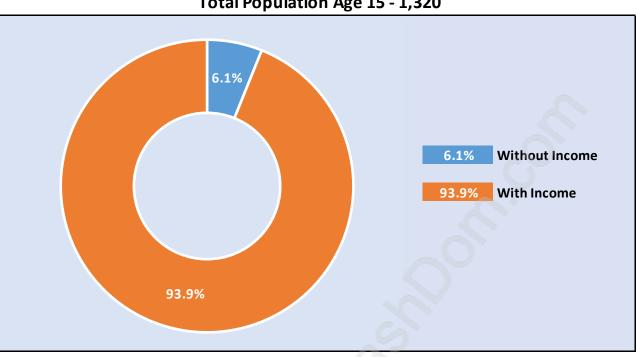




Population Trends in Lake Errock

Population by Age in Lake Errock

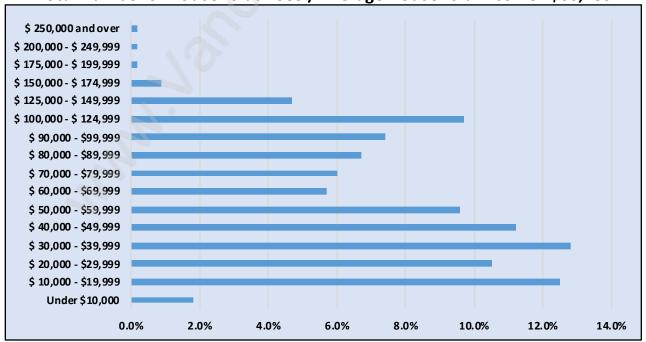




Population Age 15+ by Income Status in Lake Errock

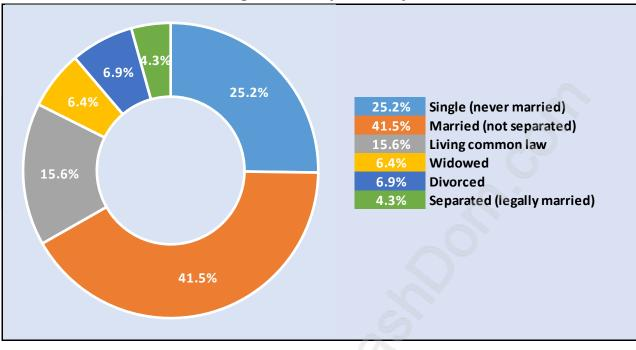
Total Population Age 15 - 1,320

Households by Income in Lake Errock Total Number of Households - 585 / Average Household Income - \$60,183

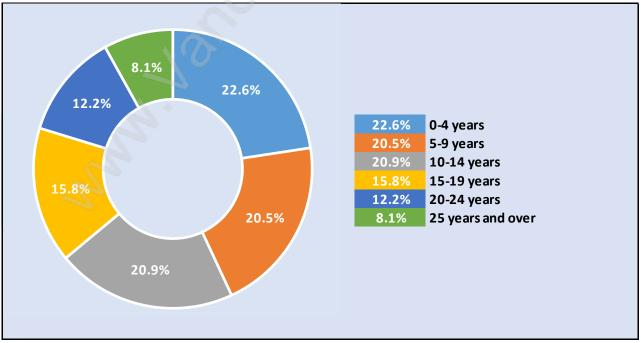


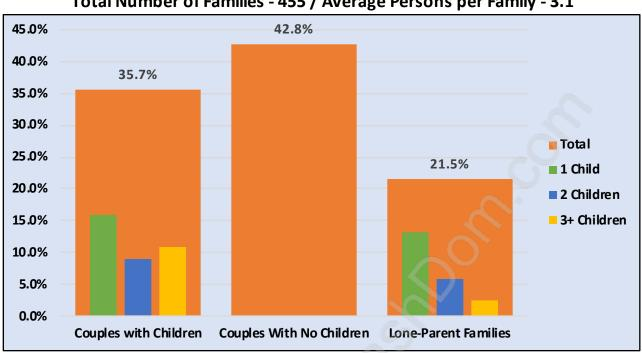
Families in Lake Errock

Average Persons per Family - 3.1



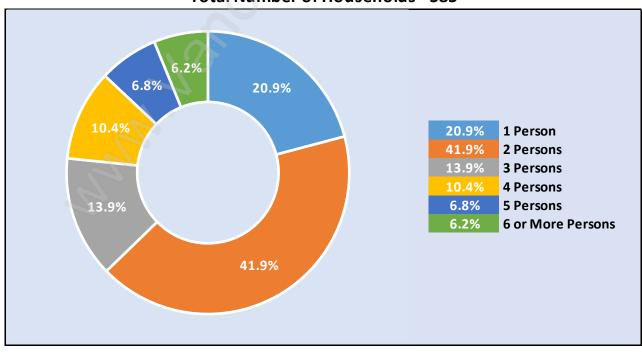
Children at Home in Lake Errock Total Number of Children at Home - 479



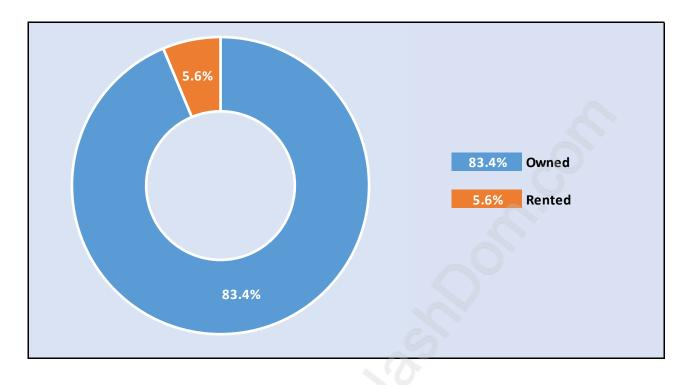


Family Structure in Lake Errock Total Number of Families - 455 / Average Persons per Family - 3.1

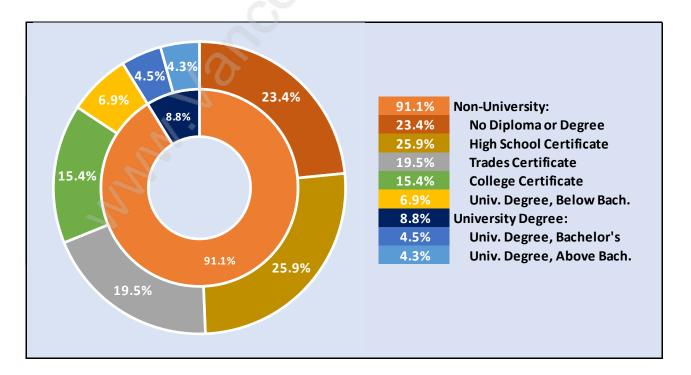
Households by Household Size in Lake Errock Total Number of Households - 585

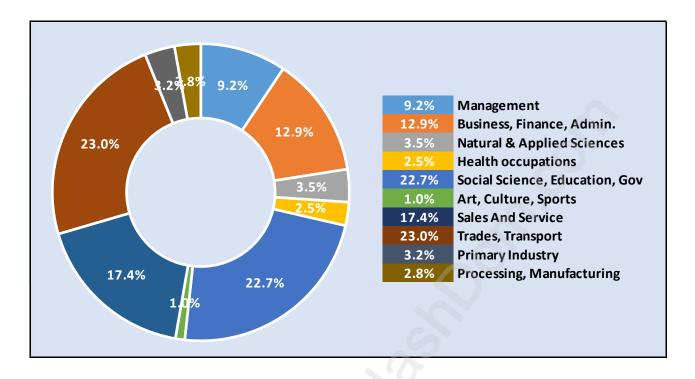


Dwellings in Lake Errock

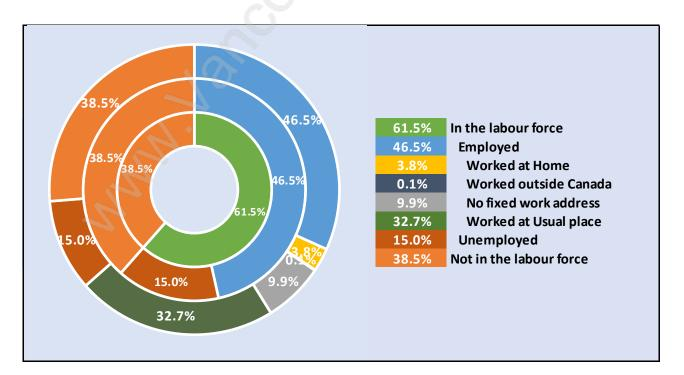


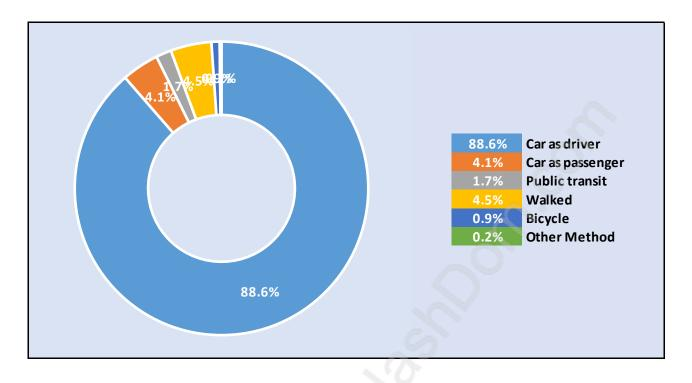
Population Age 15+ in Lake Errock



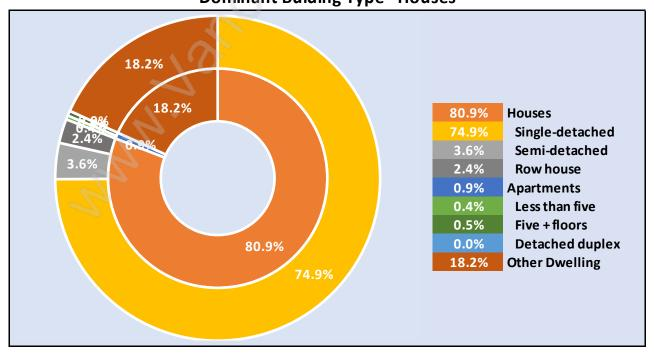


Labour Force Participation in Lake Errock





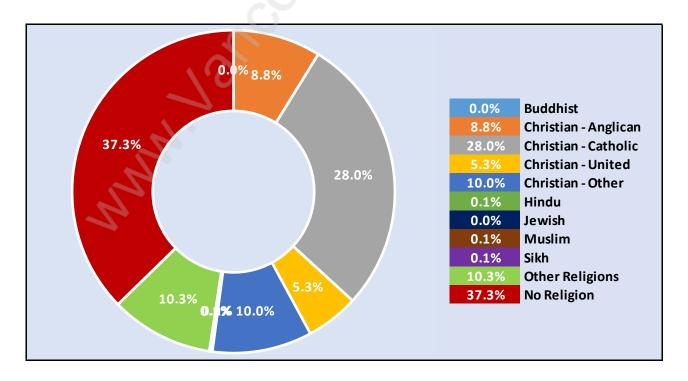
Occupied Dwellings by Structure Type in Lake Errock Dominant Bulding Type - Houses



.0% 8.8% 8.8% 4.5% 8.8% Before 1960 33.5% 1961-1980 19.8% 1981-1990 21.6% 1991-2000 33.5% 4.5% 2001-2005 8.8% 2006-2012 3.0% After 2012 19.8%

Private Dwellings by Period of Construction in Lake Errock Dominant Period of Construction - 1961-1980

Population by Religion in Lake Errock



Population by Home Languages in Lake Errock

	0% 10	% 20%	30%	40%	50%	60%	70%	80%	90%	100%	110%
English	1									98.	4%
Panjab											
Other Languages											
French											
Multiple Languages	6 0.2%										
Germar	0.1%										
Korear	n 0.1%										
Cantonese	0.0%										
Tagalog	g 0.0%										
Chinese n.o.s	0.0%										
Vietnamese	e 0.0%										
Mandarir	n 0.0%										
Hind	i 0.0%										
Tami	I 0.0%										
Spanish	0.0%										
Urdu	ı 0.0%										
Bengal	i 0.0%										
Gujarat	i 0.0%										
Japanese	0.0%										
Persiar	n 0.0%										
Portuguese	0.0%										
Arabio	0.0%										
Greek	0.0%										
Russiar	0.0%										
Polish	n 0.0%										
Italiar	0.0%										
Aboriginal Languages	5 0.0%										
Somal	i 0.0%										
Czecł	0.0%										
Turkish	0.0%										
Serbiar	0.0%										
Creoles	0.0%										
Croatian	n 0.0%										
Hungariar	n 0.0%										
Romaniar	n 0.0%										
Dutch	0.0%										
Ukrainiar	n 0.0%										