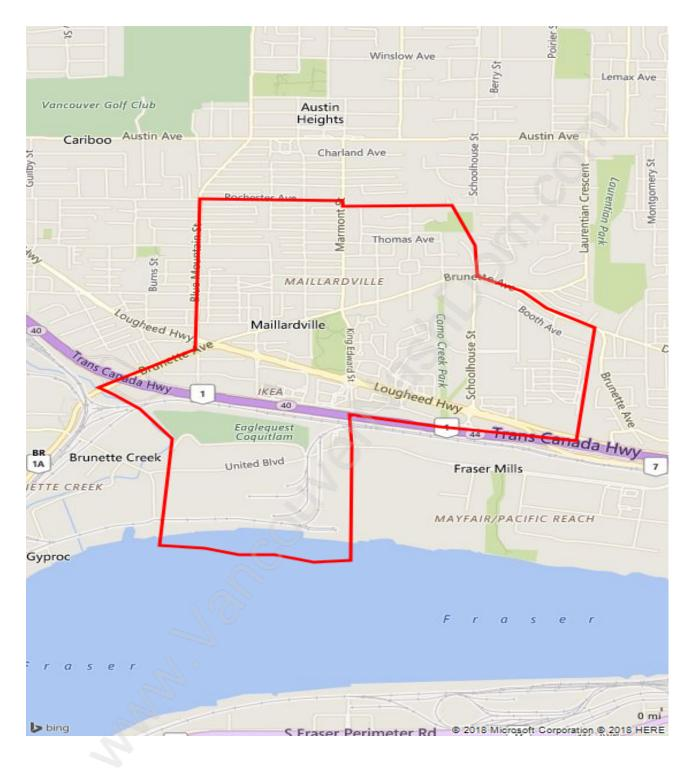
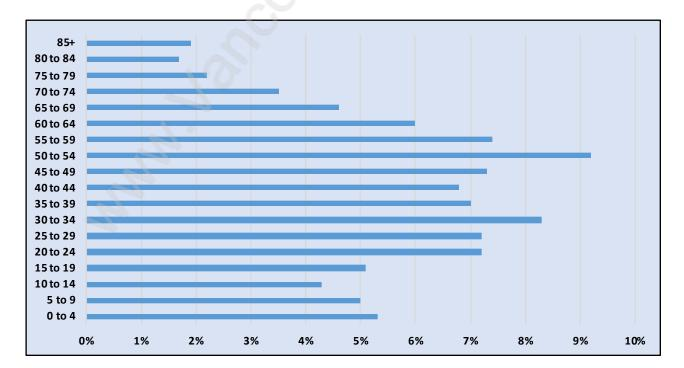
#### Maillardville



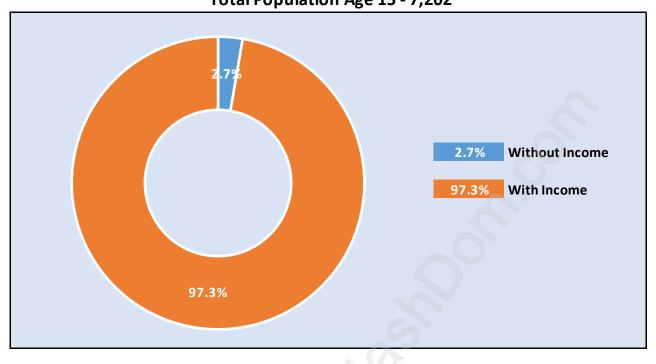


## **Population Trends in Maillardville**

Population by Age in Maillardville

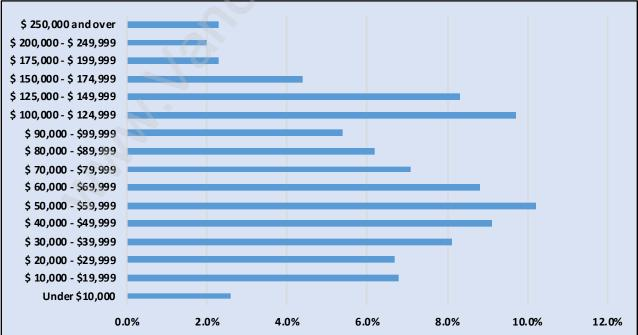


## Population Age 15+ by Income Status in Maillardville Total Population Age 15 - 7,202



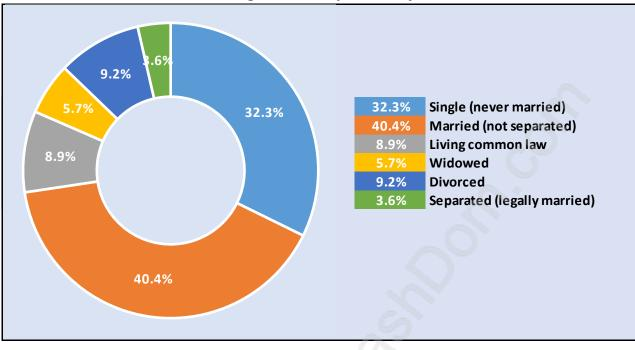
#### Households by Income in Maillardville



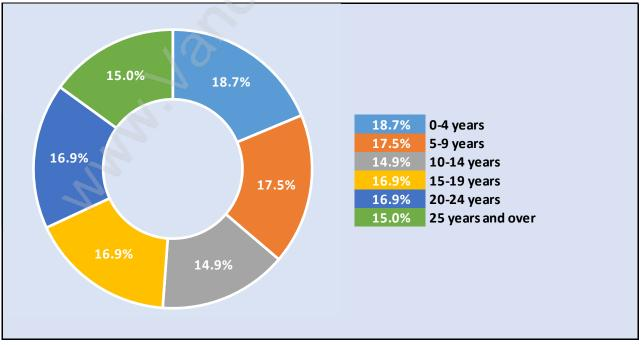


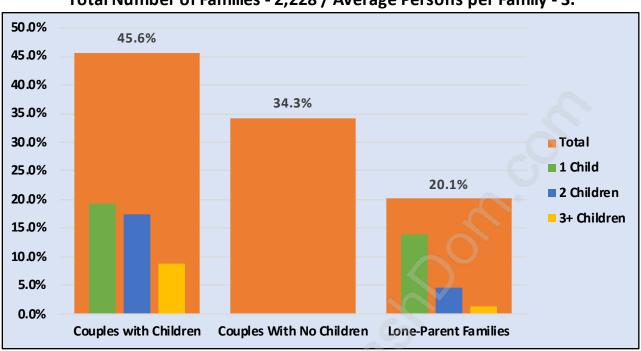
#### **Families in Maillardville**

**Average Persons per Family - 3** 



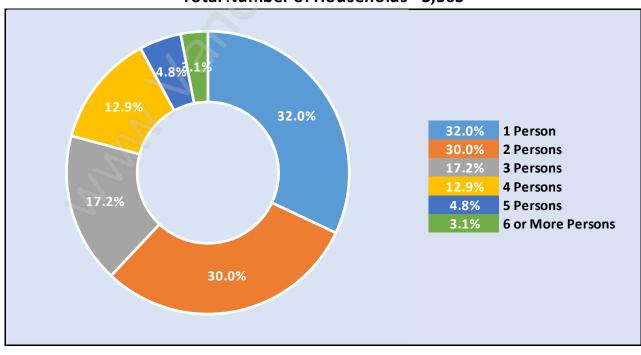
## Children at Home in Maillardville Total Number of Children at Home - 2,421



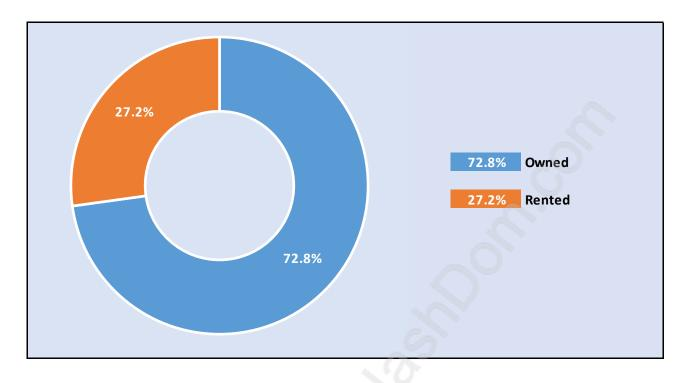


## Family Structure in Maillardville Total Number of Families - 2,228 / Average Persons per Family - 3.

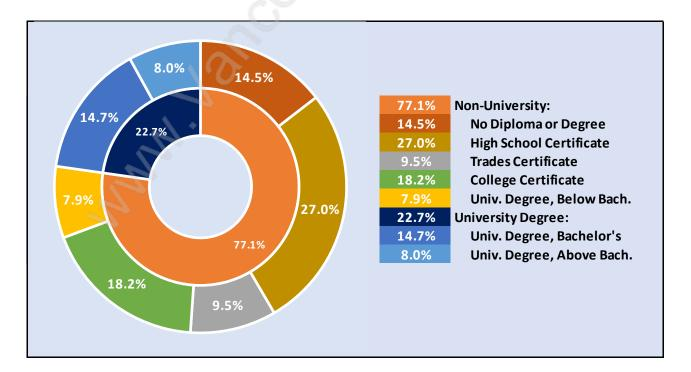
## Households by Household Size in Maillardville Total Number of Households - 3,565

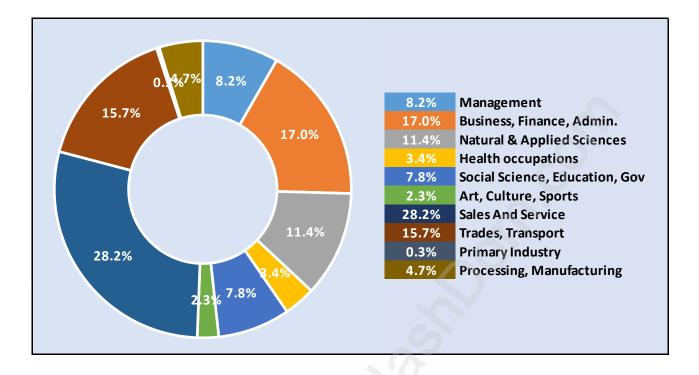


#### **Dwellings in Maillardville**

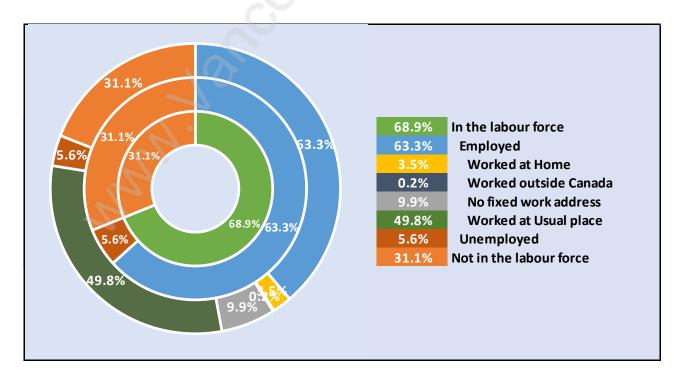


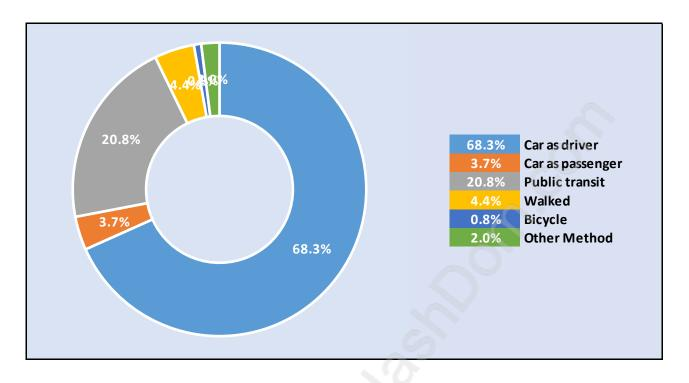
## Population Age 15+ in Maillardville



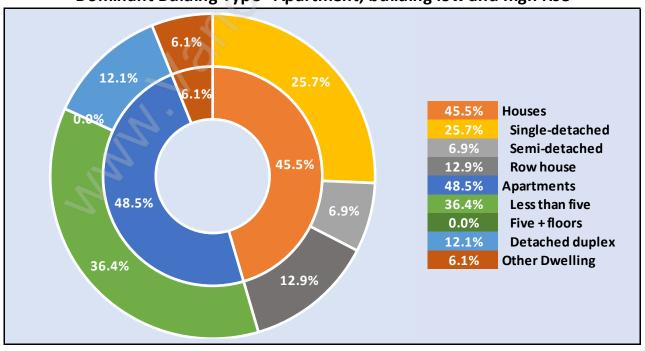


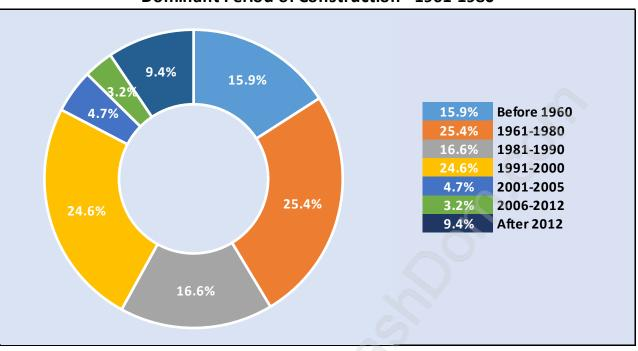
#### Labour Force Participation in Maillardville





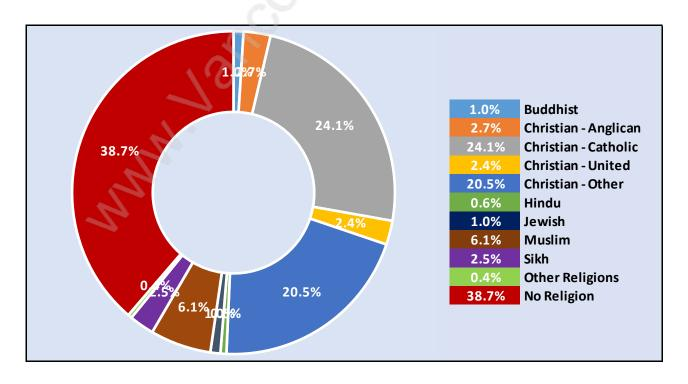
## Occupied Dwellings by Structure Type in Maillardville Dominant Bulding Type - Apartment, building low and high rise





### Private Dwellings by Period of Construction in Maillardville Dominant Period of Construction - 1961-1980

## Population by Religion in Maillardville



# Population by Home Languages in Maillardville

	0%	10%	20%	30%	40%	50%	60%	70%	80%
English									72.4%
Multiple Languages		6.8%							
Korean	2.4								
Tagalog	2.3	%							
Mandarin	2.3	8%							
Persian	1.9	%							
Other Languages	1.7	%							
Chinese n.o.s	1.6	%							
Cantonese	1.4	%							
Panjabi	1.19	6							
Spanish	0.9%	6							
Romanian	0.7%								
Arabic	0.6%								
French	0.6%								
Russian	0.6%								
Vietnamese	0.5%								
Hindi	0.3%								
Italian	0.3%								
Croatian	0.3%								
Japanese	0.2%								
Polish	0.2%								
Serbian	0.2%								
Urdu	0.1%								
Gujarati	0.1%								
German	0.1%								
Portuguese Somali	0.1%								
Turkish	0.1%								
Hungarian	0.1%								
Ukrainian	0.1%								
Tamil	0.0%								
Bengali	0.0%								
Greek	0.0%								
Aboriginal Languages	0.0%								
Czech	0.0%								
Creoles	0.0%								
Dutch	0.0%								