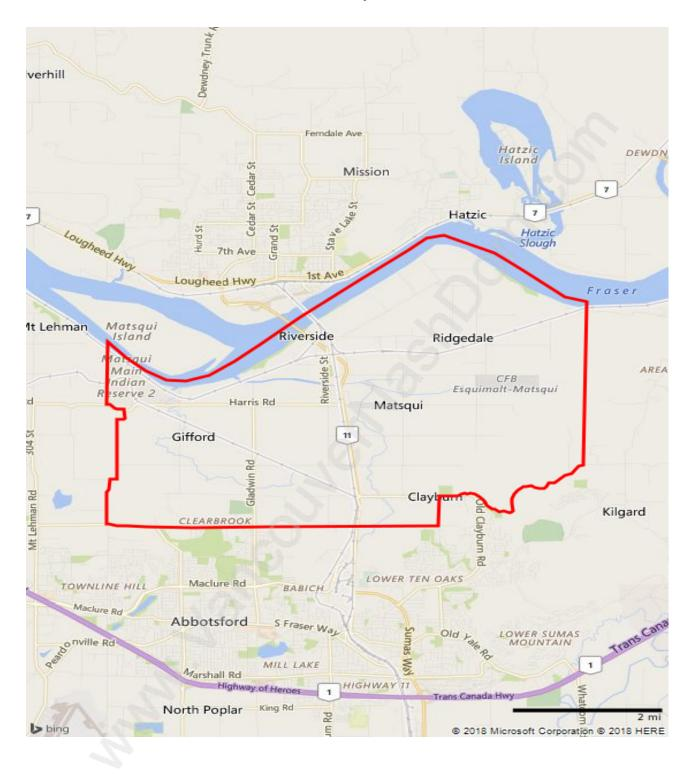
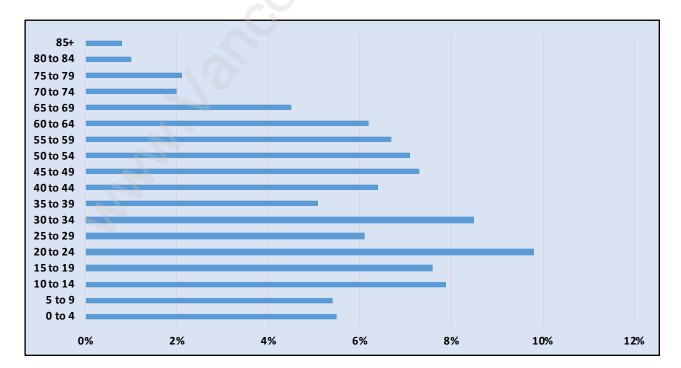
#### Matsqui

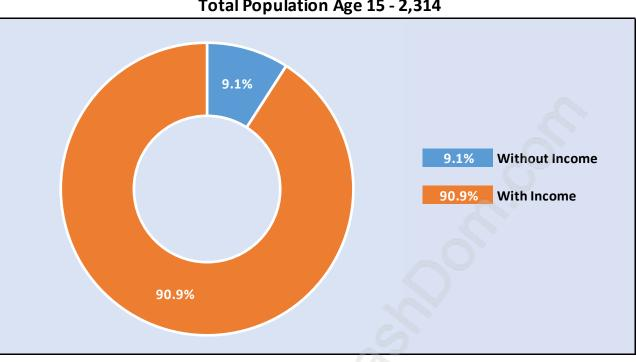




## Population Trends in Matsqui

## Population by Age in Matsqui



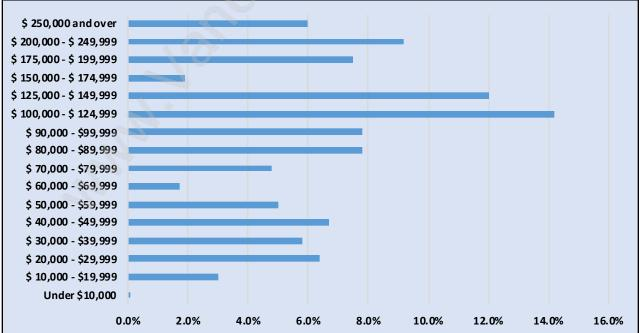


## Population Age 15+ by Income Status in Matsqui

Total Population Age 15 - 2,314

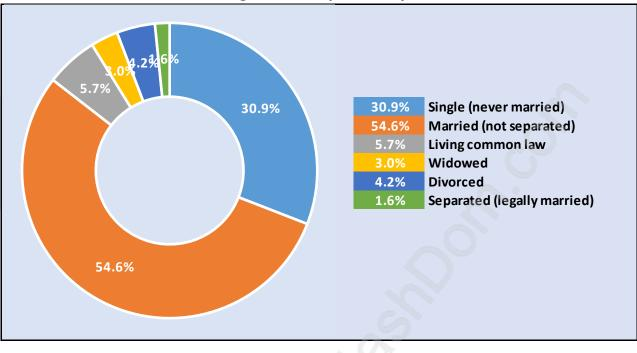
#### Households by Income in Matsqui



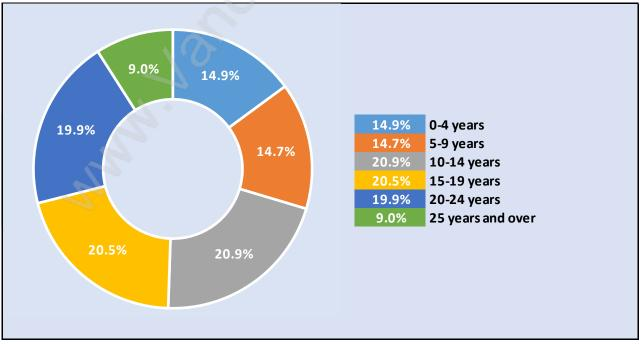


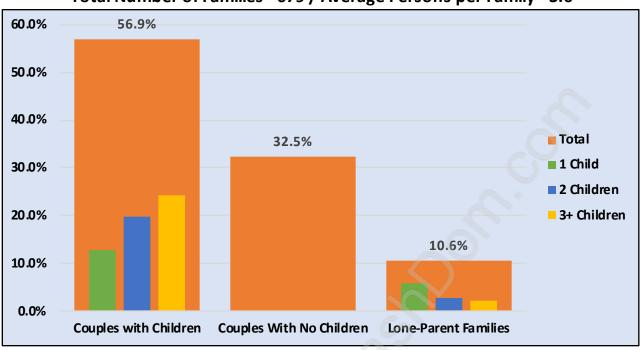
#### Families in Matsqui

**Average Persons per Family - 3.6** 



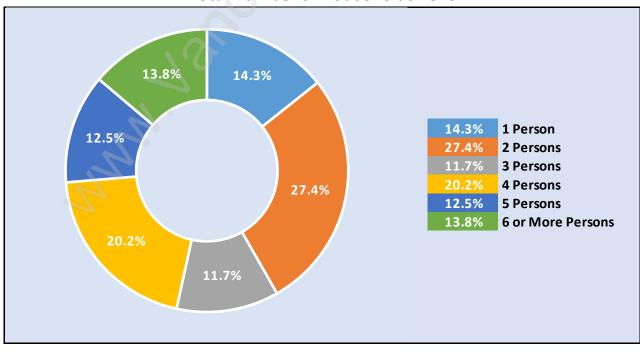
## Children at Home in Matsqui Total Number of Children at Home - 1,066



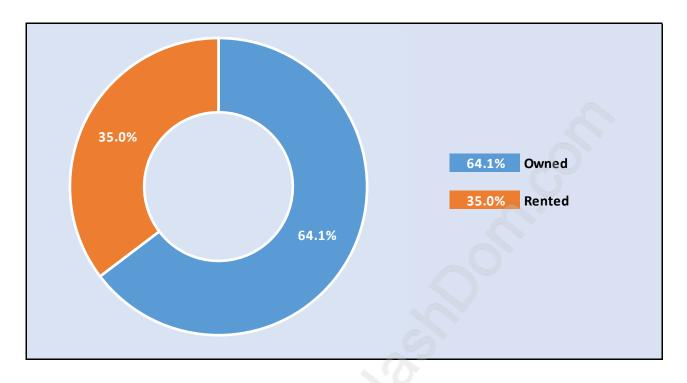


## Family Structure in Matsqui Total Number of Families - 679 / Average Persons per Family - 3.6

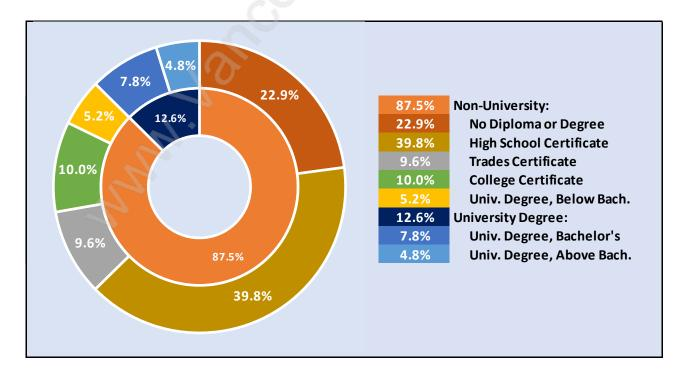
#### Households by Household Size in Matsqui Total Number of Households - 816

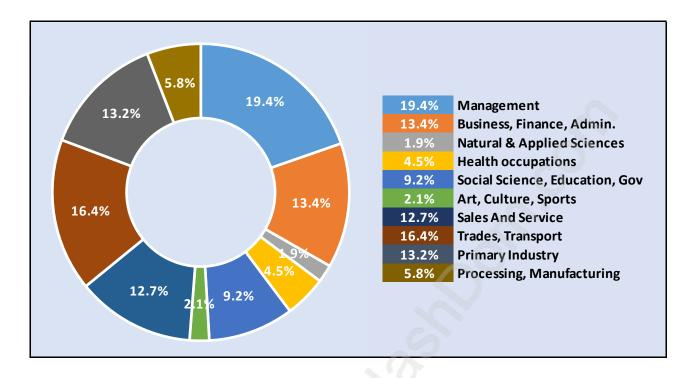


#### **Dwellings in Matsqui**

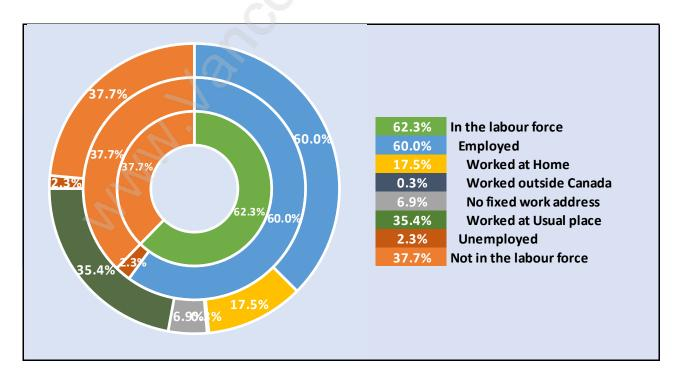


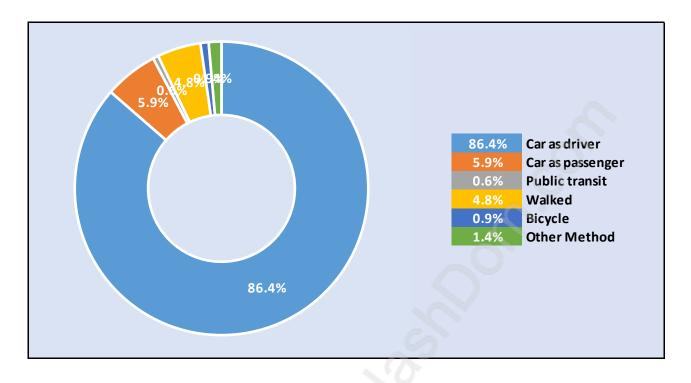
## Population Age 15+ in Matsqui





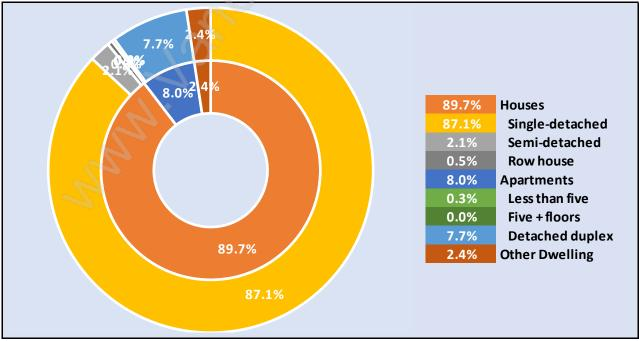
#### Labour Force Participation in Matsqui



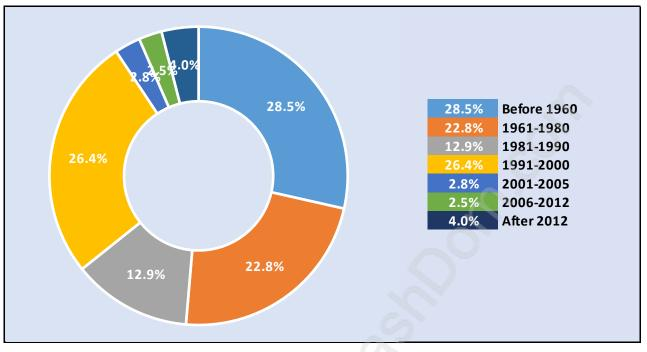


## Occupied Dwellings by Structure Type in Matsqui

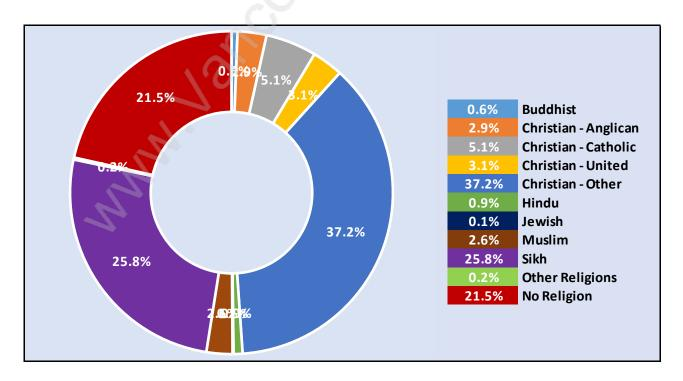
**Dominant Bulding Type - Houses** 



## Private Dwellings by Period of Construction in Matsqui Dominant Period of Construction - Before 1960



## Population by Religion in Matsqui



# Population by Home Languages in Matsqui

	0%	10%	20%	30%	40%	50%	60%	70%	80%	90%
English									79	8%
Panjabi			15.2%							
Multiple Languages		4.0%								
Other Languages	0.2	.%								
Dutch	0.2	.%								
Spanish	0.1	.%								
German	0.1	.%								
Korean	0.1	.%								
Cantonese	0.0	%								
Tagalog	0.0	%								
Chinese n.o.s	0.0	%								
Vietnamese	0.0	%								
Mandarin	0.0	%								
Hindi	0.0	%								
Tamil	0.0	%								
Urdu	0.0	%								
Bengali	0.0	%								
Gujarati	0.0	%								
Ja panes e	0.0	%								
Persian	0.0	%								
Portuguese	0.0	%								
Arabic	0.0	%								
French	0.0	%								
Greek	0.0	%								
Russian	0.0	%								
Polish	0.0	%								
Italian	0.0	%								
Aboriginal Languages	0.0	%								
Somali	0.0	%								
Czech	0.0	%								
Turkish	0.0	%								
Serbian	0.0	%								
Creoles	0.0	%								
Croatian	0.0	%								
Hungarian	0.0	%								
Romanian	0.0	%								
Ukrainian	0.0	%								