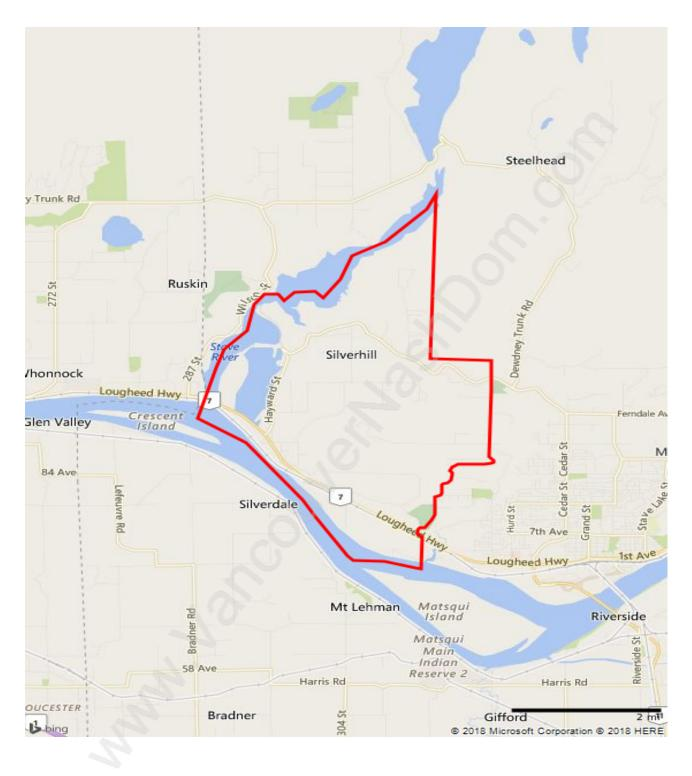
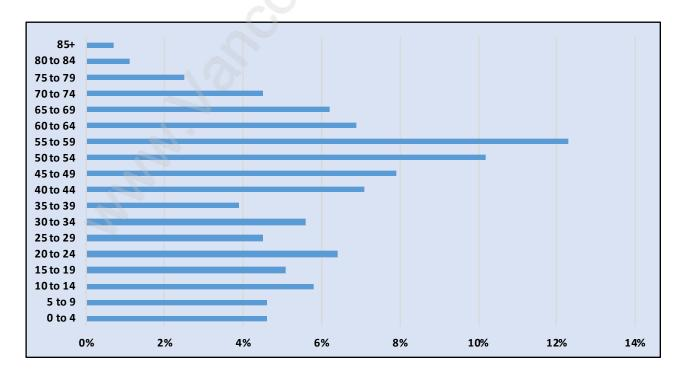
Mission-West

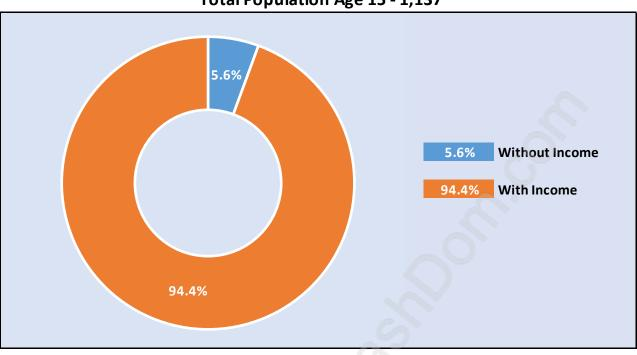




Population Trends in Mission-West

Population by Age in Mission-West



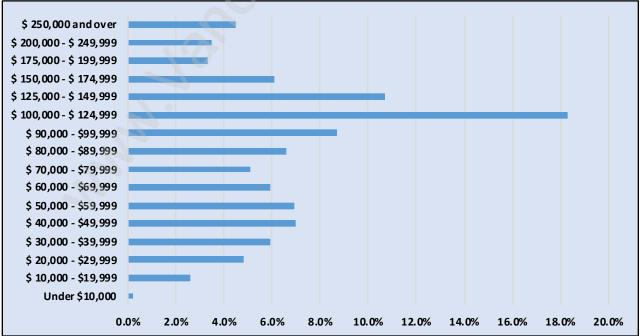


Population Age 15+ by Income Status in Mission-West

Total Population Age 15 - 1,137

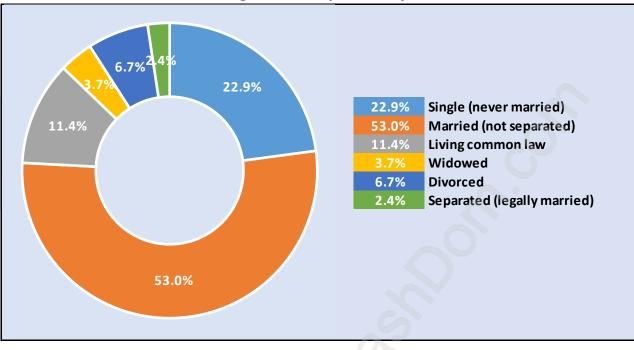
Households by Income in Mission-West



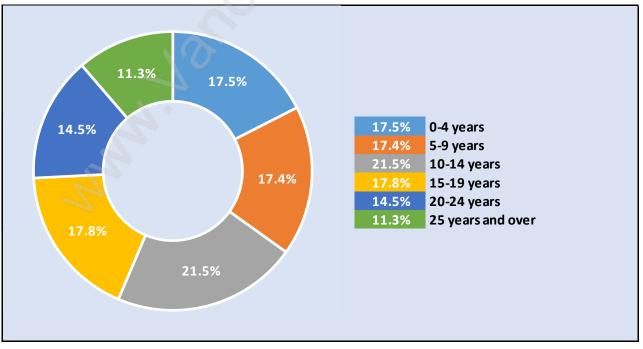


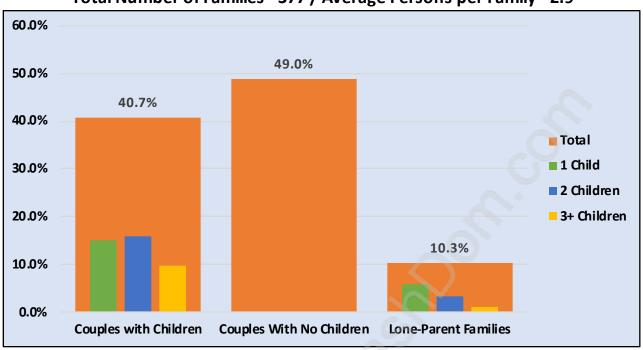
Families in Mission-West

Average Persons per Family - 2.9



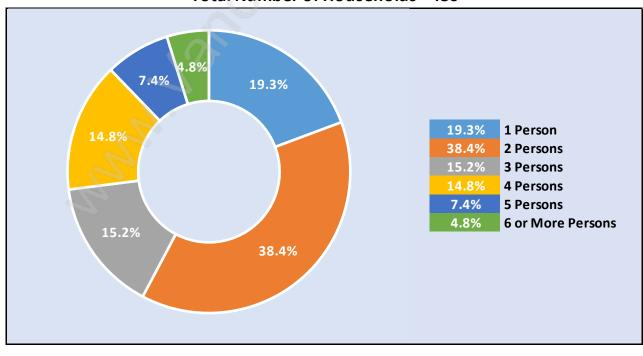
Children at Home in Mission-West Total Number of Children at Home - 358



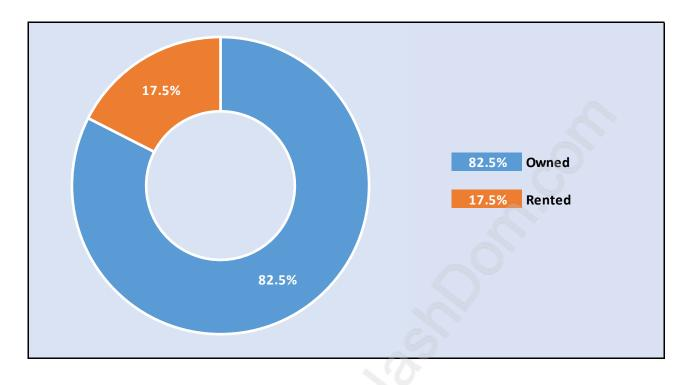


Family Structure in Mission-West Total Number of Families - 377 / Average Persons per Family - 2.9

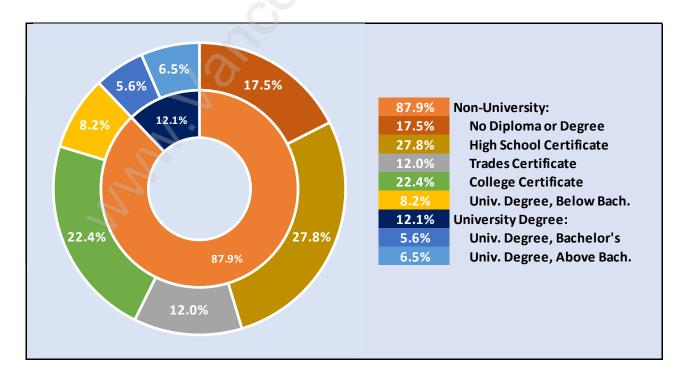
Households by Household Size in Mission-West Total Number of Households - 486

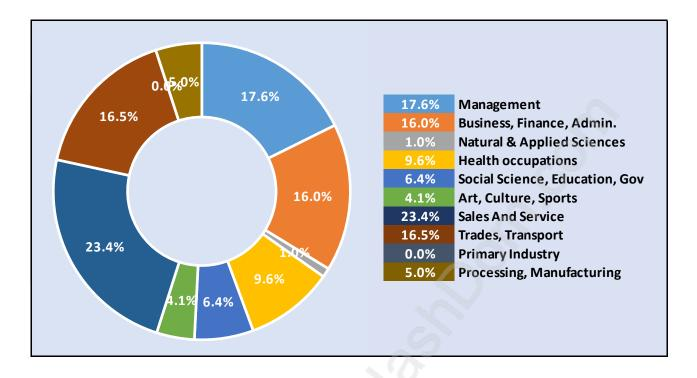


Dwellings in Mission-West

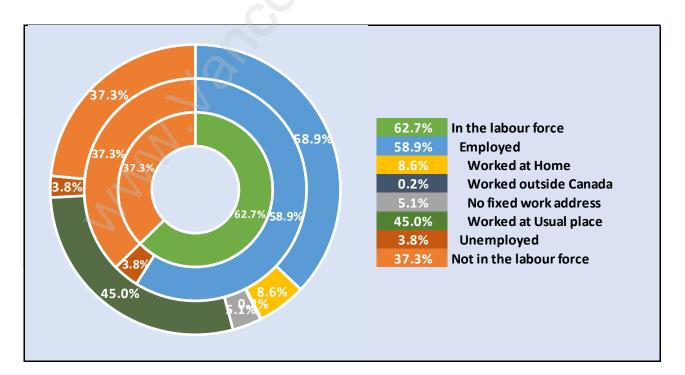


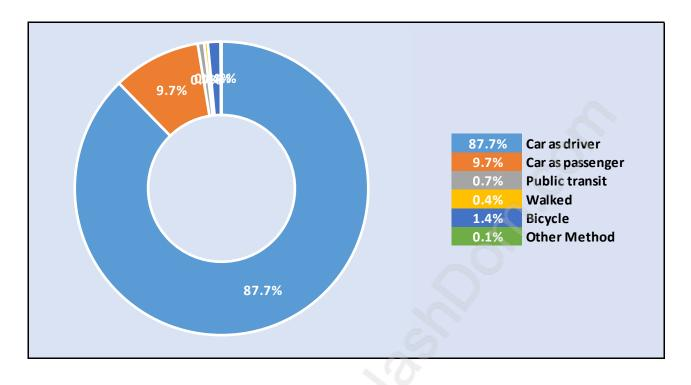
Population Age 15+ in Mission-West





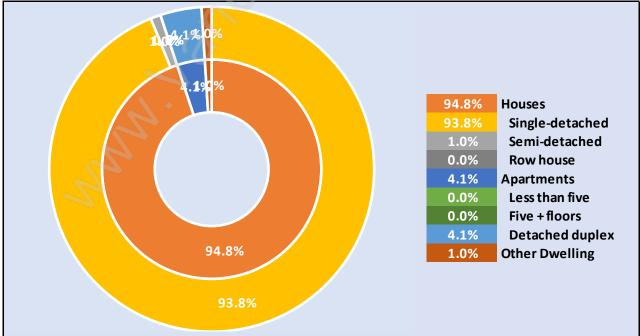
Labour Force Participation in Mission-West



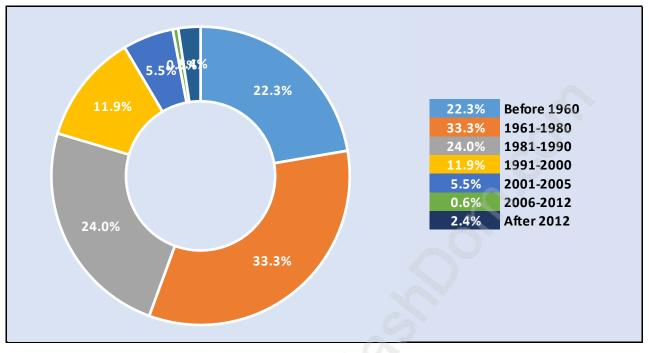


Occupied Dwellings by Structure Type in Mission-West

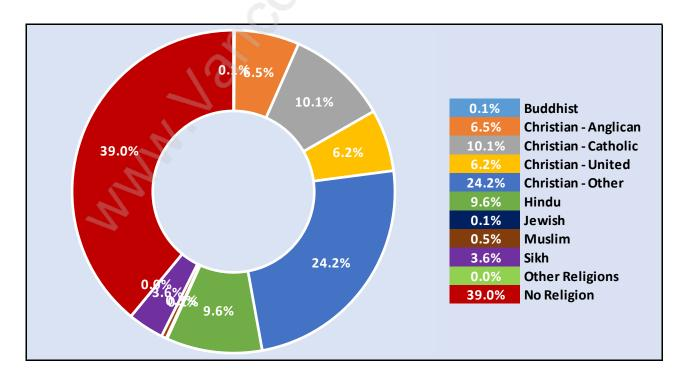




Private Dwellings by Period of Construction in Mission-West Dominant Period of Construction - 1961-1980



Population by Religion in Mission-West



Population by Home Languages in Mission-West

	0%	10%	20%	30%	40%	50%	60%	70%	80%	90%	100%	11 0 %
English											9 <mark>6.3</mark> %	6
Multiple Languages	0	.9%										
Panjabi	0	.5%										
German	0	.5%										
Czech	0.	.3%										
Chinese n.o.s	0.	.2%										
Other Languages	0.	.2%										
Mandarin	0.	.2%										
Korean	0.	2%										
Hungarian	0.	.2%										
Tagalog	0.	1%										
Hindi	0.	1%										
Russian	0.	1%										
Polish	0.	1%										
Ukrainian	0.	1%										
Cantonese	0.	0%										
Vietna mes e	0.	0%										
Tamil	0.	0%										
Spanish	0.	0%										
Urdu	0.	0%										
Bengali	0.	0%										
Gujarati	0.	0%										
Japanese	0.	0%										
Persian	0.	0%										
Portuguese	0.	0%										
Arabic	0.	0%										
French	0.	0%										
Greek	0.	0%										
Italian	0.	0%										
Aboriginal Languages	0.	0%										
Somali	0.	0%										
Turkish	0.	0%										
Serbian	0.	0%										
Creoles	0.	0%										
Croatian	0.	0%										
Romanian	0.	0%										
Dutch	0	0%										