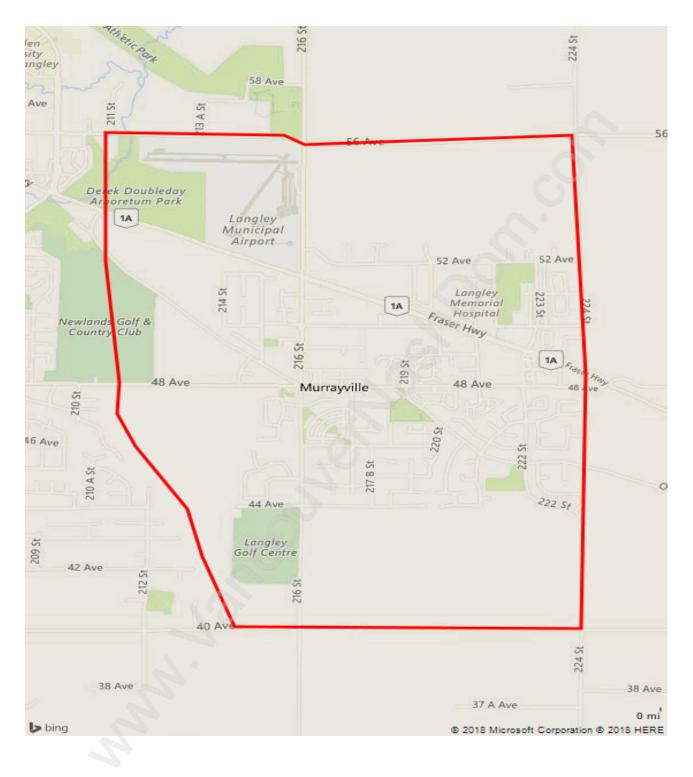
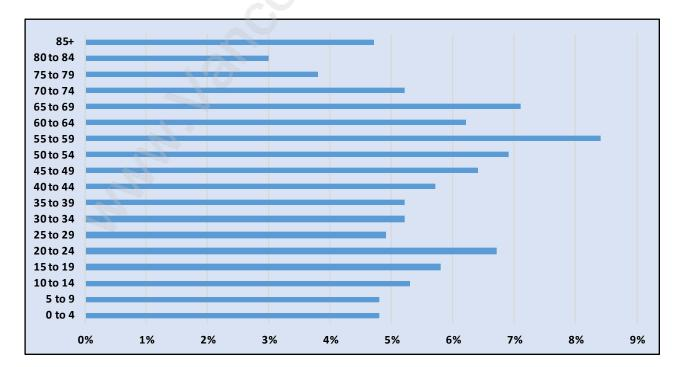
## Murrayville



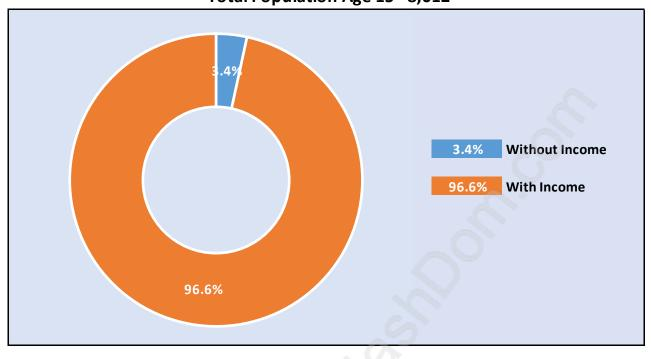
## **Population Trends in Murrayville**



# Population by Age in Murrayville

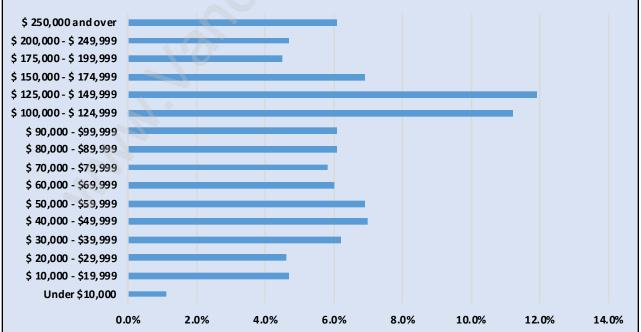


## Population Age 15+ by Income Status in Murrayville Total Population Age 15 - 8,012



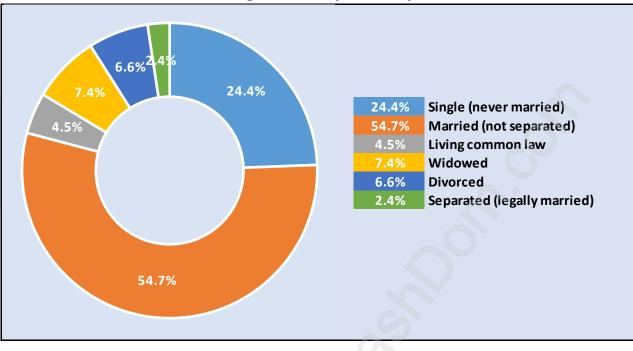
#### Households by Income in Murrayville



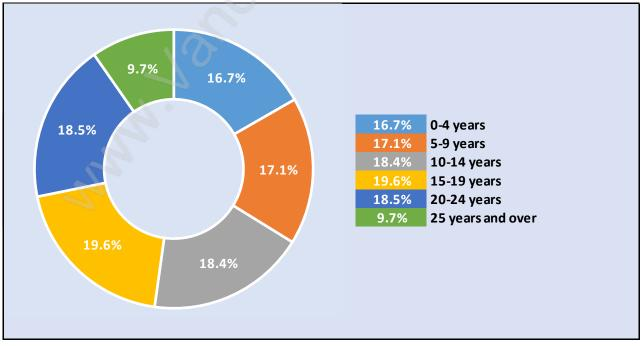


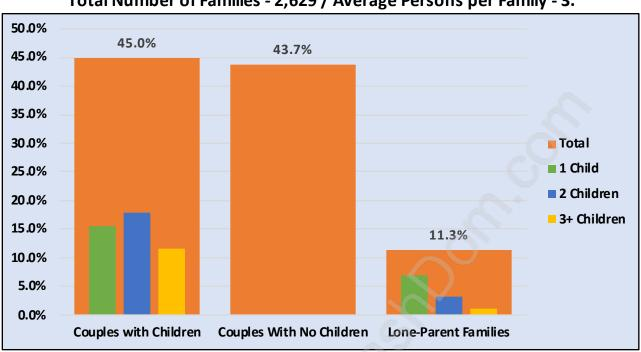
#### **Families in Murrayville**

**Average Persons per Family - 3** 



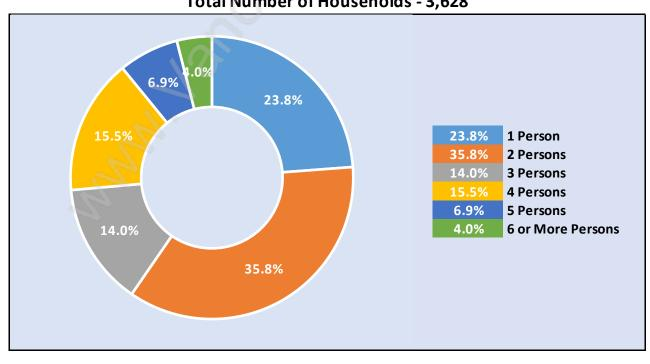
## Children at Home in Murrayville Total Number of Children at Home - 2,778



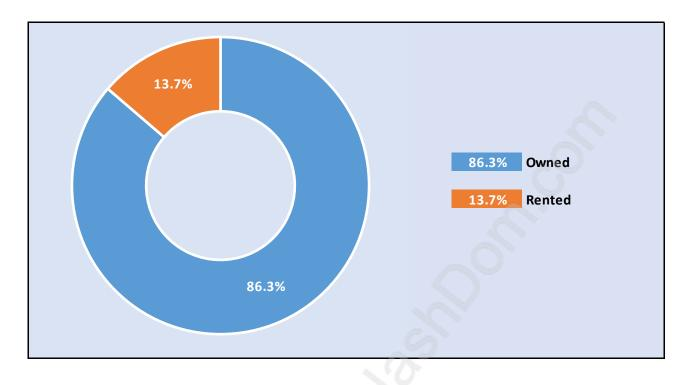


## Family Structure in Murrayville Total Number of Families - 2,629 / Average Persons per Family - 3.

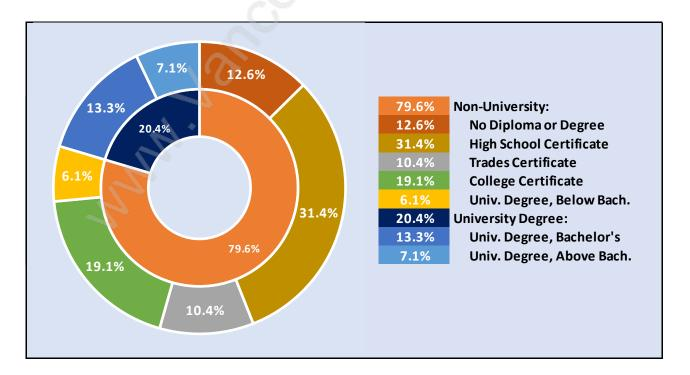
## Households by Household Size in Murrayville Total Number of Households - 3,628

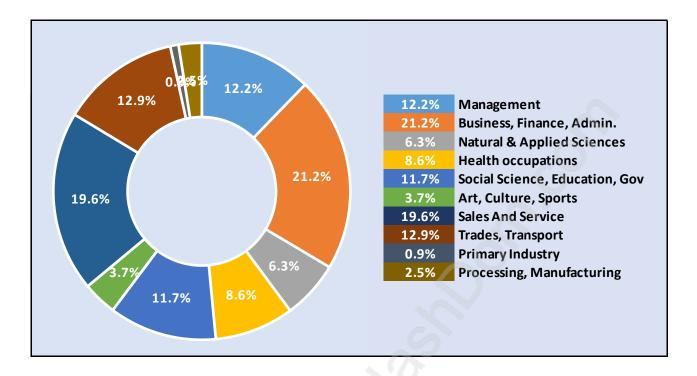


#### **Dwellings in Murrayville**

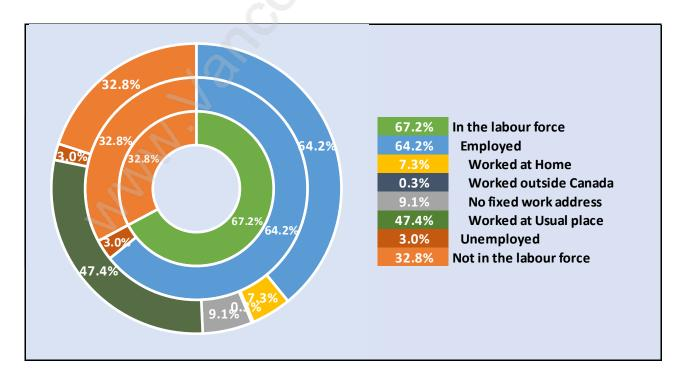


#### Population Age 15+ in Murrayville

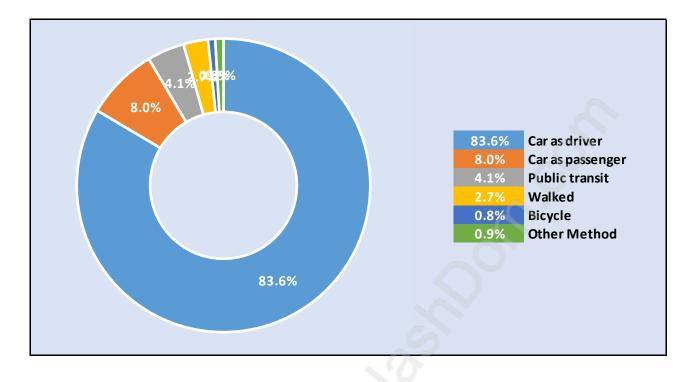




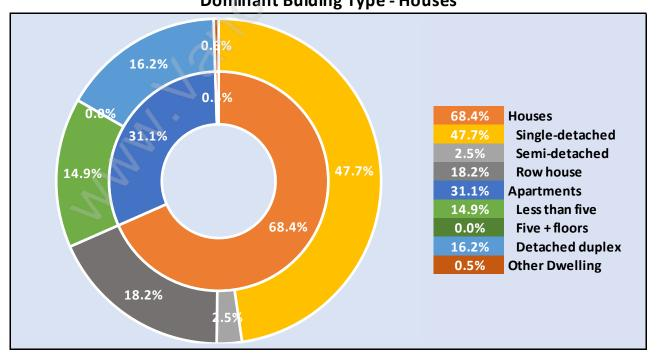
### Labour Force Participation in Murrayville



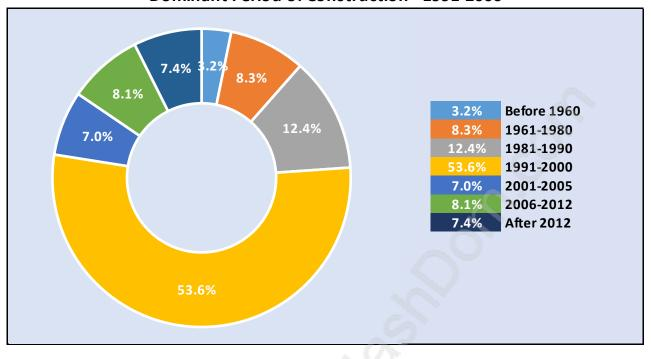
#### Travel To Work in (from) Murrayville



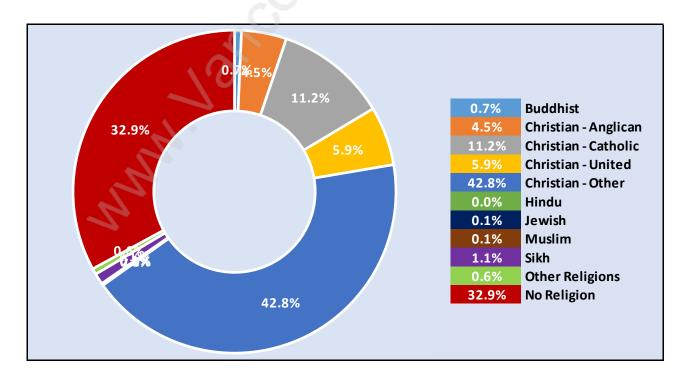
# Occupied Dwellings by Structure Type in Murrayville Dominant Bulding Type - Houses



#### Private Dwellings by Period of Construction in Murrayville Dominant Period of Construction - 1991-2000



### Population by Religion in Murrayville



# Population by Home Languages in Murrayville

(	0% 10%	20%	30%	40%	50%	60%	70%	80%	90%	100%
English										93.7%
Multiple Languages	1.3%									
Mandarin	0.7%									
Korean	0.7%									
Panjabi	0.5%									
Other Languages	0.5%									
Spanish	0.4%									
Tagalog	0.3%									
Chinese n.o.s	0.3%									
Viet na mes e	0.3%									
German	0.2%									
French	0.2%									
Cantonese	0.1%									
Ja panes e	0.1%									
Persian	0.1%									
Portuguese	0.1%									
Arabic	0.1%									
Italian	0.1%									
Serbian	0.1%									
Hungarian	0.1%									
Dutch	0.1%									
Hindi	0.0%									
Tamil	0.0%									
Urdu	0.0%									
Bengali	0.0%									
Gujarati	0.0%									
Greek	0.0%									
Russian	0.0%									
Polish	0.0%									
Aboriginal Languages	0.0%									
Somali	0.0%									
Czech	0.0%									
Turkish	0.0%									
Creoles	0.0%									
Croatian	0.0%									
Romanian	0.0%									
Ukrainian	0.0%									