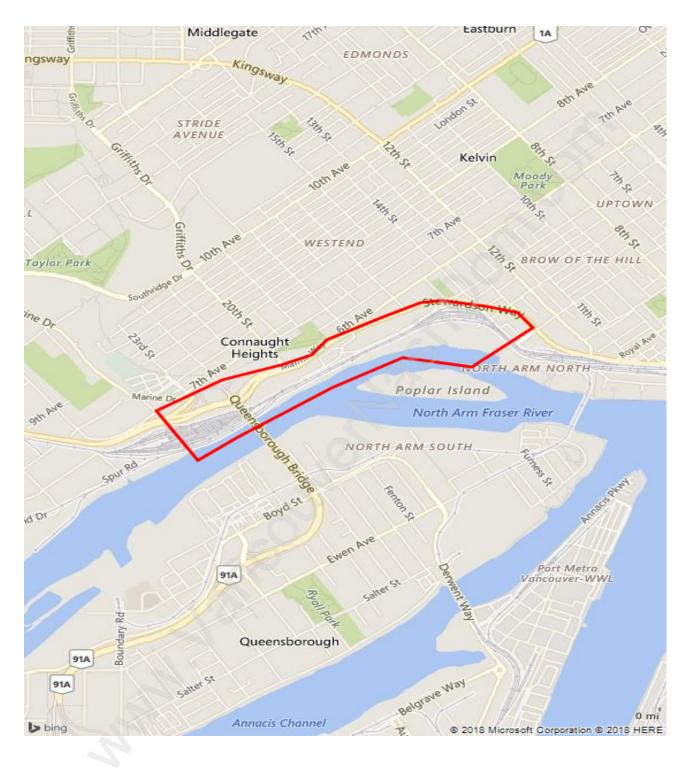
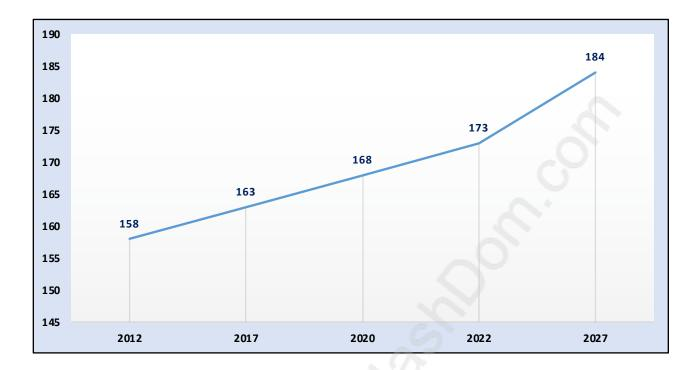
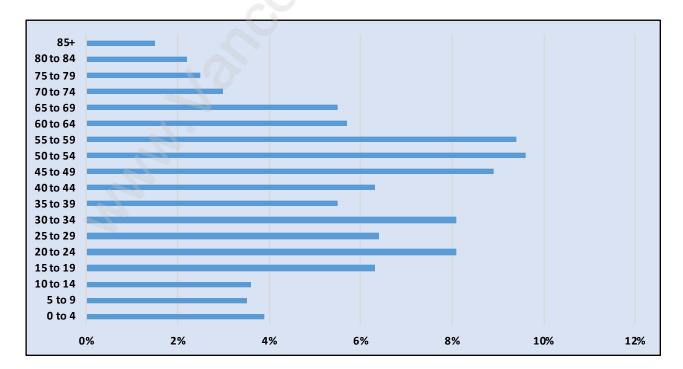
North Arm

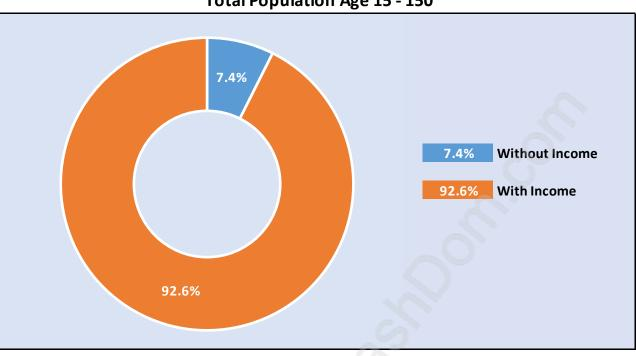




Population Trends in North Arm

Population by Age in North Arm

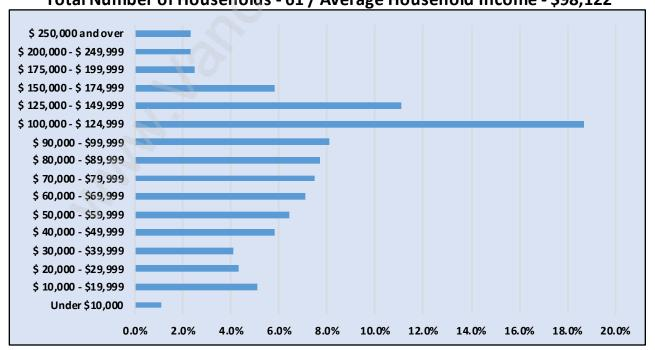




Population Age 15+ by Income Status in North Arm

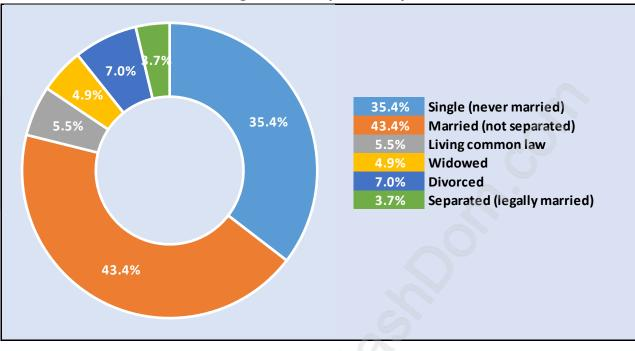
Total Population Age 15 - 150

Households by Income in North Arm Total Number of Households - 61 / Average Household Income - \$98,122

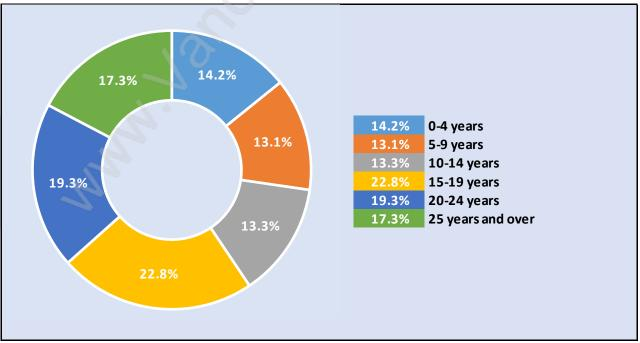


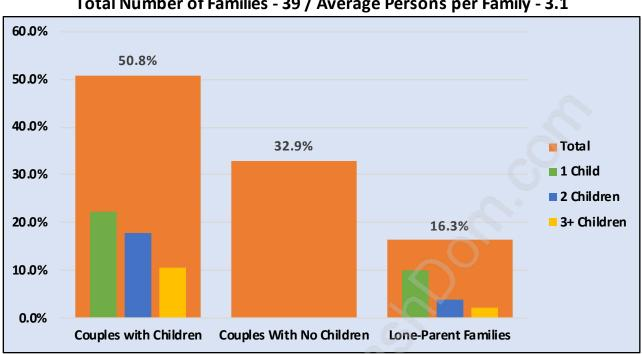
Families in North Arm

Average Persons per Family - 3.1



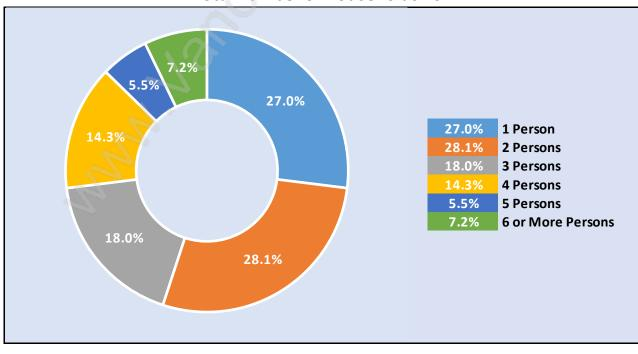
Children at Home in North Arm Total Number of Children at Home - 45



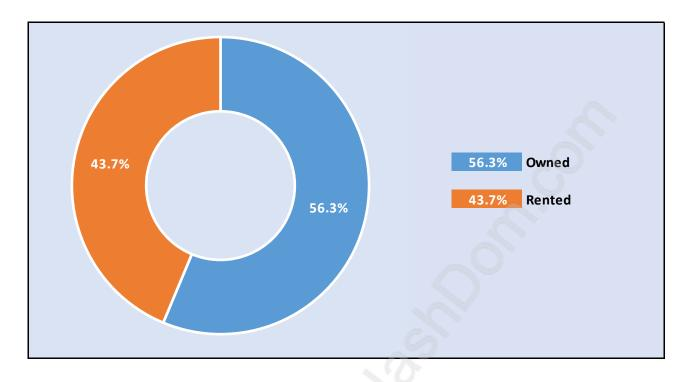


Family Structure in North Arm Total Number of Families - 39 / Average Persons per Family - 3.1

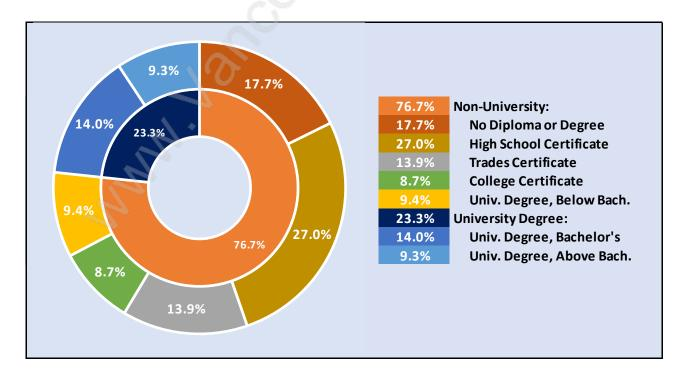
Households by Household Size in North Arm Total Number of Households - 61

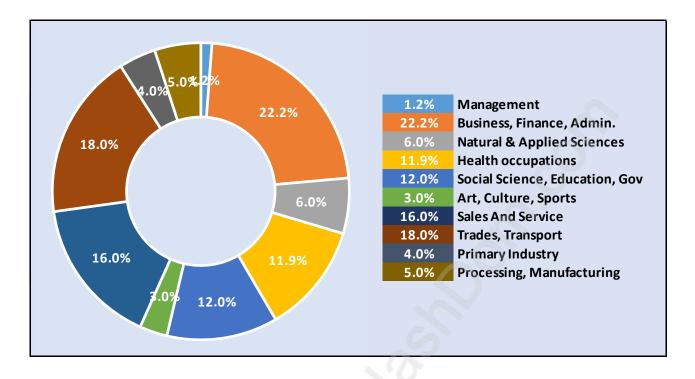


Dwellings in North Arm

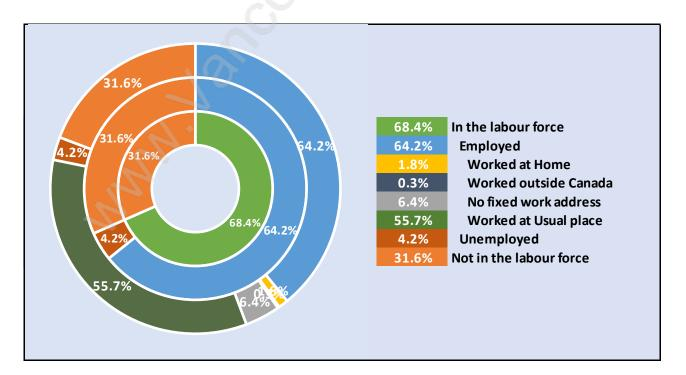


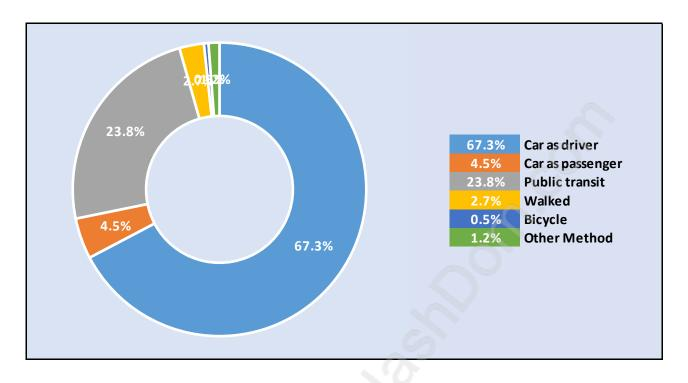
Population Age 15+ in North Arm



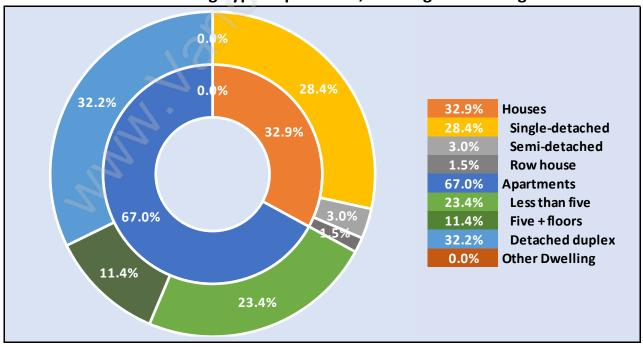


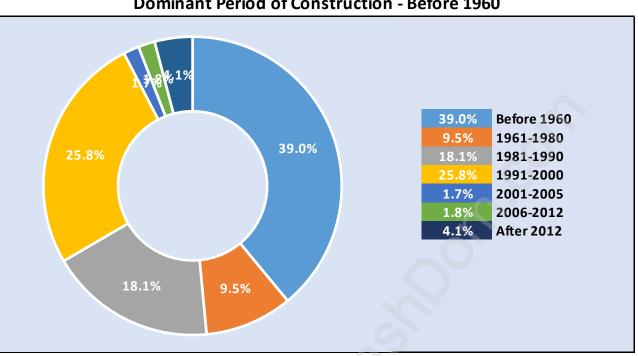
Labour Force Participation in North Arm





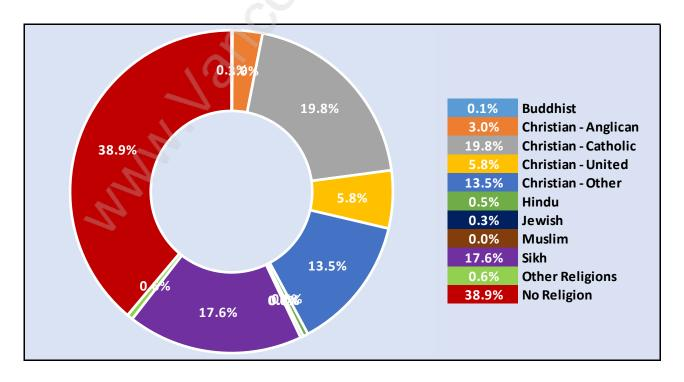
Occupied Dwellings by Structure Type in North Arm Dominant Bulding Type - Apartment, building low and high rise





Private Dwellings by Period of Construction in North Arm Dominant Period of Construction - Before 1960

Population by Religion in North Arm



Population by Home Languages in North Arm

	0%	10%	20%	30%	40%	50%	60%	70%
English								66.0%
Panjabi		10.1	.%					
Multiple Languages		8.6%						
Tagalog		4.6%						
Other Languages	2.0	%						
Mandarin	1.6	%						
Chinese n.o.s	1.19	6						
Russian	1.19	6						
Cantonese	0.6%	6						
Spanish	0.6%	/ D						
Serbian	0.6%	/ D						
Japanese	0.5%	6						
Romanian	0.5%							
French	0.4%							
Croatian	0.4%							
Korean	0.3%							
Hungarian	0.3%							
Hindi	0.2%							
Arabic	0.2%							
Ukrainian	0.2%							
Gujarati	0.1%							
Polish	0.1%							
Vietnamese	0.0%							
Tamil	0.0%							
Urdu	0.0%							
Bengali	0.0%							
German Persian	0.0%							
	0.0%							
Portuguese Greek	0.0%							
Italian	0.0%							
Aboriginal Languages	0.0%							
Abonginai Languages Somali	0.0%							
Czech	0.0%							
Turkish	0.0%							
Creoles	0.0%							
Dutch	0.0%							
	0.070							