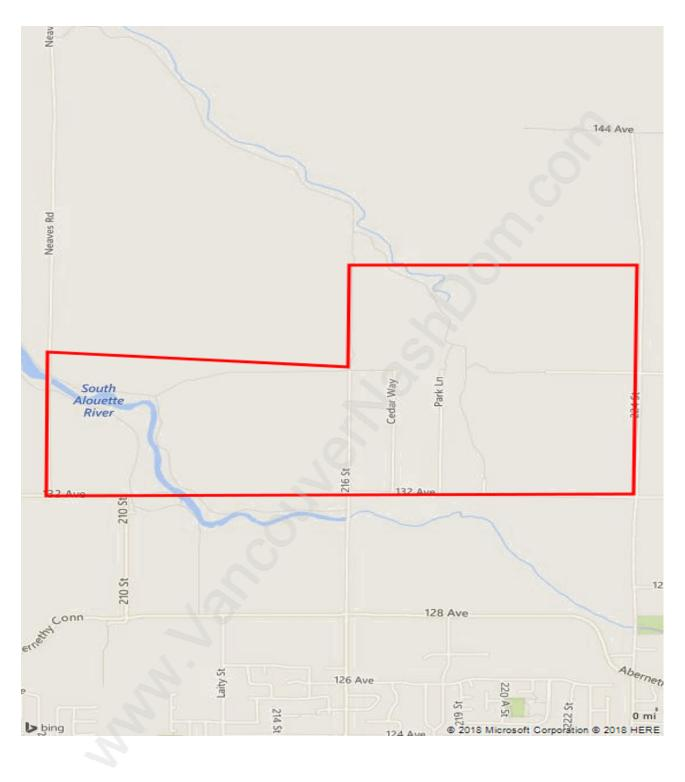
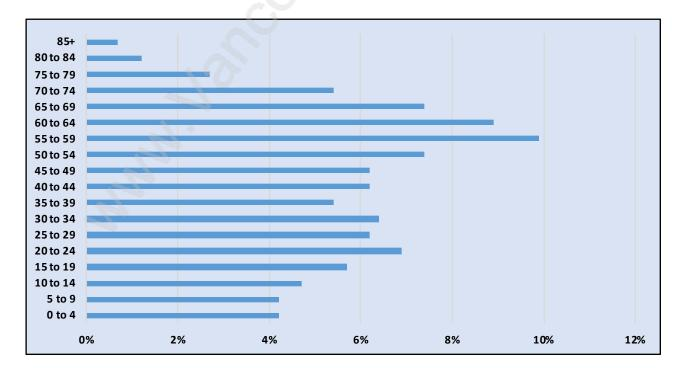
## North Maple Ridge

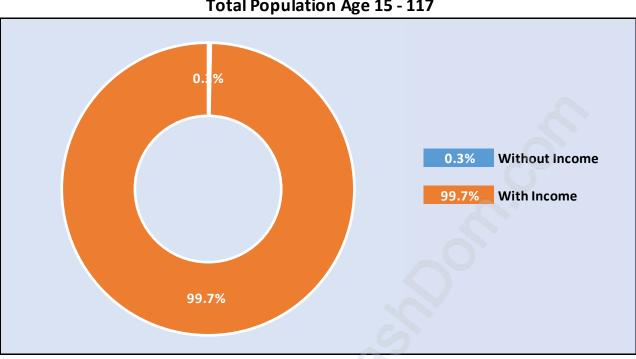




## Population Trends in North Maple Ridge

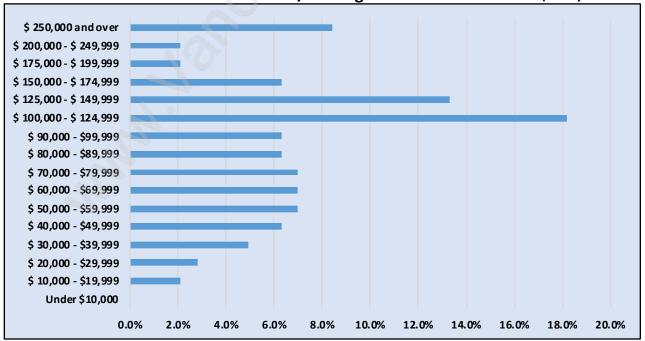
## Population by Age in North Maple Ridge





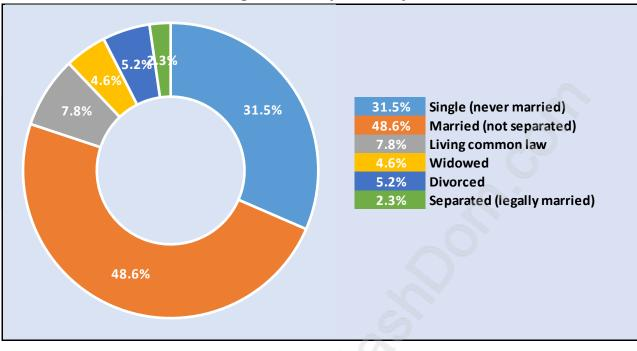
## Population Age 15+ by Income Status in North Maple Ridge Total Population Age 15 - 117

# Households by Income in North Maple Ridge Total Number of Households - 48 / Average Household Income - \$125,754

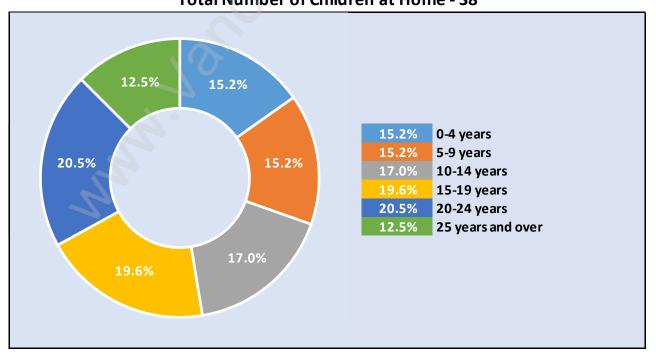


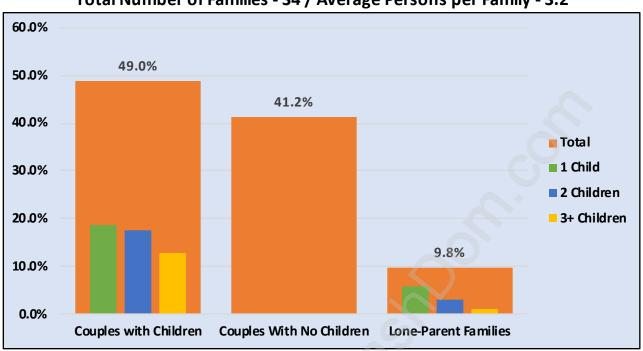
#### Families in North Maple Ridge

Average Persons per Family - 3.2



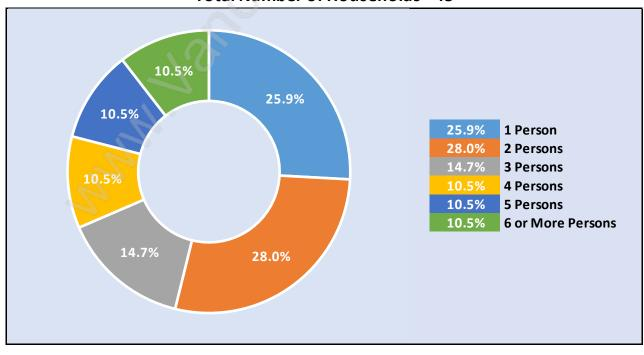
## Children at Home in North Maple Ridge Total Number of Children at Home - 38

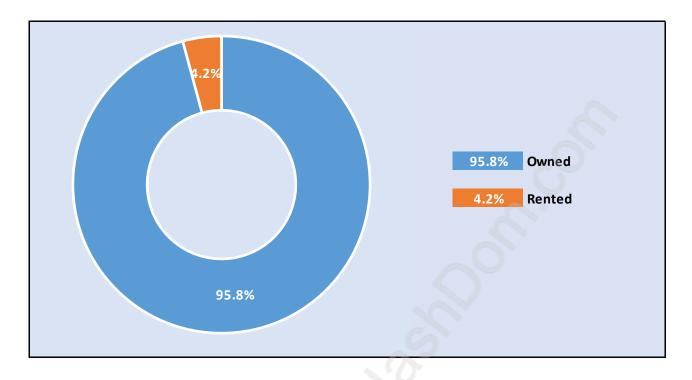




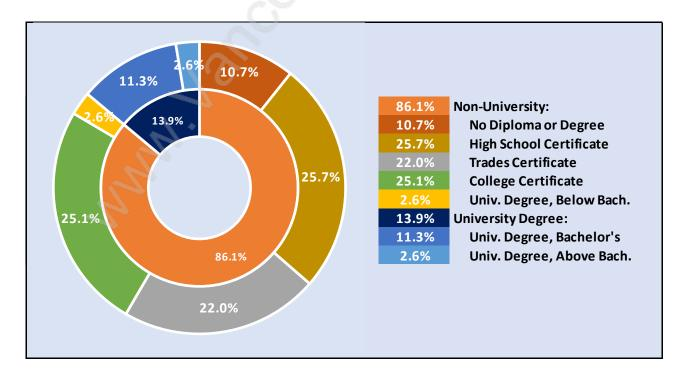
### Family Structure in North Maple Ridge Total Number of Families - 34 / Average Persons per Family - 3.2

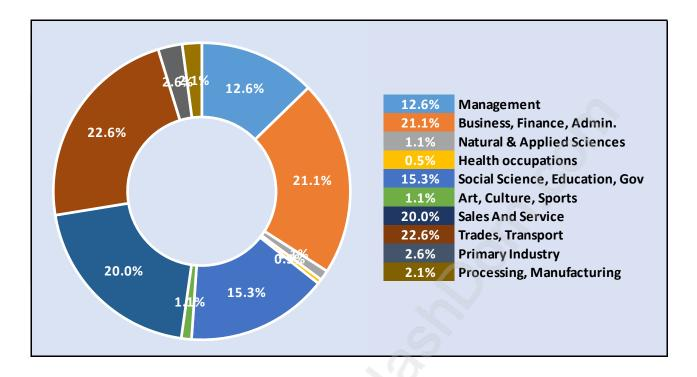
### Households by Household Size in North Maple Ridge Total Number of Households - 48



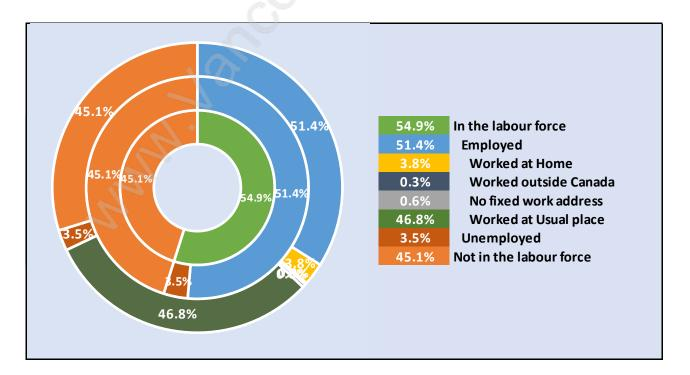


## Population Age 15+ in North Maple Ridge

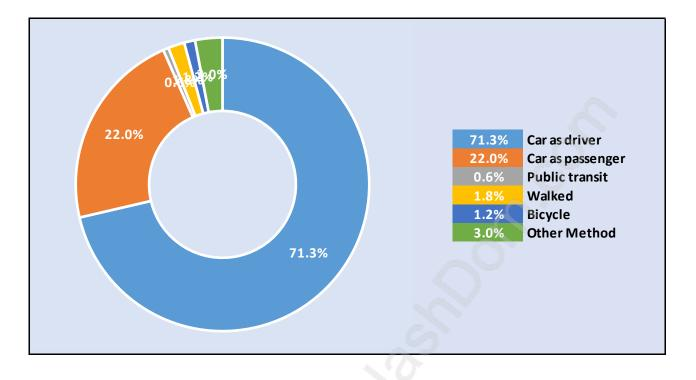




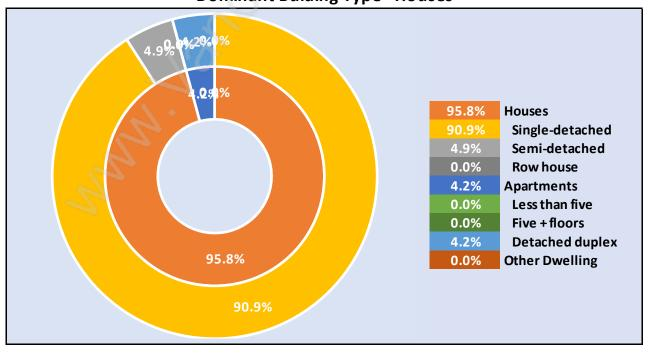
#### Labour Force Participation in North Maple Ridge



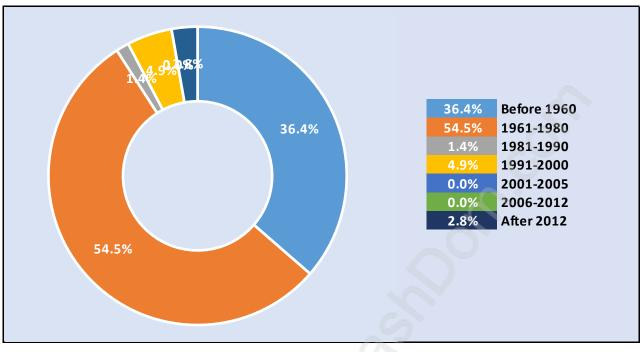
#### Travel To Work in (from) North Maple Ridge



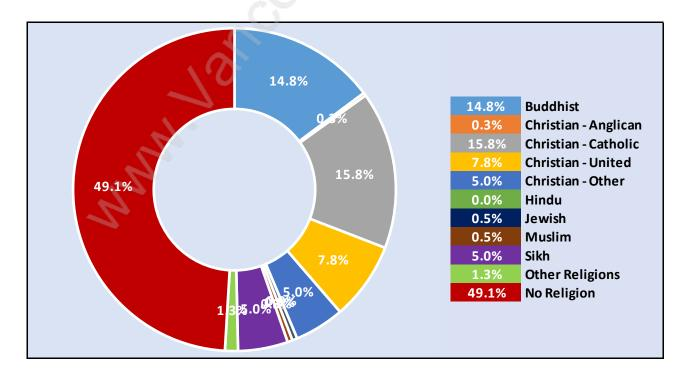
# Occupied Dwellings by Structure Type in North Maple Ridge Dominant Bulding Type - Houses



### Private Dwellings by Period of Construction in North Maple Ridge Dominant Period of Construction - 1961-1980



## Population by Religion in North Maple Ridge



# Population by Home Languages in North Maple Ridge

	0%	10%	20%	30%	40%	50%	<b>60</b> %	<b>70%</b>	80%	<b>90%</b>	100%
English										89	.7%
Panjabi		5.3%									
Korean	1.	3%									
Multiple Languages	1.0	0%									
Chinese n.o.s	0.8	3%									
Cantonese	0.5	5%									
Other Languages	0.5	5%									
Tagalog	0.3	%									
Spanish	0.3	%									
Persian	0.3	%									
French	0.3	%									
Vietnamese	0.0	%									
Mandarin	0.0	%									
Hindi	0.0	%									
Tamil	0.0	%									
Urdu	0.0	%									
Bengali	0.0	%									
Gujarati	0.0	%									
German	0.0	%									
Japanese	0.0	%									
Portuguese	0.0	%									
Arabic	0.0	%									
Greek	0.0	%									
Russian	0.0	%									
Polish	0.0	%									
Italian	0.0	%									
Aboriginal Languages	0.0	%									
Somali	0.0	%									
Czech	0.0	%									
Turkish	0.0	%									
Serbian	0.0	%									
Creoles	0.0	%									
Croatian	0.0	%									
Hungarian	0.0	%									
Romanian	0.0	%									
Dutch	0.0	%									
Ukrainian	0.0	%									