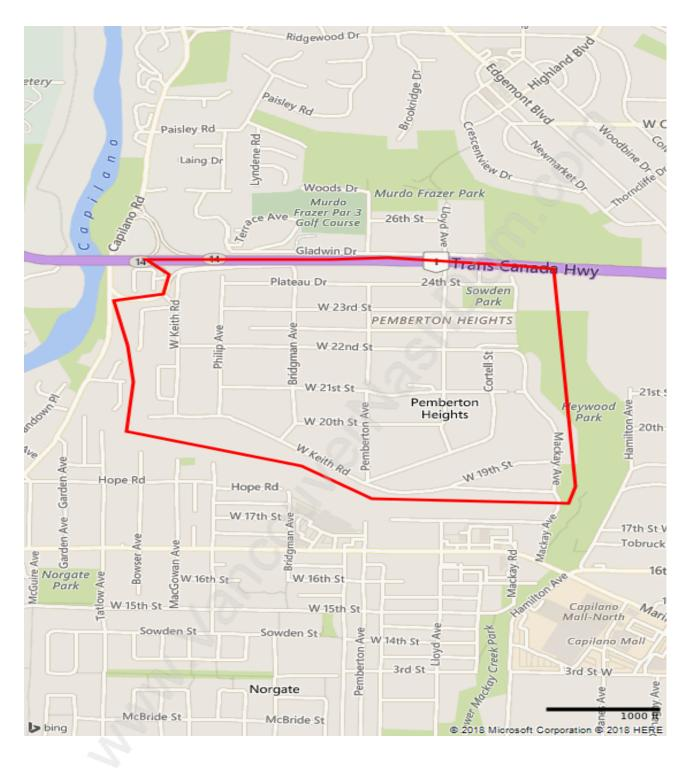
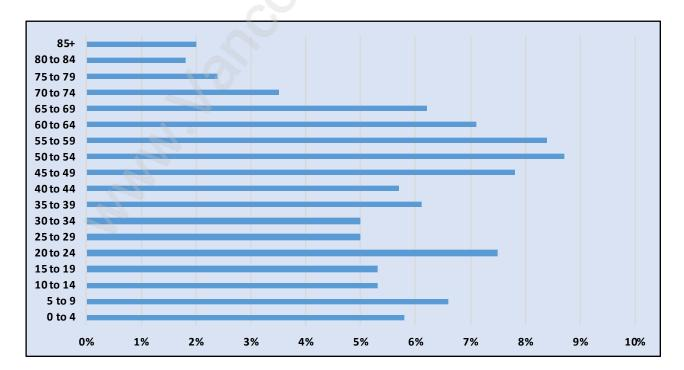
Pemberton Heights

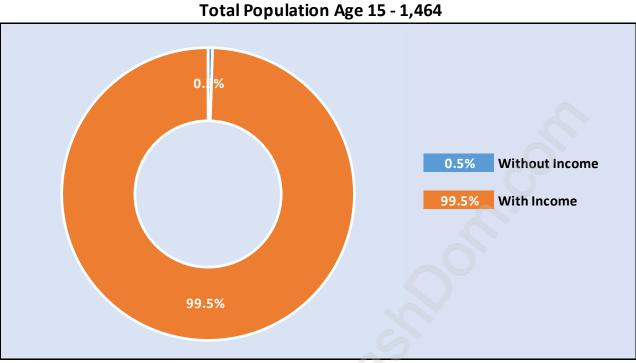




Population Trends in Pemberton Heights

Population by Age in Pemberton Heights

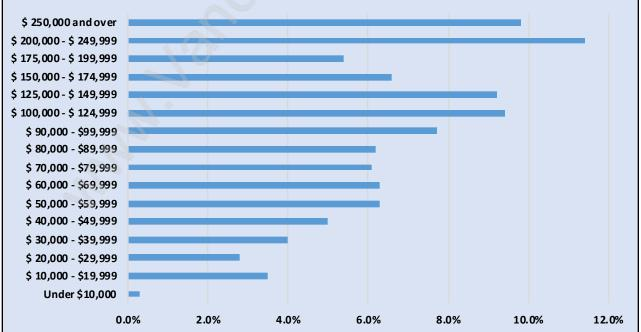




Population Age 15+ by Income Status in Pemberton Heights Total Population Age 15 - 1.464

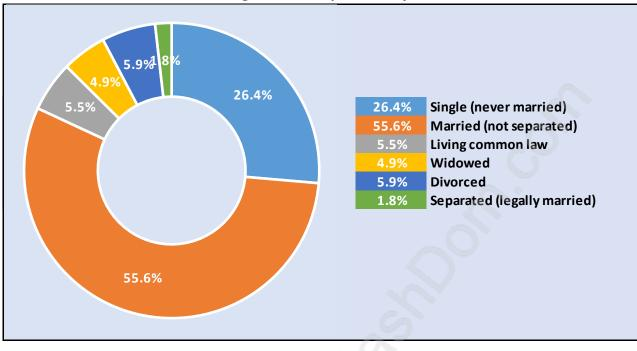
Households by Income in Pemberton Heights



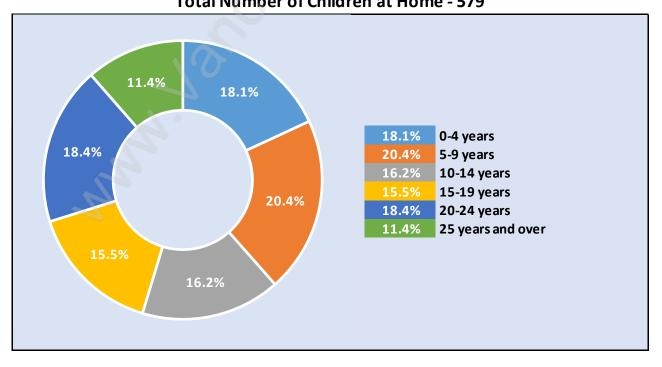


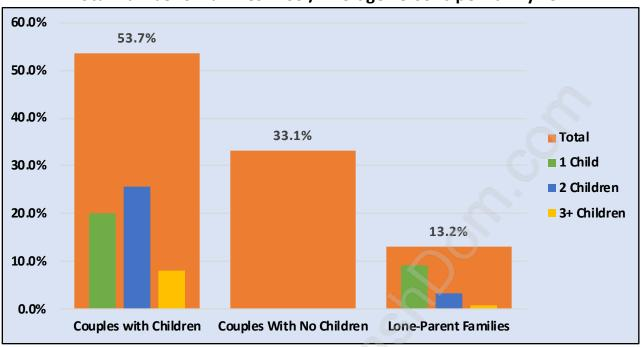
Families in Pemberton Heights

Average Persons per Family - 3.1



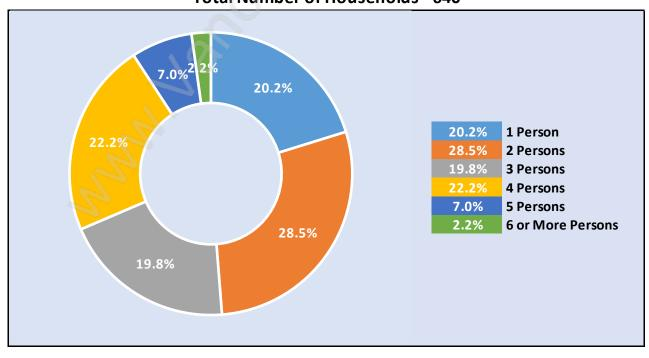
Children at Home in Pemberton Heights Total Number of Children at Home - 579

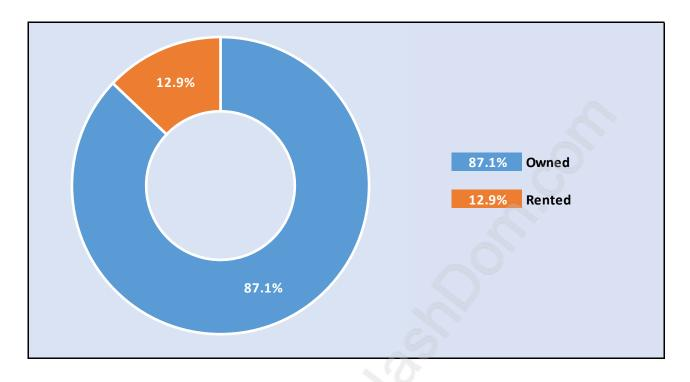




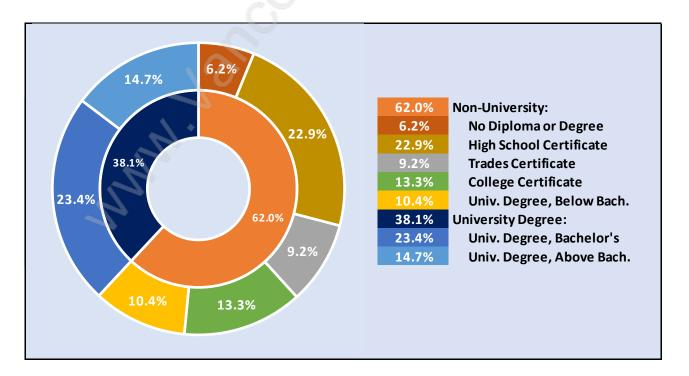
Family Structure in Pemberton Heights Total Number of Families - 499 / Average Persons per Family - 3.1

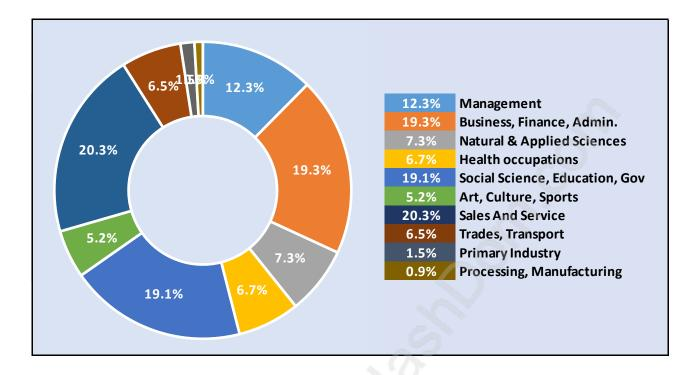
Households by Household Size in Pemberton Heights Total Number of Households - 640



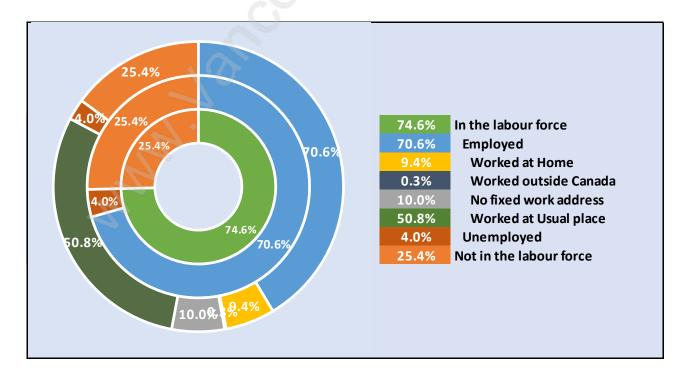


Population Age 15+ in Pemberton Heights

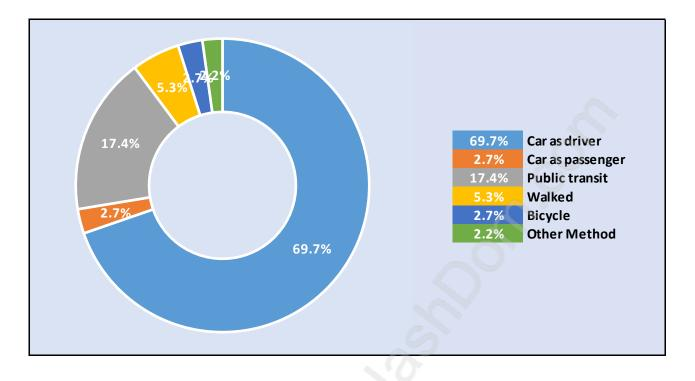




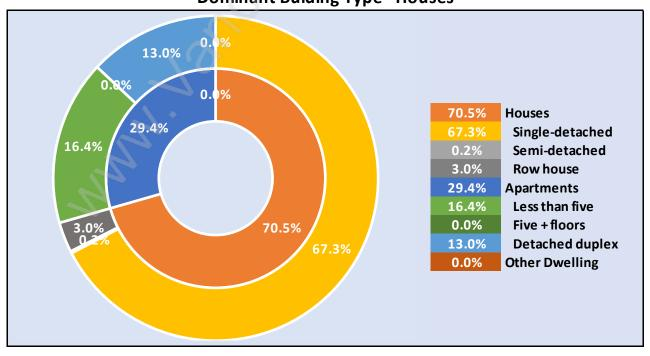
Labour Force Participation in Pemberton Heights



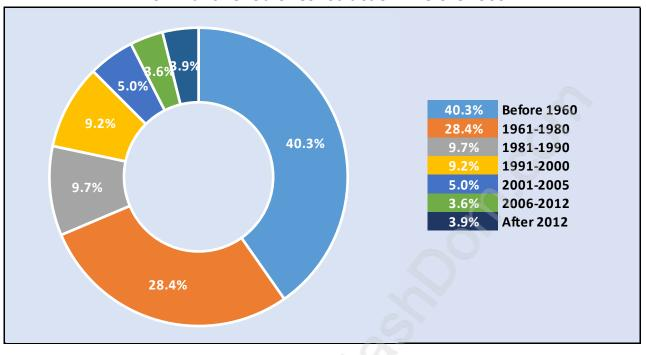
Travel To Work in (from) Pemberton Heights



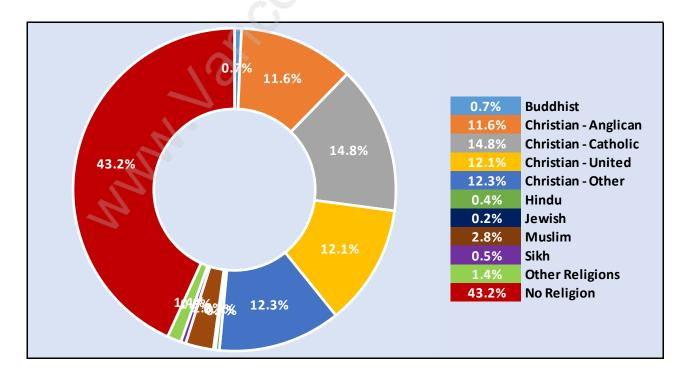
Occupied Dwellings by Structure Type in Pemberton Heights Dominant Bulding Type - Houses



Private Dwellings by Period of Construction in Pemberton Heights Dominant Period of Construction - Before 1960



Population by Religion in Pemberton Heights



Population by Home Languages in Pemberton Heights

	0% 10%	20%	30%	40%	50%	60%	70%	80%	90%
English									84.5%
Persian	5.3%	,							
Multiple Languages	3.7%								
Korean	1.6%								
Other Languages	0.8%								
French	0.7%								
Spanish	0.6%								
Mandarin	0.4%								
Cantonese	0.3%								
Chinese n.o.s	0.3%								
Japanese	0.3%								
Polish	0.3%								
Tagalog	0.2%								
Gujarati	0.2%								
Panjabi	0.1%								
Hindi	0.1%								
German	0.1%								
Portuguese	0.1%								
Greek	0.1%								
Russian	0.1%								
Italian	0.1%								
Czech	0.1%								
Hungarian	0.1%								
Vietnamese	0.0%								
Tamil	0.0%								
Urdu	0.0%								
Bengali	0.0%								
Arabic	0.0%								
Aboriginal Languages	0.0%								
Somali	0.0%								
Turkish	0.0%								
Serbian	0.0%								
Creoles	0.0%								
Croatian	0.0%								
Romanian	0.0%								
Dutch	0.0%								
Ukrainian	0.0%								