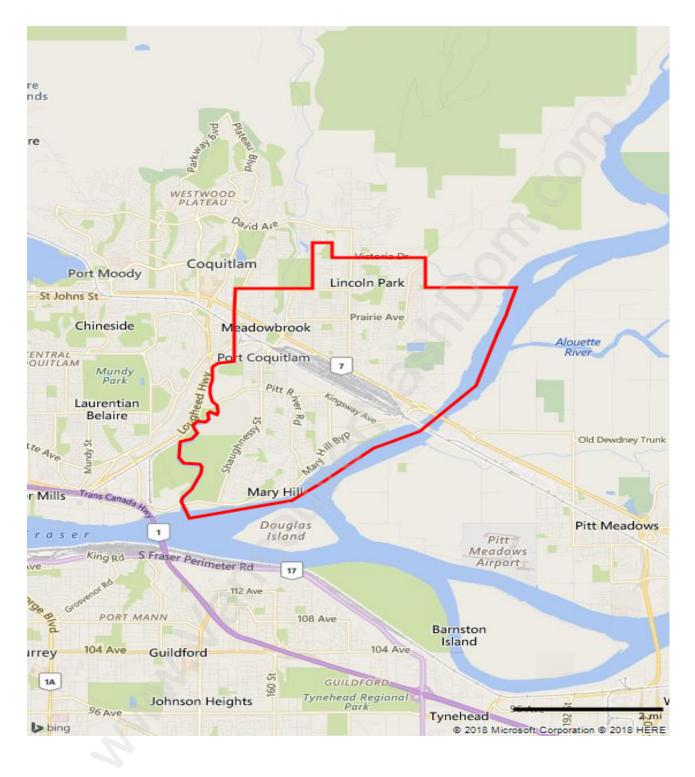
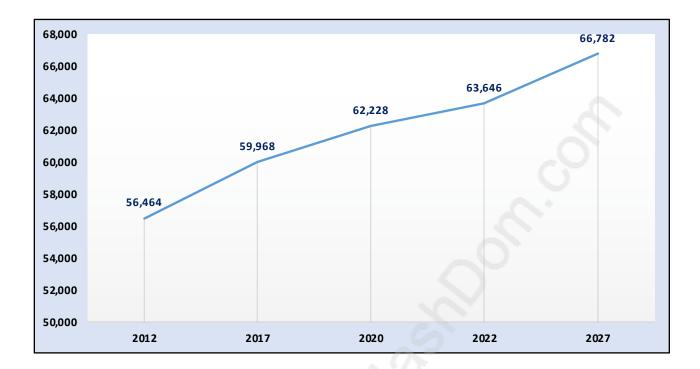
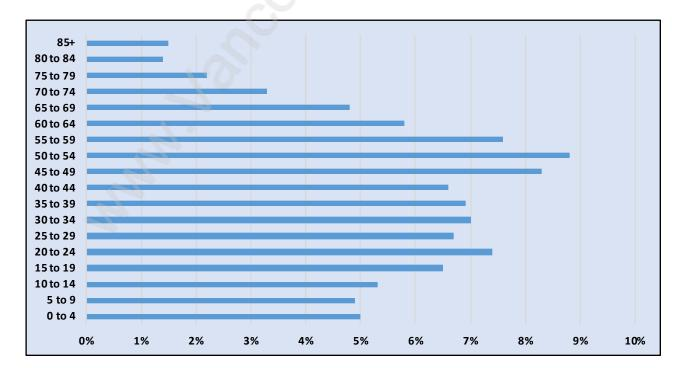
#### **Port Coquitlam**

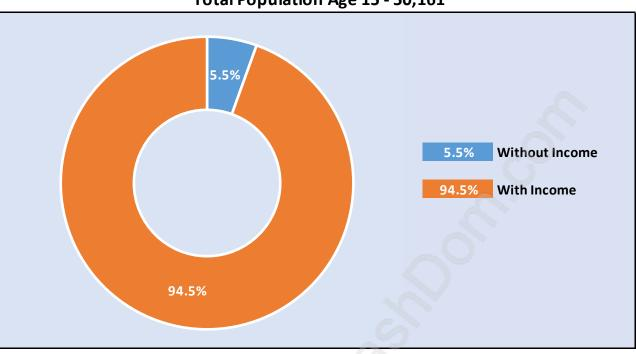




## **Population Trends in Port Coquitlam**

# Population by Age in Port Coquitlam

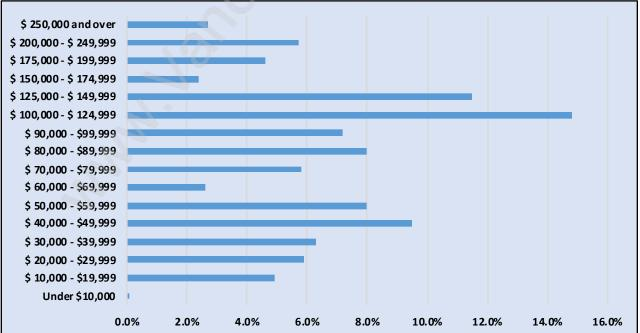




# Population Age 15+ by Income Status in Port Coquitlam Total Population Age 15 - 50,161

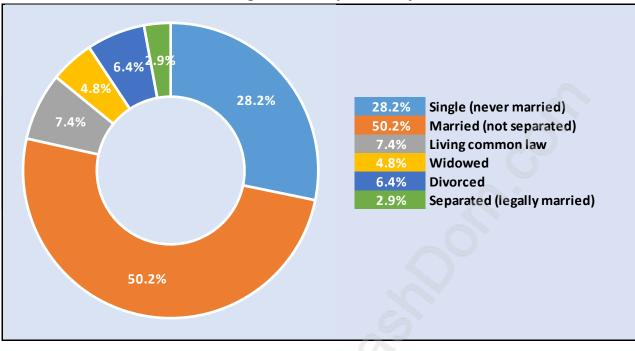
### Households by Income in Port Coquitlam

Total Number of Households - 21,782 / Average Household Income - \$109,257

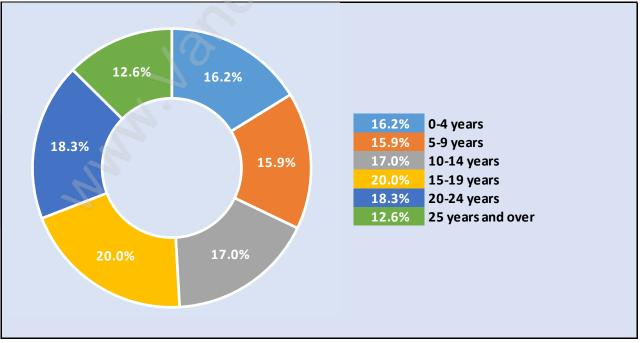


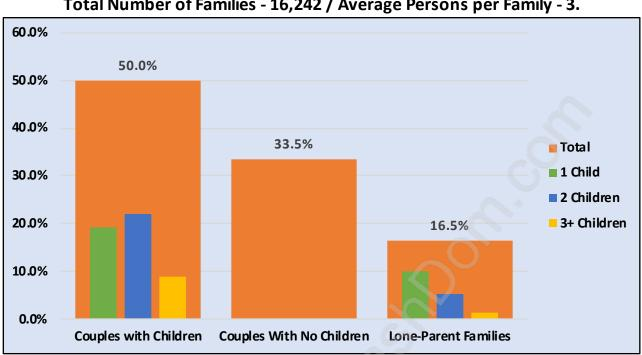
#### **Families in Port Coquitlam**

**Average Persons per Family - 3** 



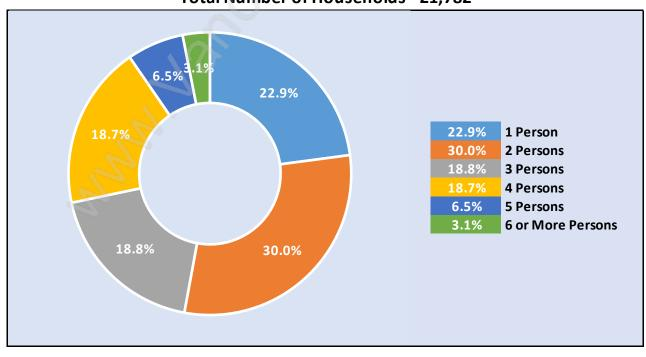
# **Children at Home in Port Coquitlam** Total Number of Children at Home - 18,550



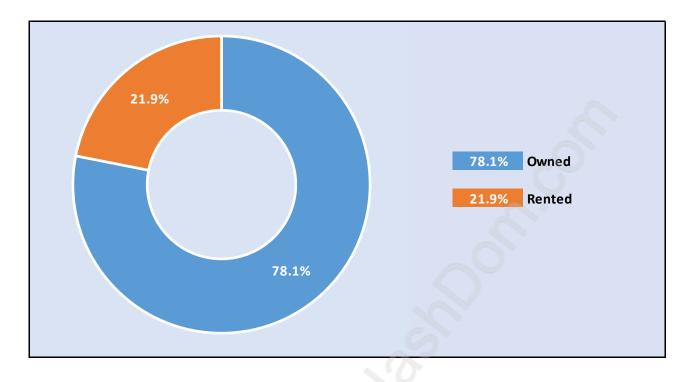


# Family Structure in Port Coquitlam Total Number of Families - 16,242 / Average Persons per Family - 3.

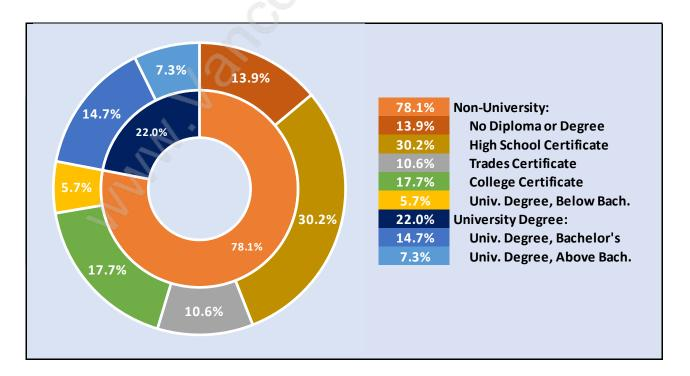
## Households by Household Size in Port Coquitlam Total Number of Households - 21,782

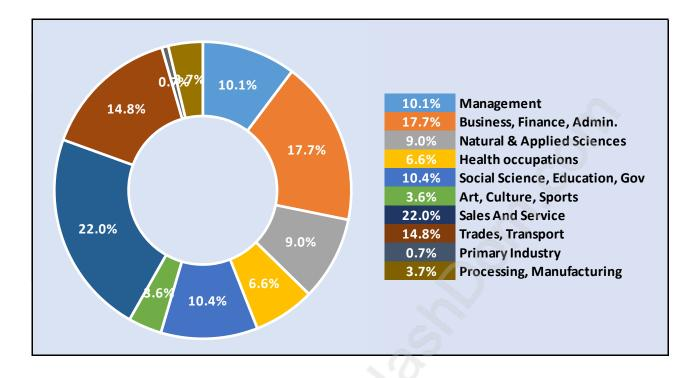


### **Dwellings in Port Coquitlam**

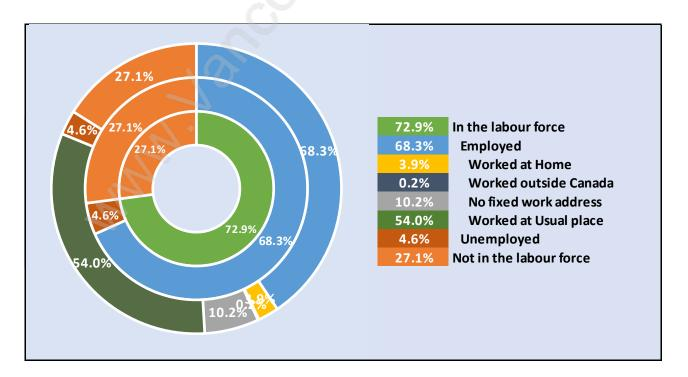


## Population Age 15+ in Port Coquitlam

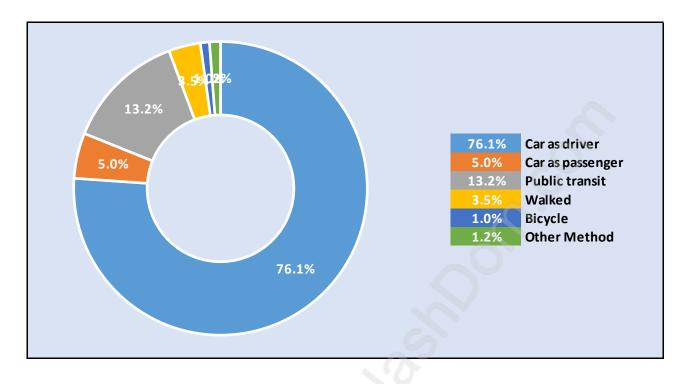




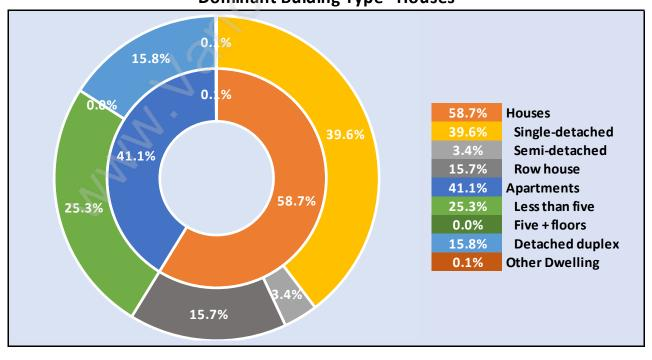
#### Labour Force Participation in Port Coquitlam



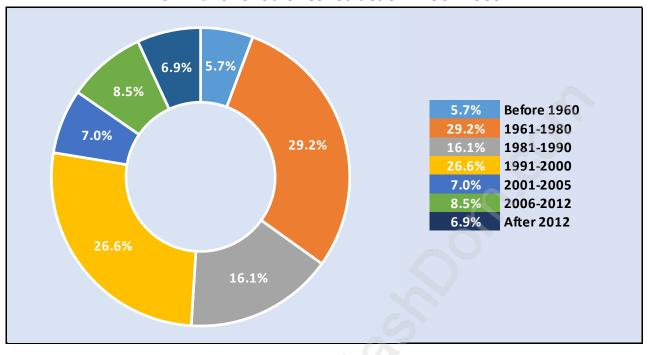
### Travel To Work in (from) Port Coquitlam



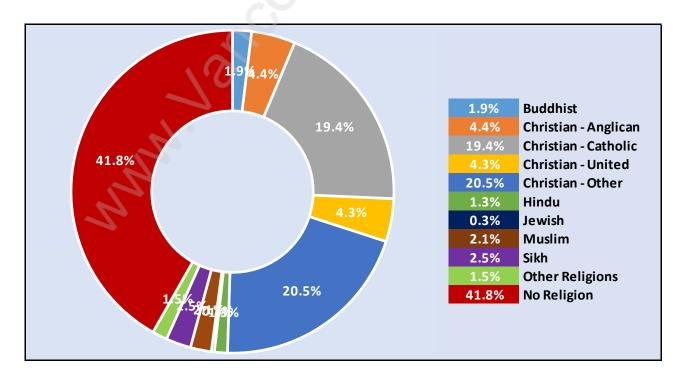
# Occupied Dwellings by Structure Type in Port Coquitlam Dominant Bulding Type - Houses



### Private Dwellings by Period of Construction in Port Coquitlam Dominant Period of Construction - 1961-1980



# Population by Religion in Port Coquitlam



# Population by Home Languages in Port Coquitlam

C	0% 10%	20%	30%	40%	<b>50%</b>	60%	70%	80%	90%
English								79.	4%
Multiple Languages	4.8%								
Cantonese	2.2%								
Korean	1.7%								
Chinese n.o.s	1.3%								
Persian	1.3%								
Mandarin	1.2%								
Panjabi	1.1%								
Other Languages	1.0%								
Polish	0.8%								
Tagalog	0.7%								
Spanish	0.7%								
Russian	0.7%								
Romanian	0.6%								
Hindi	0.3%								
Arabic	0.3%								
French	0.3%								
Vietnamese	0.2%								
Japanese	0.2%								
Urdu	0.1%								
Gujarati	0.1%								
German	0.1%								
Portuguese	0.1%								
Italian	0.1%								
Czech	0.1%								
Serbian	0.1%								
Croatian	0.1%								
Hungarian	0.1%								
Tamil	0.0%								
Bengali	0.0%								
Greek	0.0%								
Aboriginal Languages	0.0%								
Somali	0.0%								
Turkish	0.0%								
Creoles	0.0%								
Dutch	0.0%								
Ukrainian	0.0%								