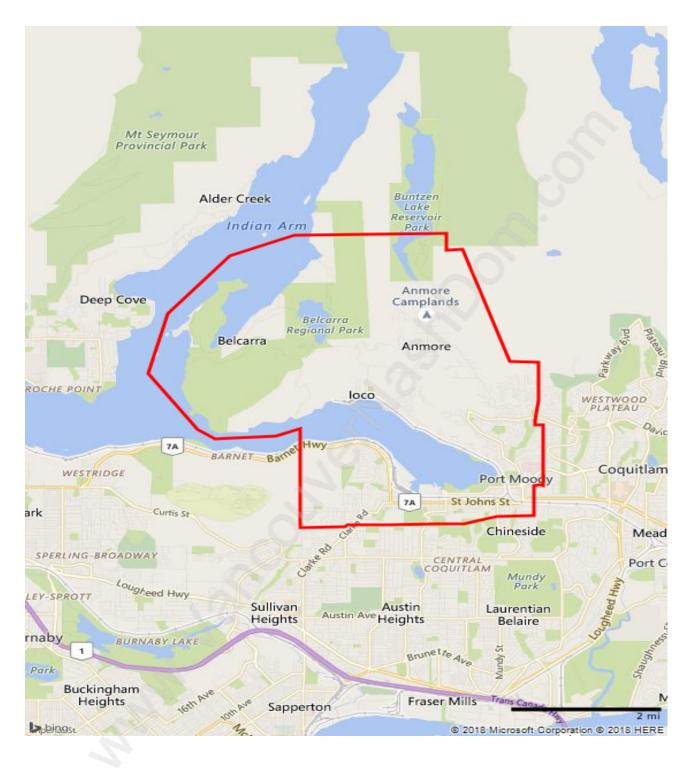
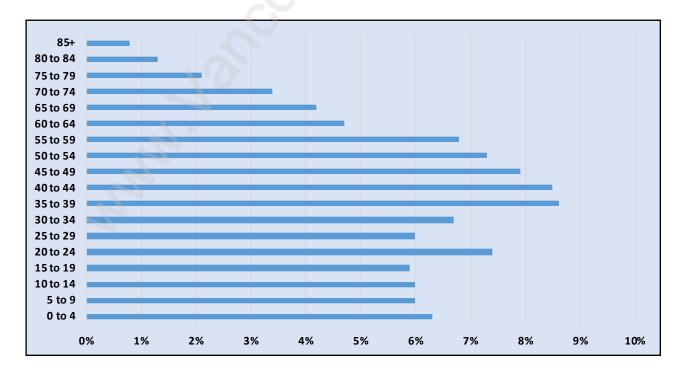
Port Moody

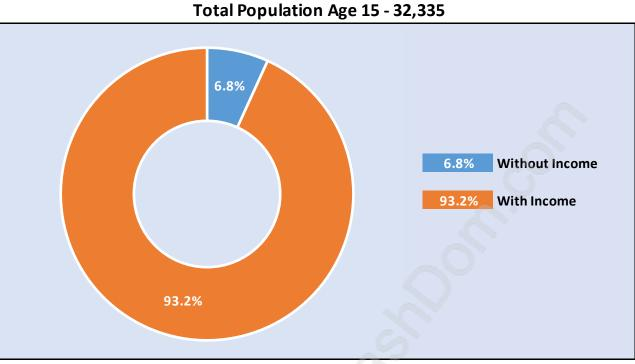




Population Trends in Port Moody

Population by Age in Port Moody

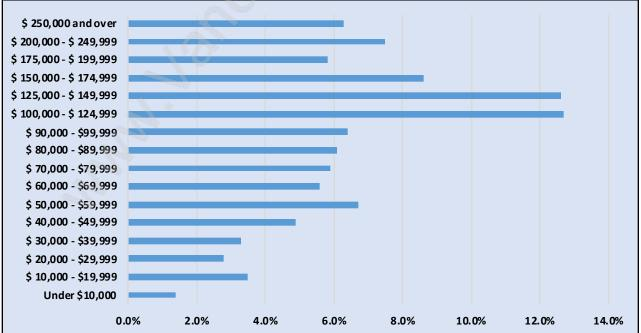




Population Age 15+ by Income Status in Port Moody

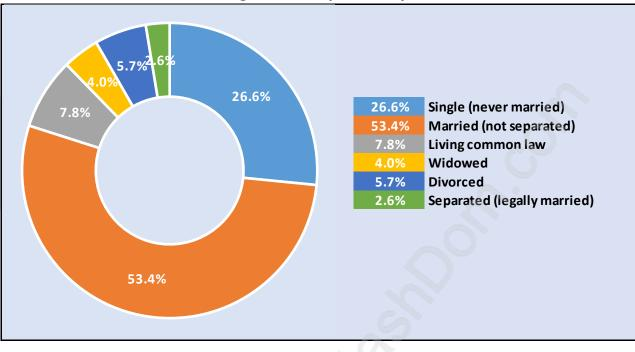
Households by Income in Port Moody



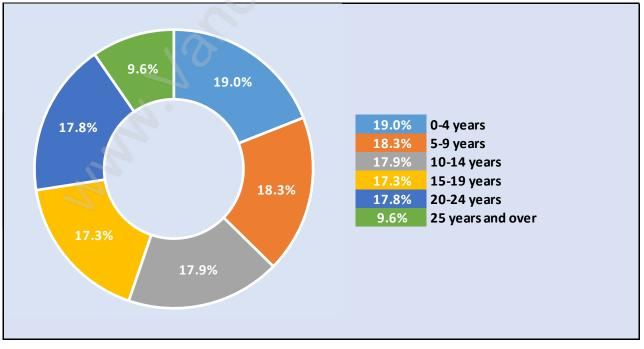


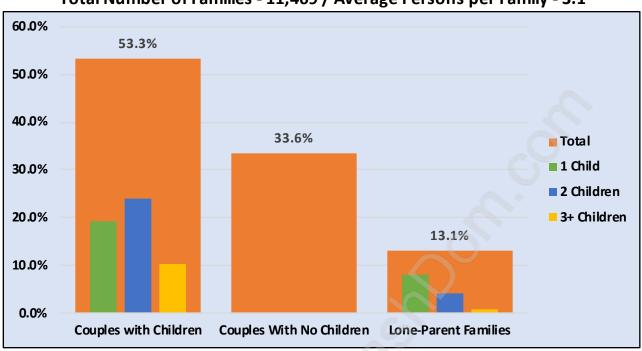
Families in Port Moody

Average Persons per Family - 3.1



Children at Home in Port Moody Total Number of Children at Home - 13,038

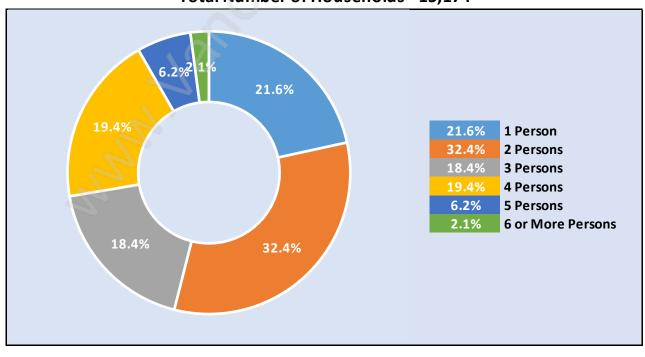




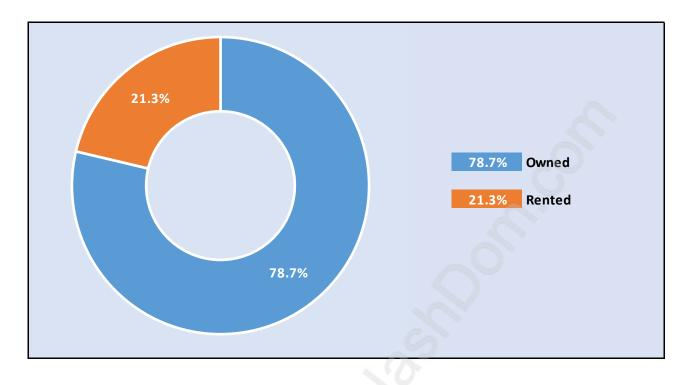
Family Structure in Port Moody

Total Number of Families - 11,469 / Average Persons per Family - 3.1

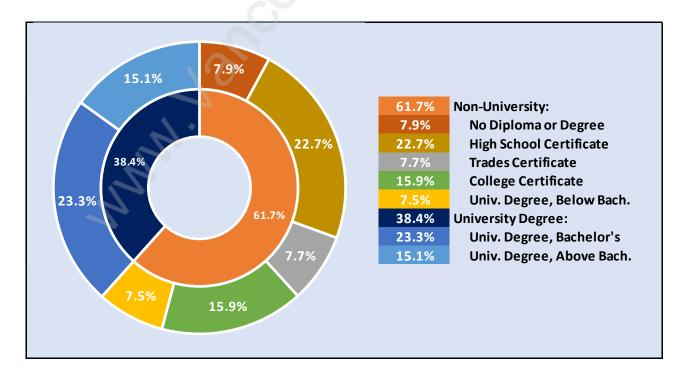
Households by Household Size in Port Moody Total Number of Households - 15,174

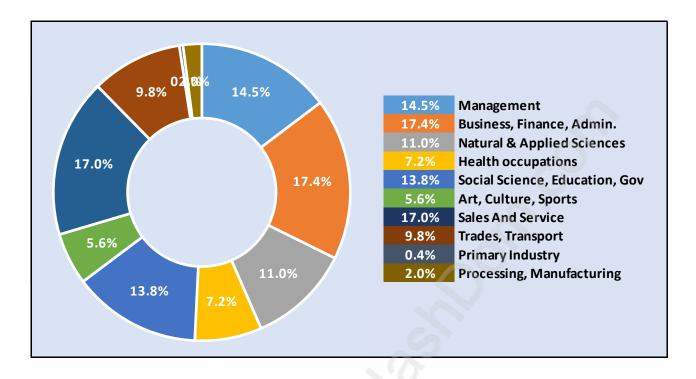


Dwellings in Port Moody

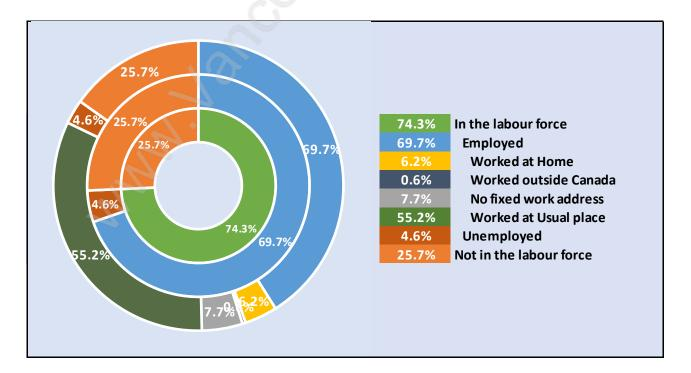


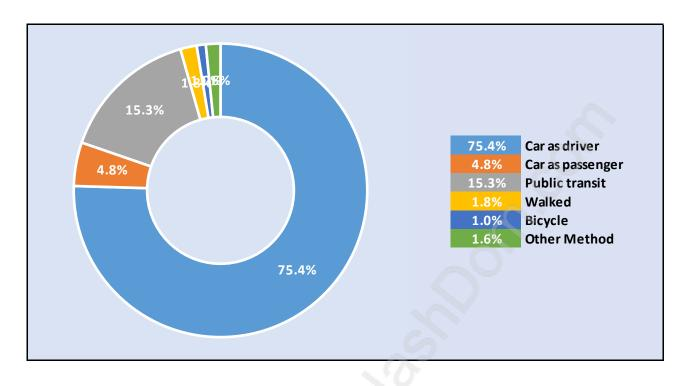
Population Age 15+ in Port Moody



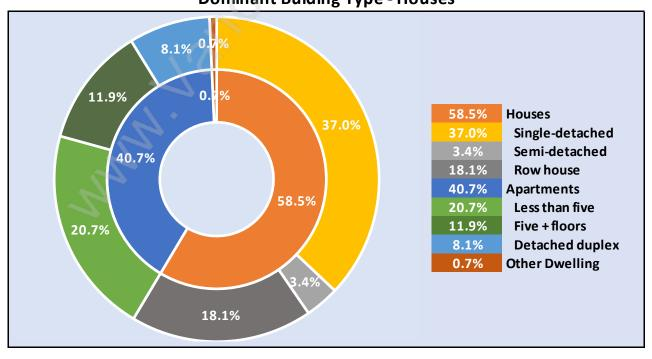


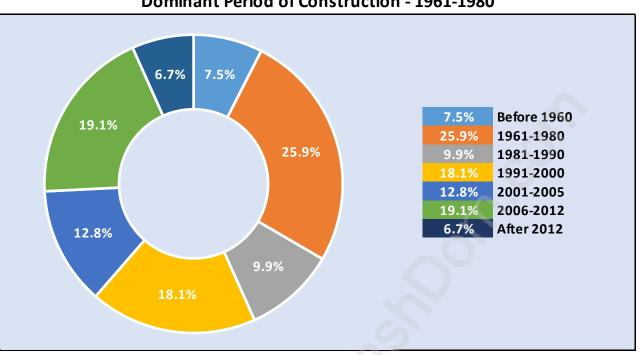
Labour Force Participation in Port Moody





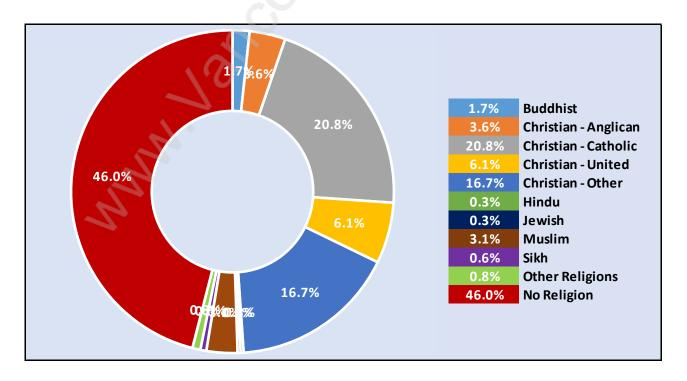
Occupied Dwellings by Structure Type in Port Moody Dominant Bulding Type - Houses





Private Dwellings by Period of Construction in Port Moody Dominant Period of Construction - 1961-1980

Population by Religion in Port Moody



Population by Home Languages in Port Moody

| | 0% 1 | 0% 20% | 30% | 40% | 50% | 60% | 70% | 80% | 90% |
|----------------------|------|--------|-----|-----|-----|-----|-----|-----|-----|
| English | | | | | | | | 80 | .3% |
| Korean | 4. | 5% | | | | | | | |
| Multiple Languages | 3.6 | % | | | | | | | |
| Persian | 1.8% | 5 | | | | | | | |
| Mandarin | 1.3% | | | | | | | | |
| Chinese n.o.s | 1.2% | | | | | | | | |
| Cantonese | 1.1% | | | | | | | | |
| Spanish | 1.1% | | | | | | | | |
| Russian | 1.0% | | | | | | | | |
| Other Languages | 0.8% | | | | | | | | |
| Romanian | 0.5% | | | | | | | | |
| Polish | 0.4% | | | | | | | | |
| Tagalog | 0.3% | | | | | | | | |
| French | 0.3% | | | | | | | | |
| German | 0.2% | | | | | | | | |
| Japanese | 0.2% | | | | | | | | |
| Portuguese | 0.2% | | | | | | | | |
| Serbian | 0.2% | | | | | | | | |
| Panjabi | 0.1% | | | | | | | | |
| Vietnamese | 0.1% | | | | | | | | |
| Gujarati | 0.1% | | | | | | | | |
| Arabic | 0.1% | | | | | | | | |
| Italian | 0.1% | | | | | | | | |
| Czech | 0.1% | | | | | | | | |
| Turkish | 0.1% | | | | | | | | |
| Croatian | 0.1% | | | | | | | | |
| Hungarian | 0.1% | | | | | | | | |
| Dutch | 0.1% | | | | | | | | |
| Hindi | 0.0% | | | | | | | | |
| Tamil | 0.0% | | | | | | | | |
| Urdu | 0.0% | | | | | | | | |
| Bengali | 0.0% | | | | | | | | |
| Greek | 0.0% | | | | | | | | |
| Aboriginal Languages | 0.0% | | | | | | | | |
| Somali | 0.0% | | | | | | | | |
| Creoles | 0.0% | | | | | | | | |
| Ukrainian | 0.0% | | | | | | | | |