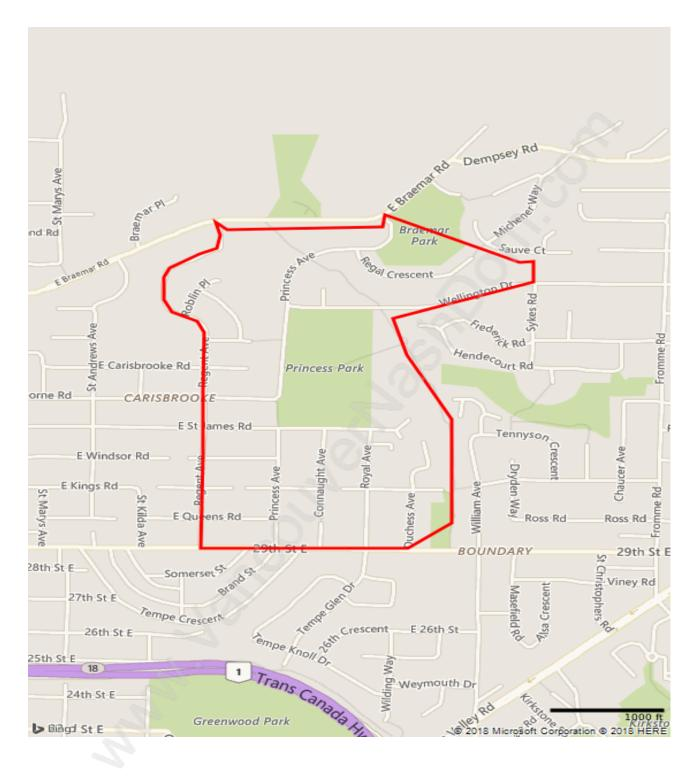
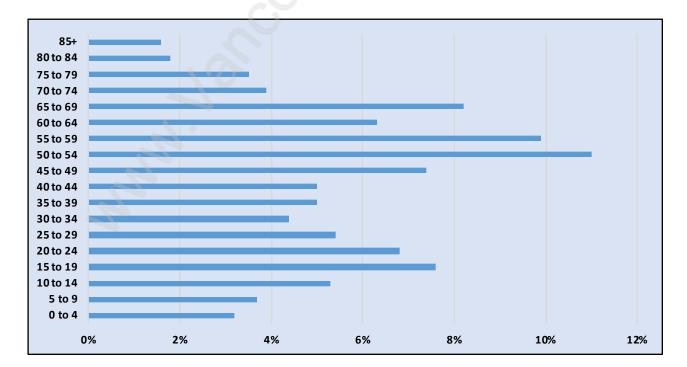
Princess Park

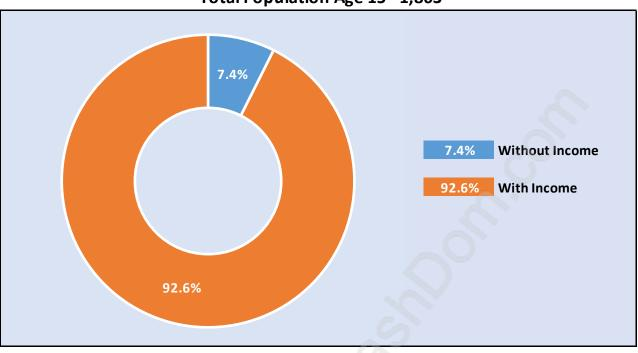




Population Trends in Princess Park

Population by Age in Princess Park



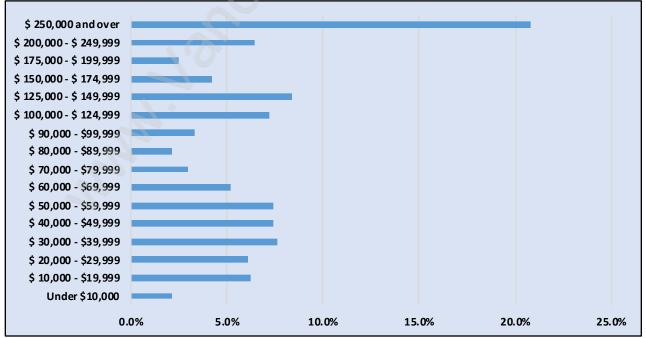


Population Age 15+ by Income Status in Princess Park

Total Population Age 15 - 1,863

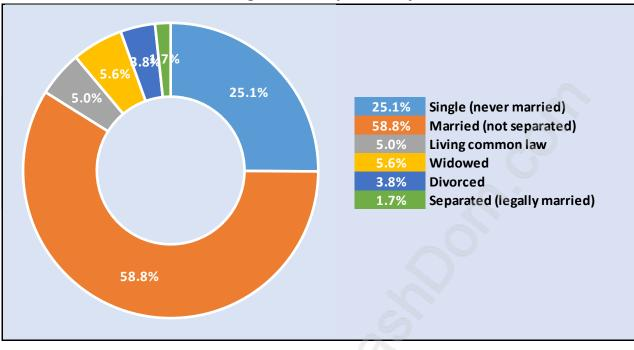
Households by Income in Princess Park



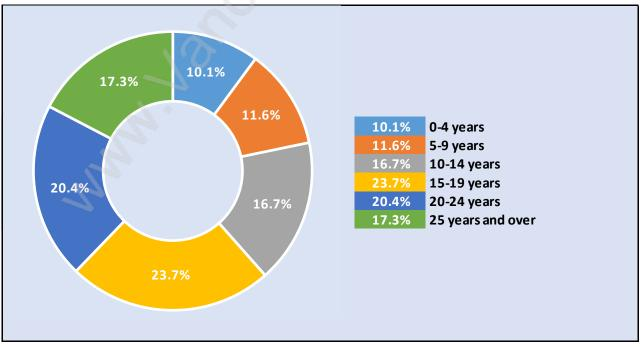


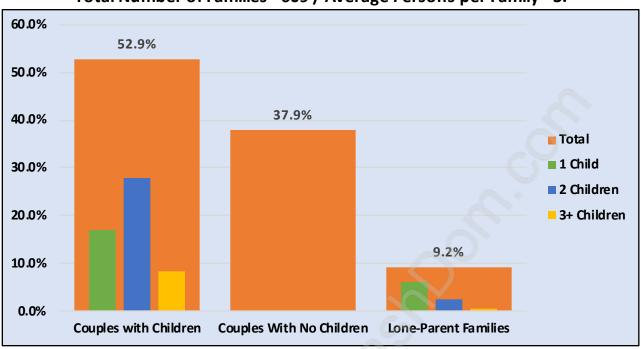
Families in Princess Park

Average Persons per Family - 3



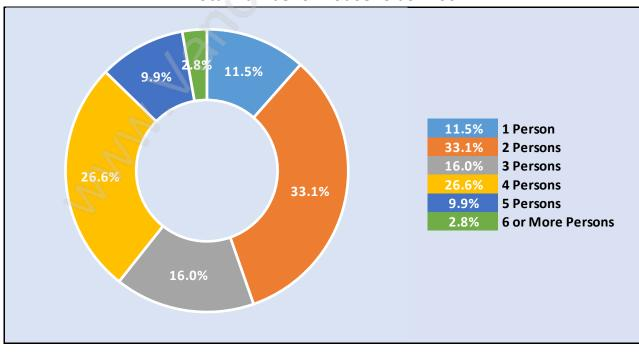
Children at Home in Princess Park Total Number of Children at Home - 670



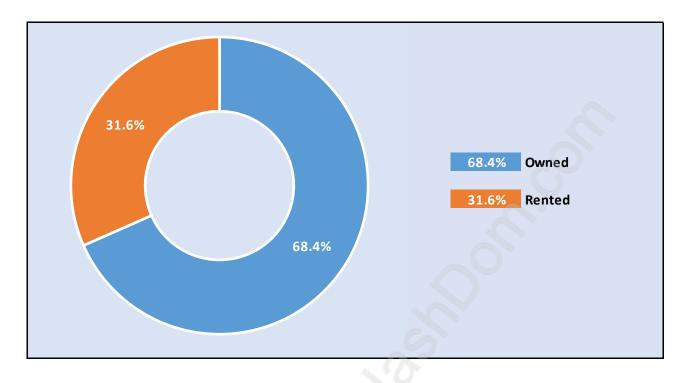


Family Structure in Princess Park Total Number of Families - 609 / Average Persons per Family - 3.

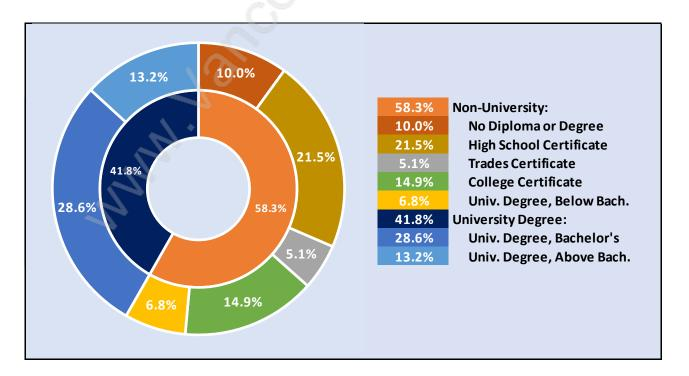
Households by Household Size in Princess Park Total Number of Households - 706

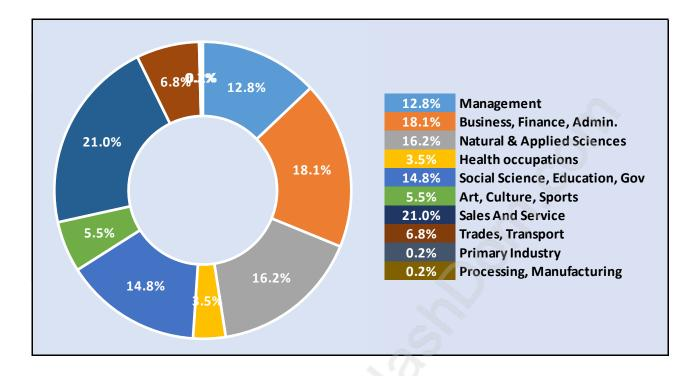


Dwellings in Princess Park

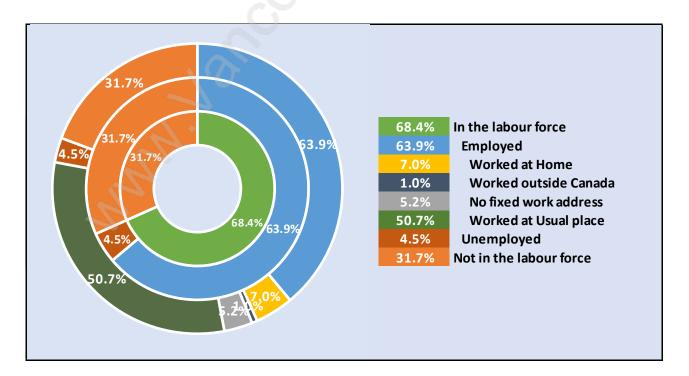


Population Age 15+ in Princess Park

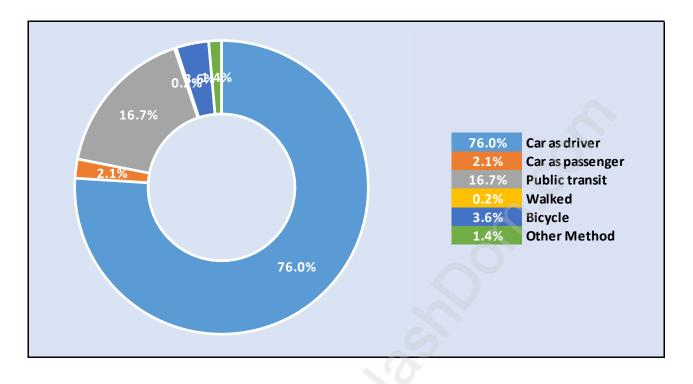




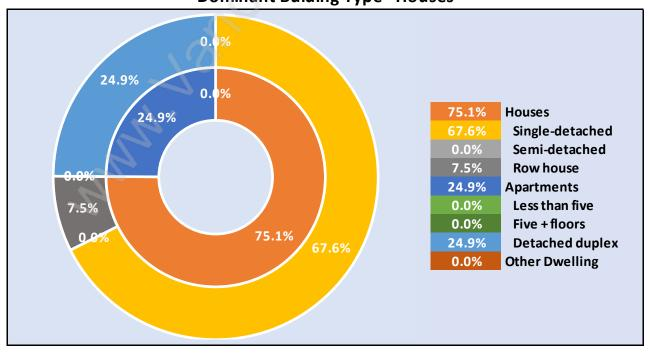
Labour Force Participation in Princess Park

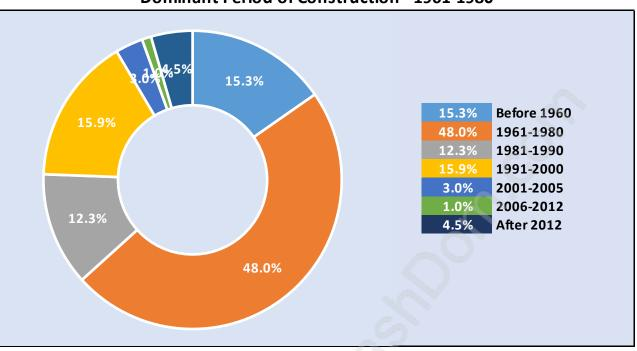


Travel To Work in (from) Princess Park



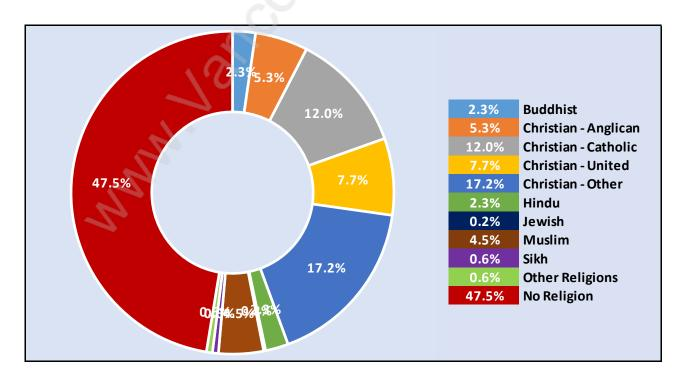
Occupied Dwellings by Structure Type in Princess Park Dominant Bulding Type - Houses





Private Dwellings by Period of Construction in Princess Park Dominant Period of Construction - 1961-1980

Population by Religion in Princess Park



Population by Home Languages in Princess Park

	0% 10%	20 %	30%	40%	50%	60%	70%	80%	90%
English									84.8%
Multiple Languages	3.7%								
Persian	2.7%								
Mandarin	1.3%								
Cantonese	1.2%								
Other Languages	1.0%								
Korean	0.9%								
Spanish	0.6%								
German	0.5%								
French	0.5%								
Italian	0.5%								
Panjabi	0.4%								
Chinese n.o.s	0.4%								
Gujarati	0.3%								
Arabic	0.3%								
Hindi	0.2%								
Russian	0.2%								
Czech	0.1%								
Romanian	0.1%								
Tagalog	0.0%								
Vietnamese	0.0%								
Tamil	0.0%								
Urdu	0.0%								
Bengali	0.0%								
Japanese	0.0%								
Portuguese	0.0%								
Greek	0.0%								
Polish	0.0%								
Aboriginal Languages	0.0%								
Somali	0.0%								
Turkish	0.0%								
Serbian	0.0%								
Creoles	0.0%								
Croatian	0.0%								
Hungarian	0.0%								
Dutch	0.0%								
Ukrainian	0.0%								