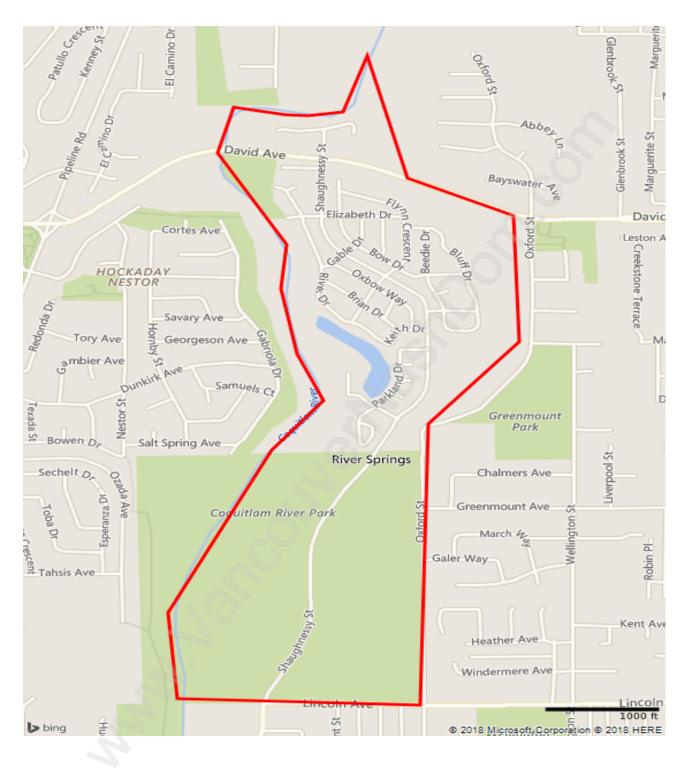
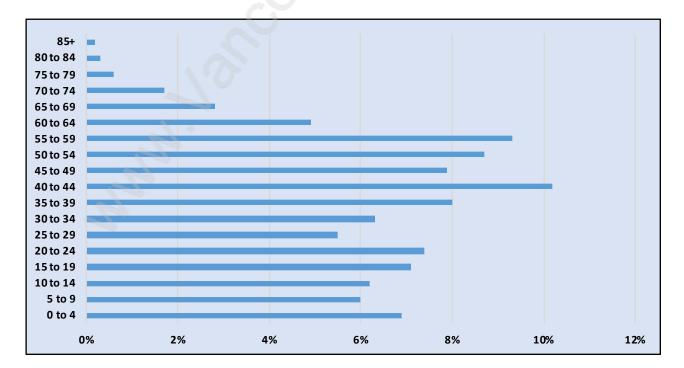
#### **River Springs**

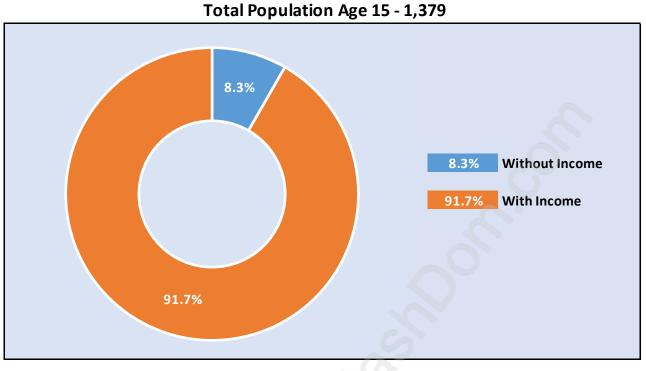




## **Population Trends in River Springs**

## Population by Age in River Springs

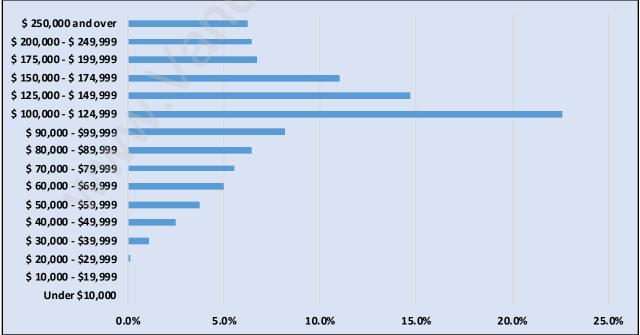




# Population Age 15+ by Income Status in River Springs

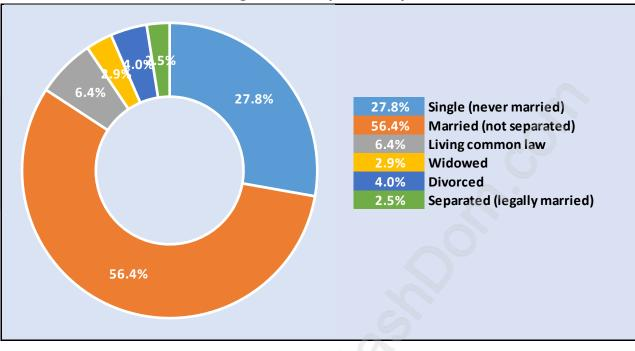
## Households by Income in River Springs



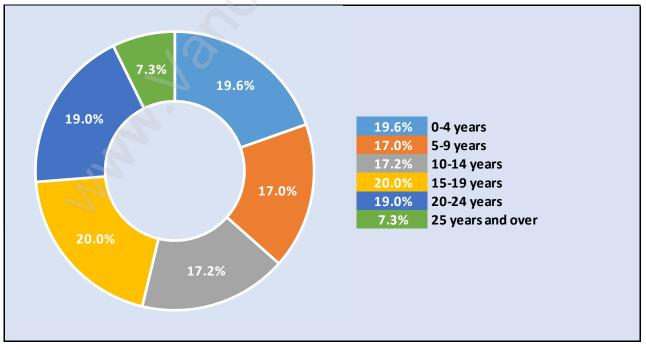


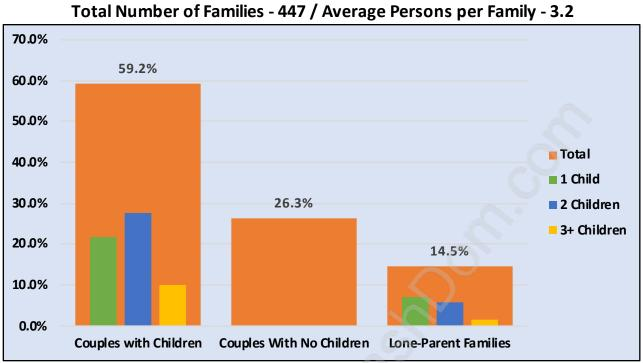
#### **Families in River Springs**

Average Persons per Family - 3.2



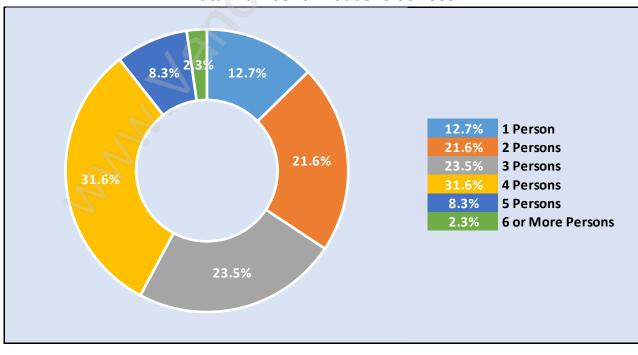
## **Children at Home in River Springs** Total Number of Children at Home - 588



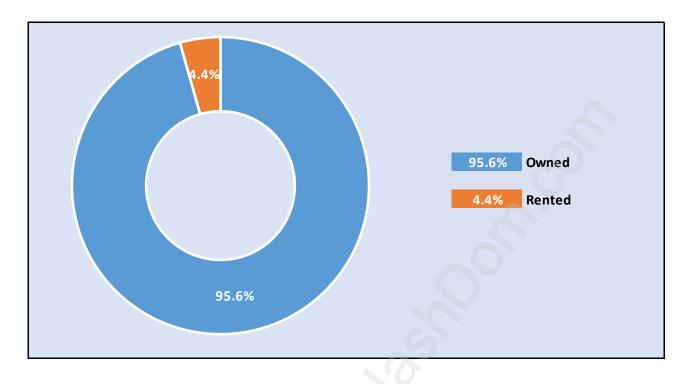


#### Family Structure in River Springs Total Number of Families - 447 / Average Persons per Family - 3.2

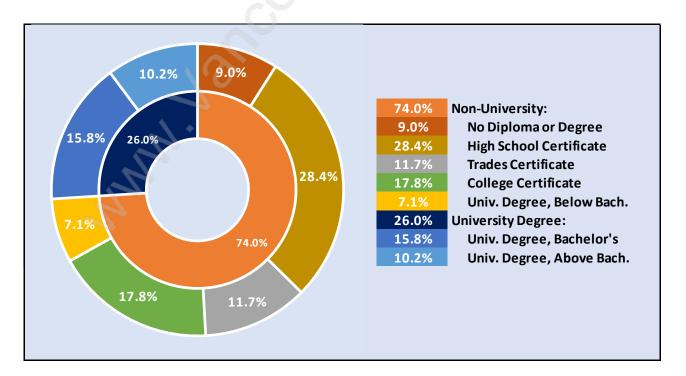
#### Households by Household Size in River Springs Total Number of Households - 539

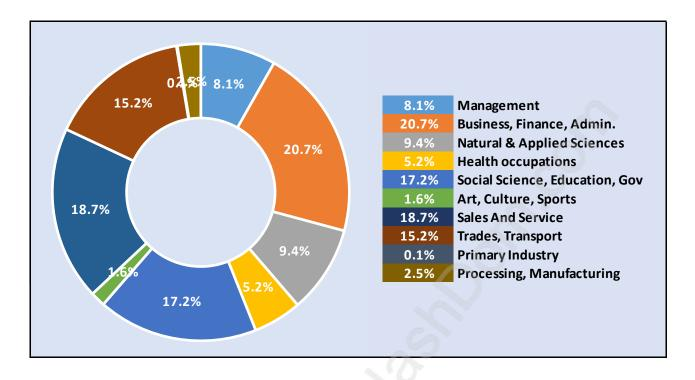


#### **Dwellings in River Springs**

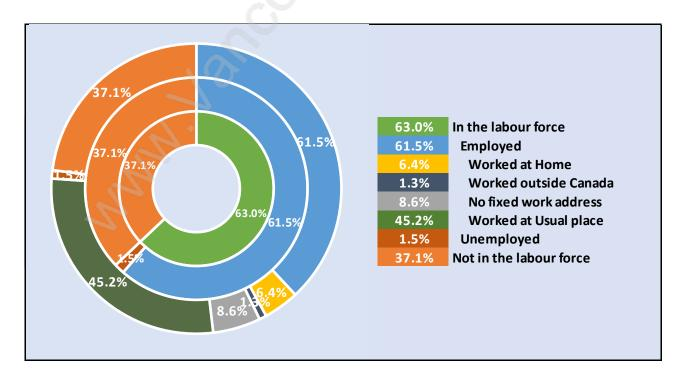


## Population Age 15+ in River Springs

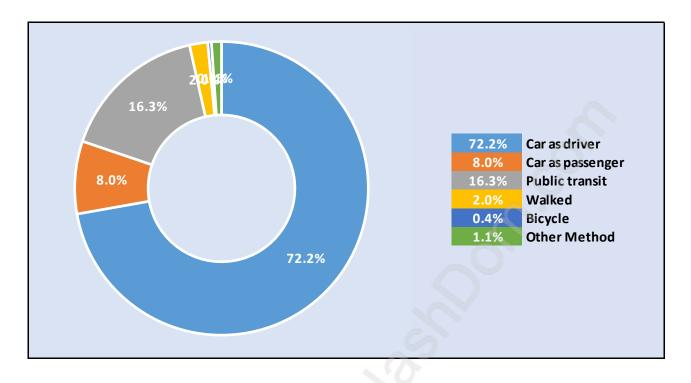




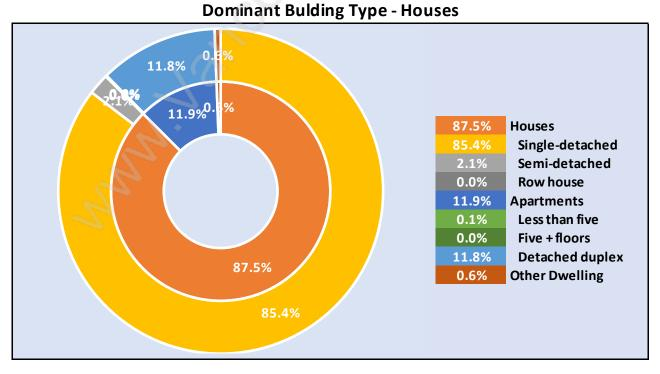
#### Labour Force Participation in River Springs



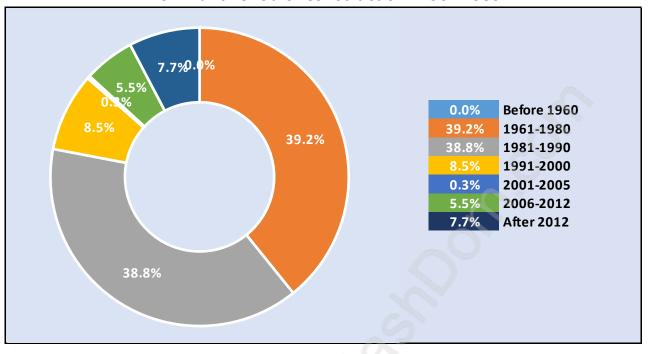
#### Travel To Work in (from) River Springs



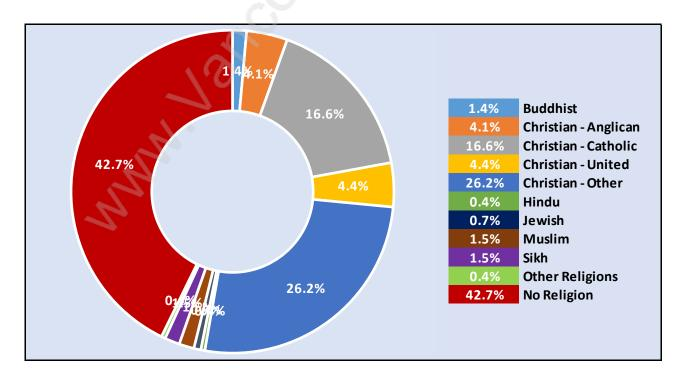
# Occupied Dwellings by Structure Type in River Springs



#### Private Dwellings by Period of Construction in River Springs Dominant Period of Construction - 1961-1980



## **Population by Religion in River Springs**



# Population by Home Languages in River Springs

(	0% 10%	20%	30%	40%	50%	60%	70%	80%	90%
English									83.9%
Multiple Languages	3.1%								
Russian	1.7%								
Mandarin	1.6%								
Chinese n.o.s	1.4%								
Persian	1.3%								
French	1.1%								
Cantonese	1.0%								
Spanish	0.7%								
Korean	0.7%								
Other Languages	0.6%								
Polish	0.6%								
Panjabi	0.4%								
Tagalog	0.3%								
Hindi	0.3%								
Italian	0.3%								
Romanian	0.3%								
German	0.2%								
Czech	0.2%								
Vietnamese	0.1%								
Gujarati	0.1%								
Japanese	0.1%								
Hungarian	0.1%								
Tamil	0.0%								
Urdu	0.0%								
Bengali	0.0%								
Portuguese	0.0%								
Arabic	0.0%								
Greek	0.0%								
Aboriginal Languages	0.0%								
Somali	0.0%								
Turkish	0.0%								
Serbian	0.0%								
Creoles	0.0%								
Croatian	0.0%								
Dutch	0.0%								
Ukrainian	0.0%								