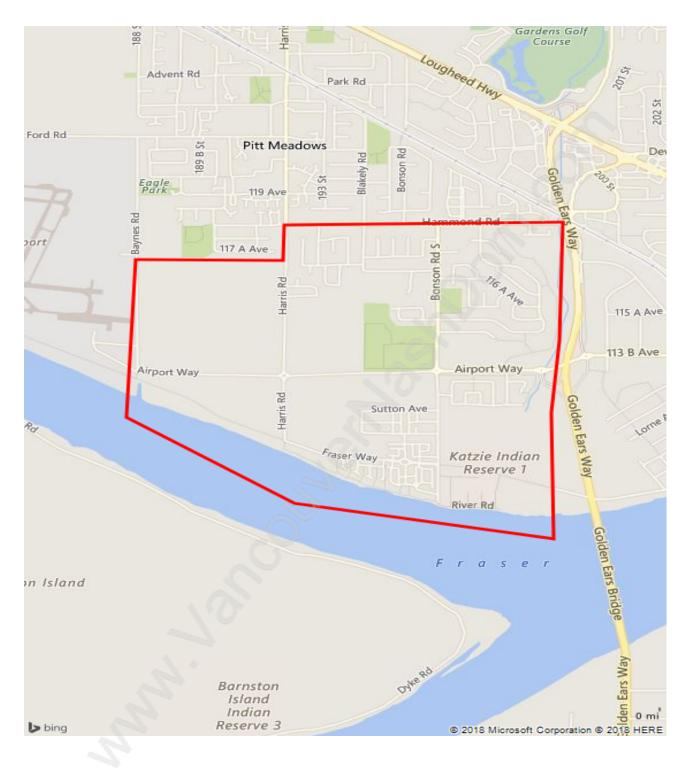
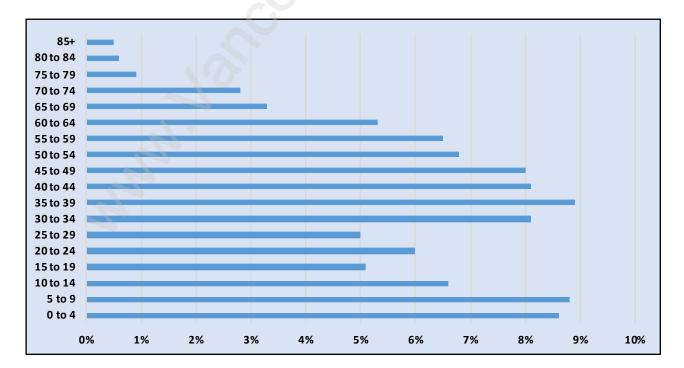
South Meadows

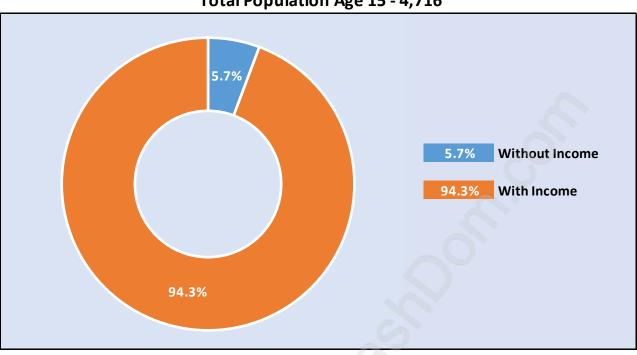




Population Trends in South Meadows

Population by Age in South Meadows



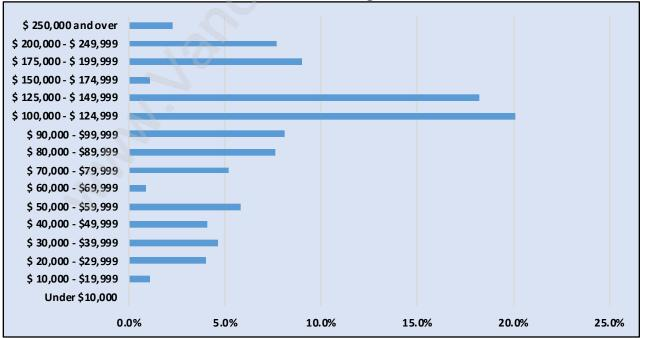


Population Age 15+ by Income Status in South Meadows

Total Population Age 15 - 4,716

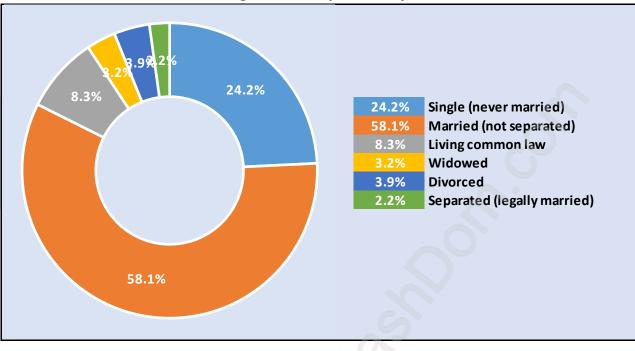
Households by Income in South Meadows

Total Number of Households - 2,112 / Average Household Income - \$120,293

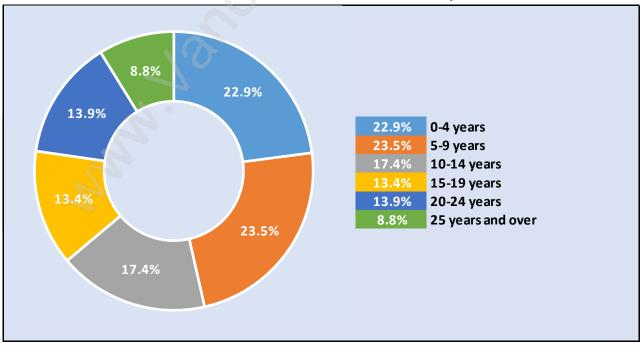


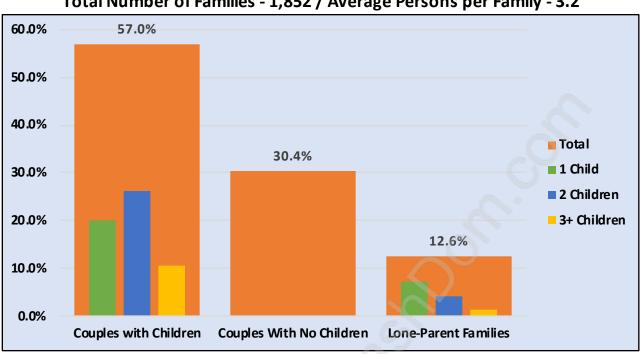
Families in South Meadows

Average Persons per Family - 3.2



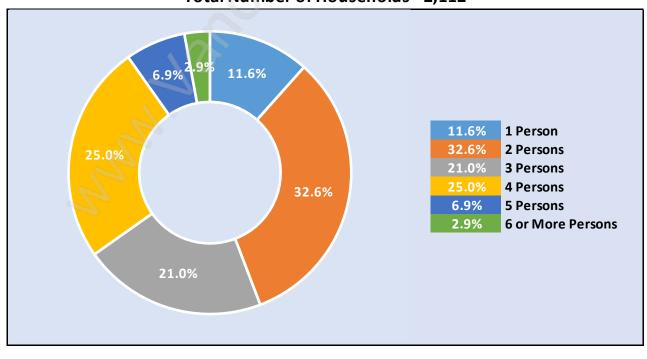
Children at Home in South Meadows Total Number of Children at Home - 2,336



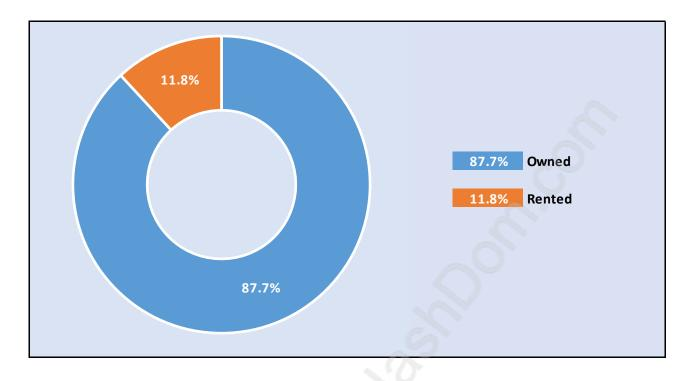


Family Structure in South Meadows Total Number of Families - 1,852 / Average Persons per Family - 3.2

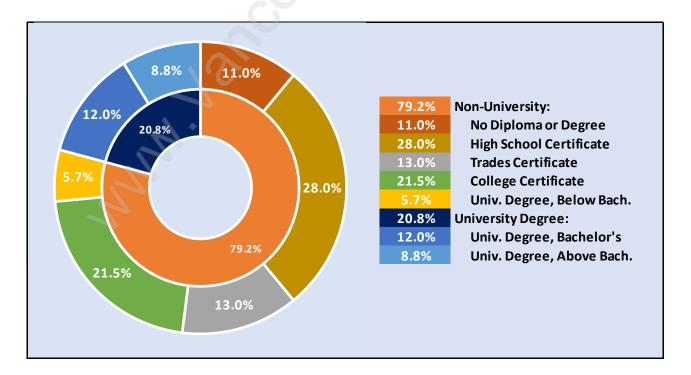
Households by Household Size in South Meadows Total Number of Households - 2,112

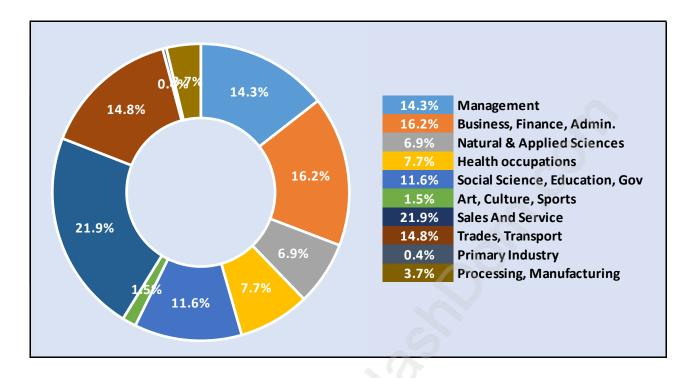


Dwellings in South Meadows

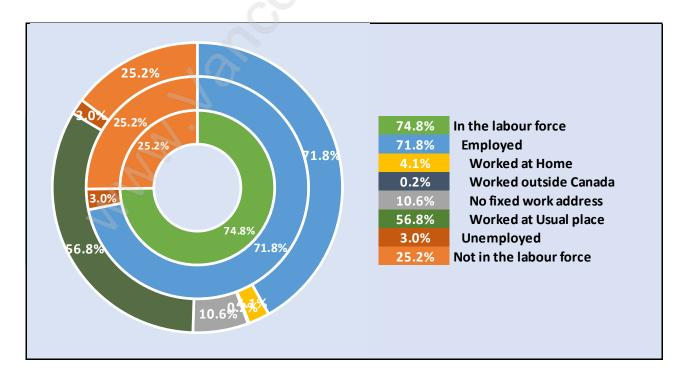


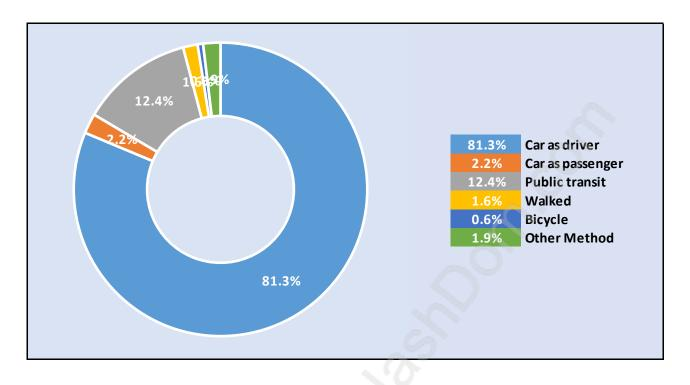
Population Age 15+ in South Meadows



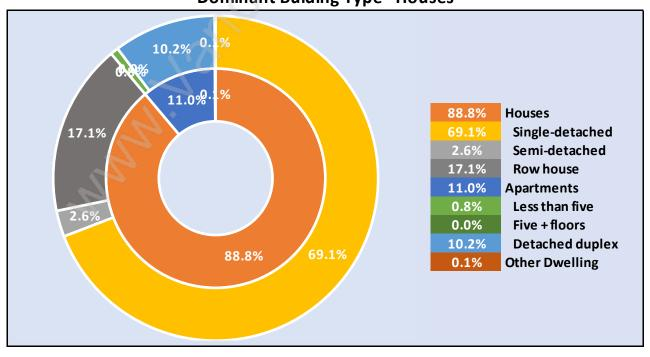


Labour Force Participation in South Meadows

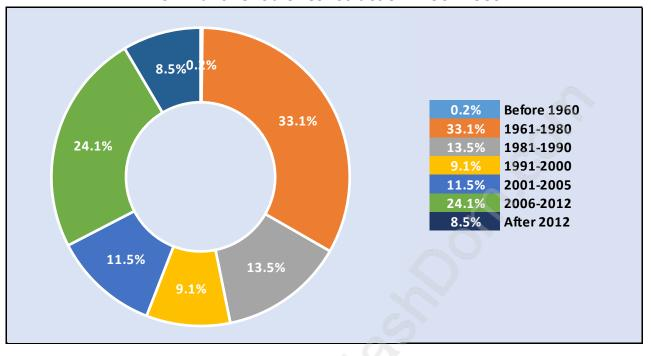




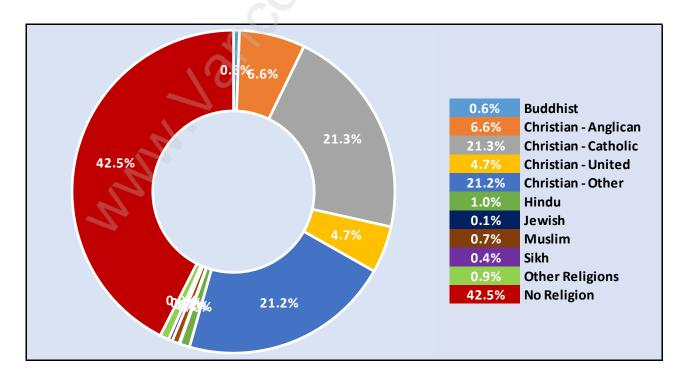
Occupied Dwellings by Structure Type in South Meadows Dominant Bulding Type - Houses



Private Dwellings by Period of Construction in South Meadows Dominant Period of Construction - 1961-1980



Population by Religion in South Meadows



Population by Home Languages in South Meadows

	0% 10%	6 20 %	30%	40%	50%	60%	70%	80%	90%	100%
English									9	0.4%
Multiple Languages	2.1%									
Korean	1.0%									
Chinese n.o.s	0.8%									
Taga log	0.7%									
Panjabi	0.5%									
Persian	0.5%									
Cantonese	0.4%									
Mandarin	0.4%									
Spanish	0.4%									
Polish	0.4%									
Romanian	0.4%									
Other Languages	0.3%									
French	0.3%									
Russian	0.3%									
Hindi	0.2%									
Portuguese	0.2%									
Vietnamese	0.1%									
Gujarati	0.1%									
German	0.1%									
Japanese	0.1%									
Croatian	0.1%									
Dutch	0.1%									
Tamil	0.0%									
Urdu	0.0%									
Bengali	0.0%									
Arabic	0.0%									
Greek	0.0%									
Italian	0.0%									
Aboriginal Languages	0.0%									
Somali	0.0%									
Czech	0.0%									
Turkish	0.0%									
Serbian	0.0%									
Creoles	0.0%									
Hungarian	0.0%									
Ukrainian	0.0%									