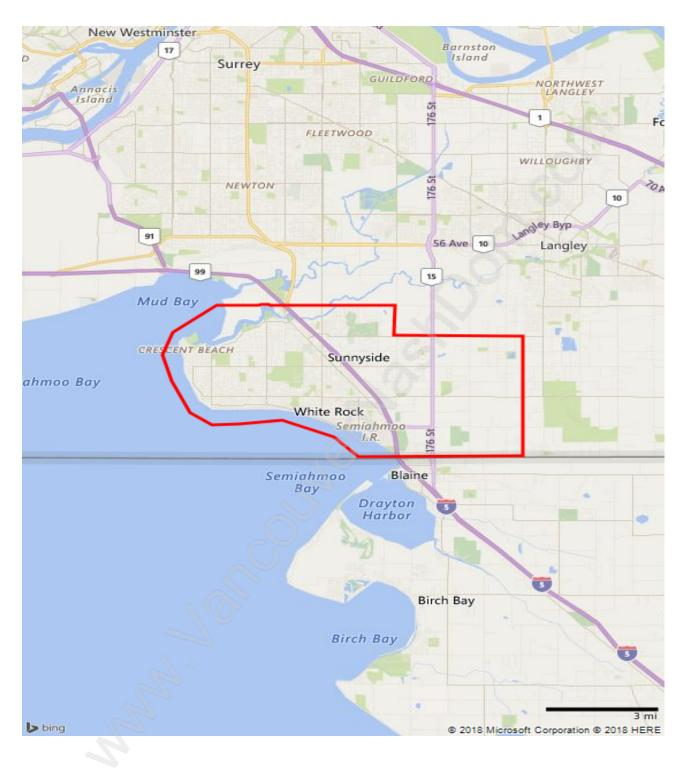
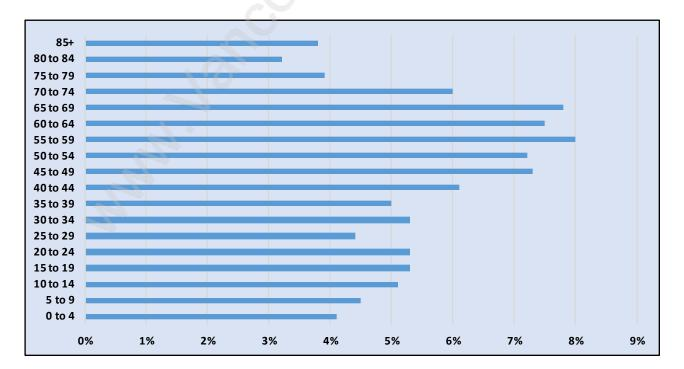
White Rock / South Surrey



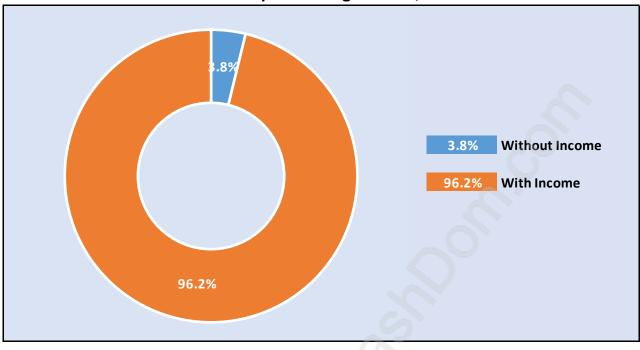


Population Trends in White Rock / South Surrey

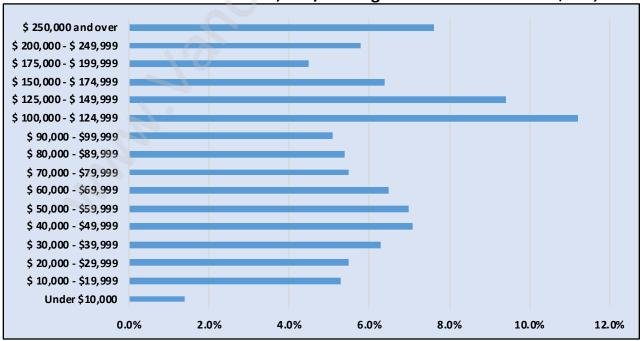
Population by Age in White Rock / South Surrey



Population Age 15+ by Income Status in White Rock / South Surrey Total Population Age 15 - 81,464

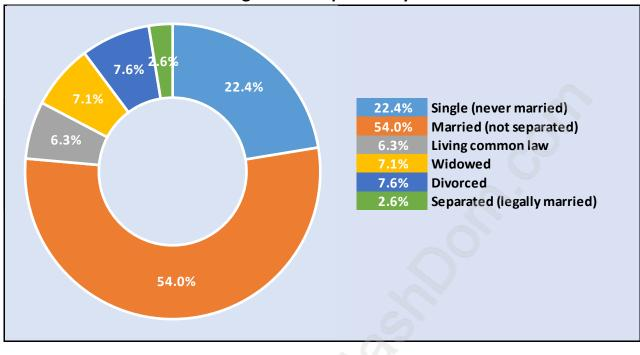


Households by Income in White Rock / South Surrey Total Number of Households - 39,485 / Average Household Income - \$121,040

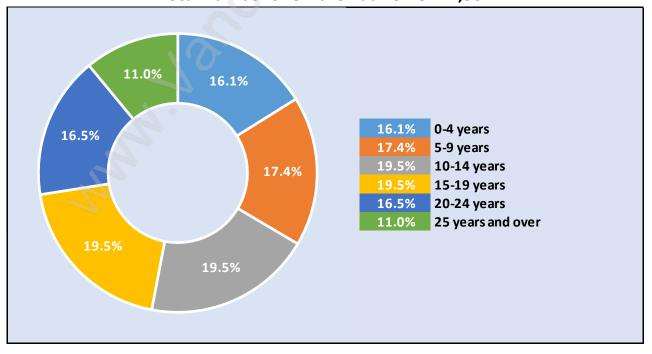


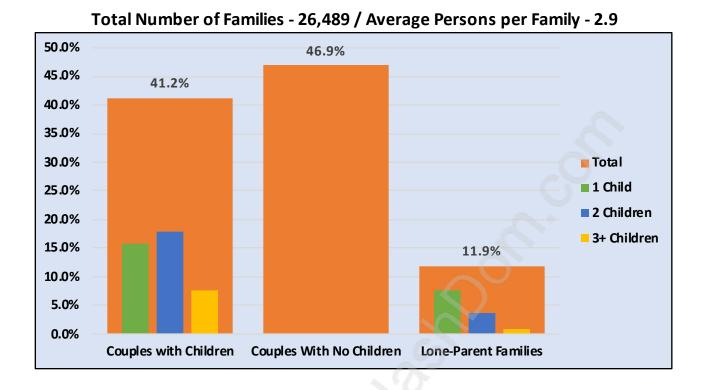
Families in White Rock / South Surrey

Average Persons per Family - 2.9



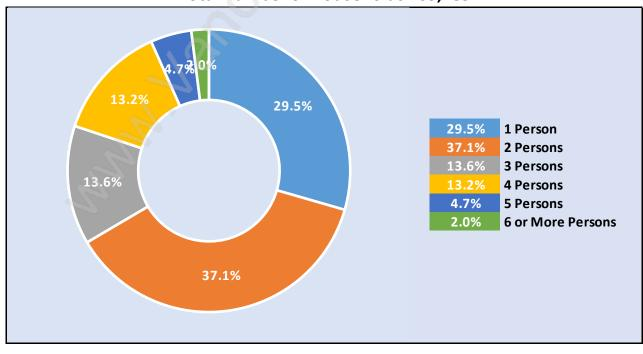
Children at Home in White Rock / South Surrey Total Number of Children at Home - 24,904

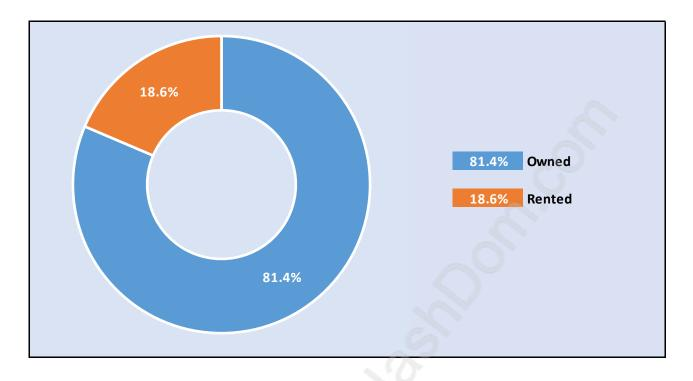




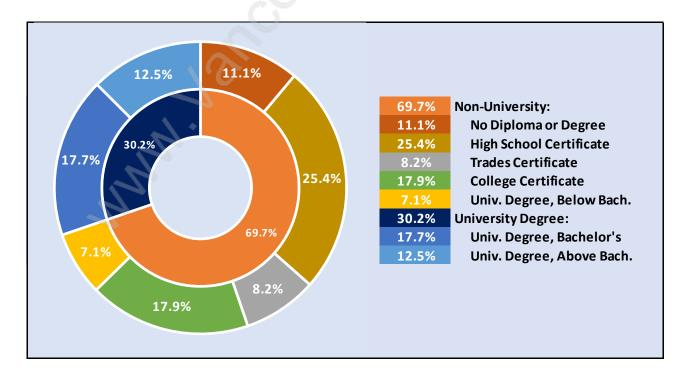
Family Structure in White Rock / South Surrey

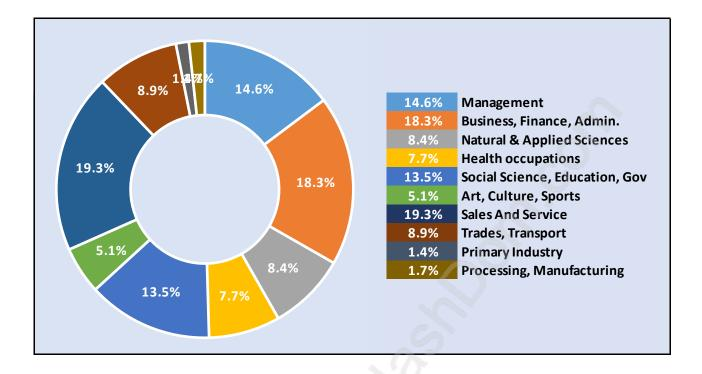
Households by Household Size in White Rock / South Surrey Total Number of Households - 39,485



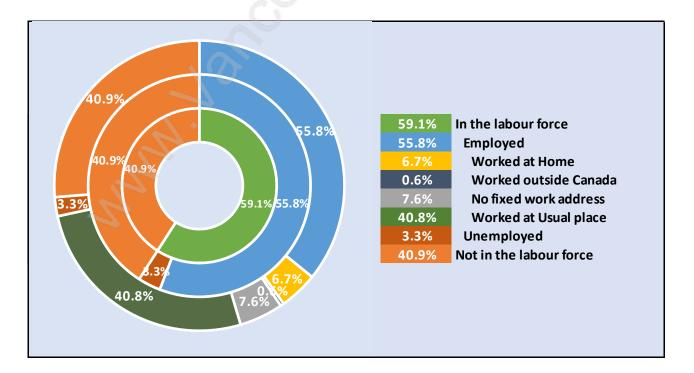


Population Age 15+ in White Rock / South Surrey

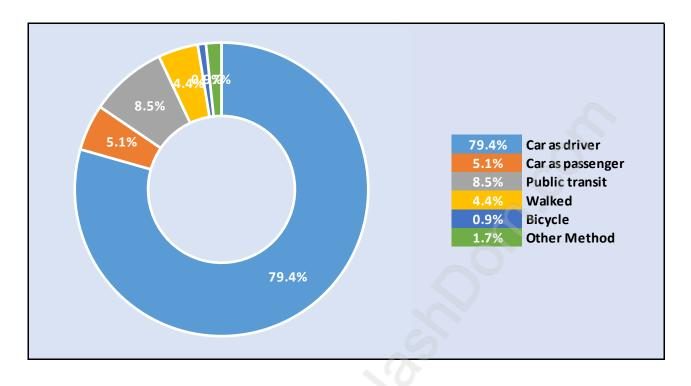




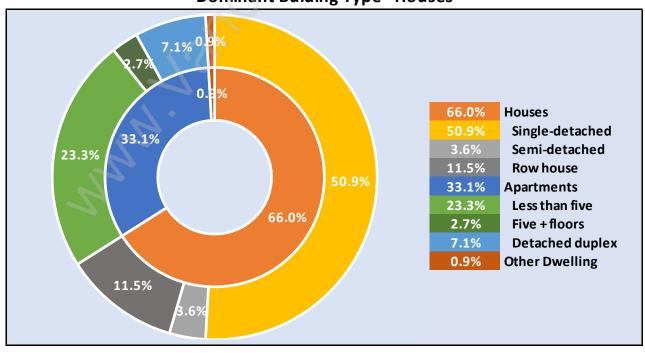
Labour Force Participation in White Rock / South Surrey

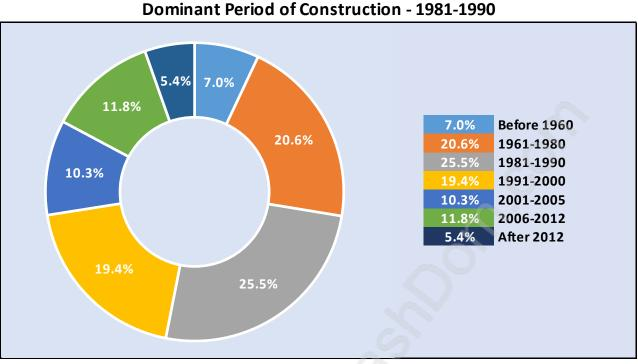


Travel To Work in (from) White Rock / South Surrey



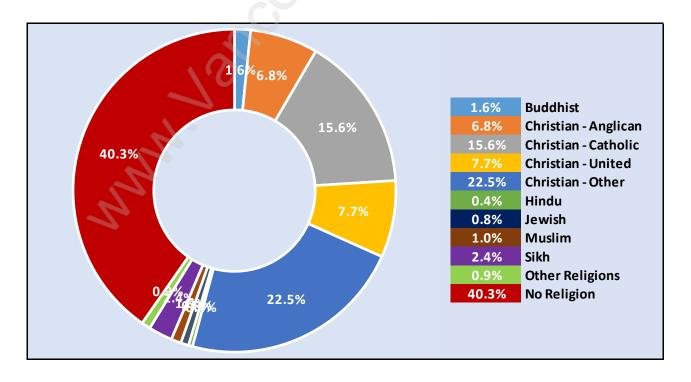
Occupied Dwellings by Structure Type in White Rock / South Surrey Dominant Bulding Type - Houses





Private Dwellings by Period of Construction in White Rock / South

Population by Religion in White Rock / South Surrey



Population by Home Languages in White Rock / South Surrey

	0%	10%	20%	30%	40%	50%	60%	70%	80%	90%	100%
English										87.1	%
Mandarin		3.1%									
Multiple Languages	2	.3%									
Chinese n.o.s	1	.6%									
Korean	1.	3%									
Panjabi	0.	9%									
Other Languages	0.	6%									
Cantonese	0.3	3%									
Spanish	0.3	3%									
German	0.3	3%									
French	0.3	3%									
Russian	0.3	3%									
Tagalog	0.2										
Japanese	0.2	2%									
Vietnamese	0.1										
Hindi	0.1										
Urdu	0.1										
Persian	0.1	L%									
Portuguese	0.1	L%									
Arabic	0.1										
Polish	0.1										
Italian	0.1										
Czech	0.1										
Serbian	0.1										
Romanian	0.1										
Ukrainian	0.1										
Tamil	0.0										
Bengali	0.0										
Gujarati	0.0										
Greek	0.0										
Aboriginal Languages	0.0										
Somali	0.0										
Turkish	0.0										
Creoles	0.0										
Croatian	0.0										
Hungarian	0.0										
Dutch	0.0)%									