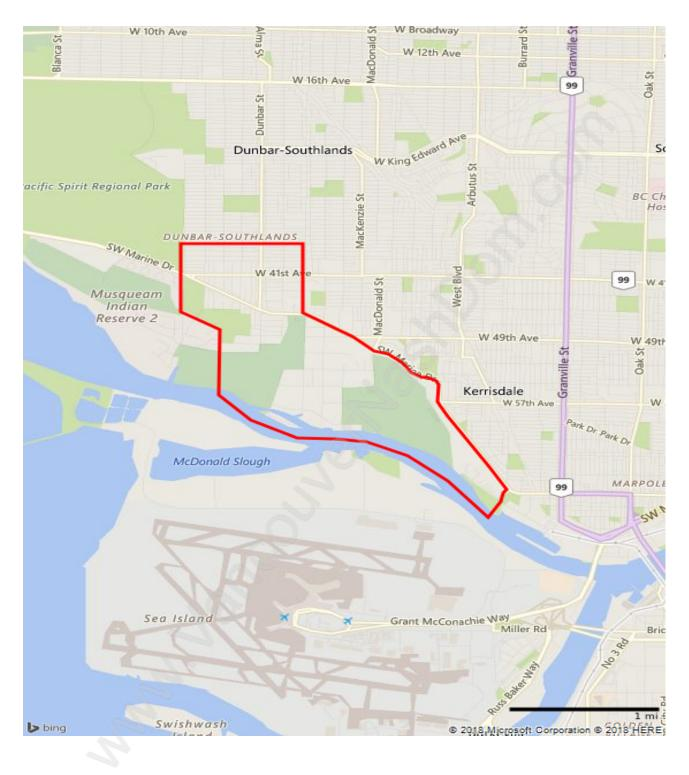
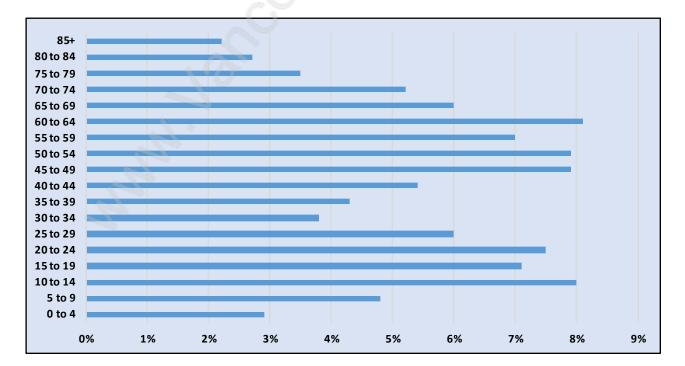
Southlands

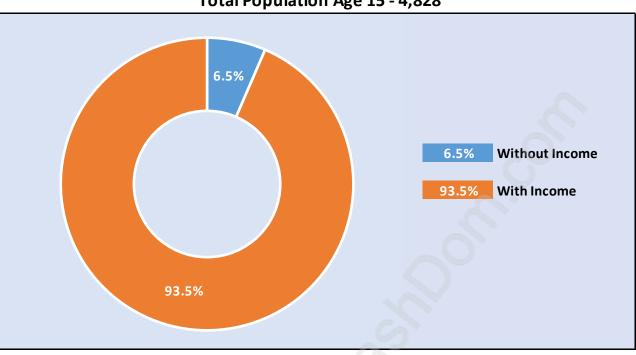




Population Trends in Southlands

Population by Age in Southlands



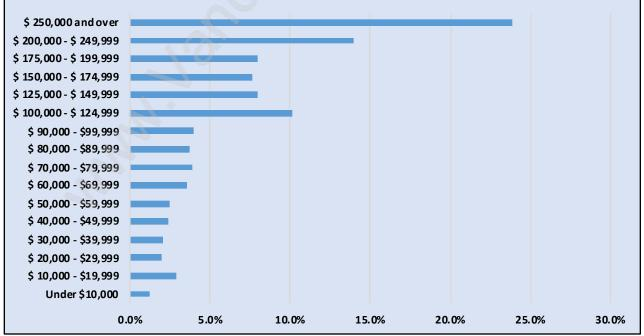


Population Age 15+ by Income Status in Southlands

Total Population Age 15 - 4,828

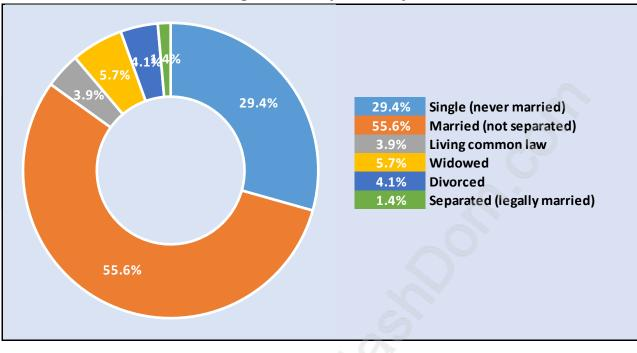
Households by Income in Southlands



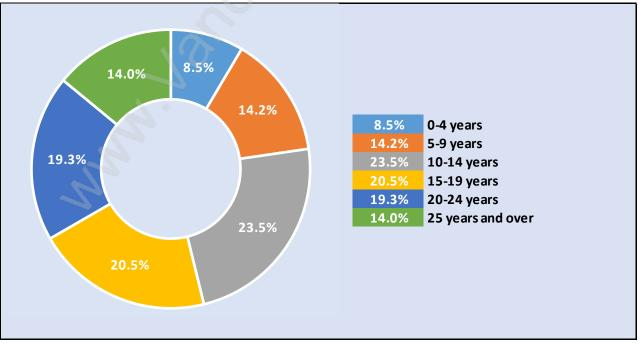


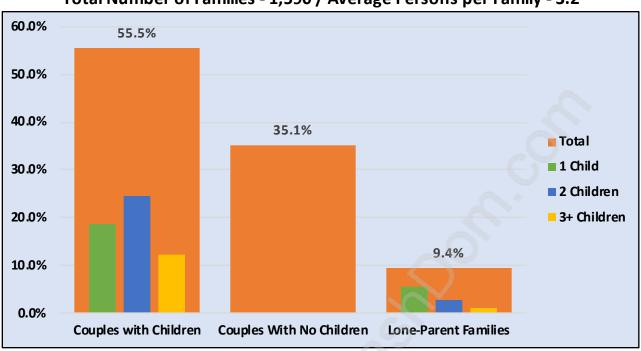
Families in Southlands

Average Persons per Family - 3.2

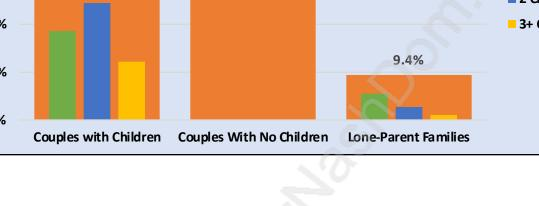


Children at Home in Southlands Total Number of Children at Home - 1,932



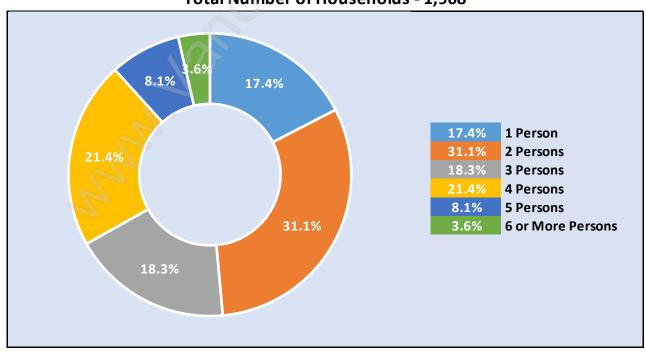


Family Structure in Southlands

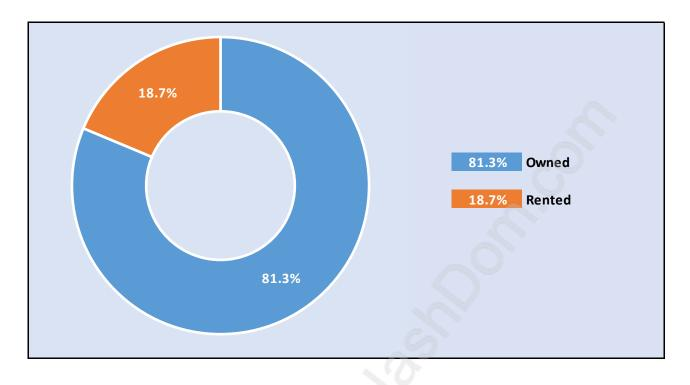


Total Number of Families - 1,590 / Average Persons per Family - 3.2

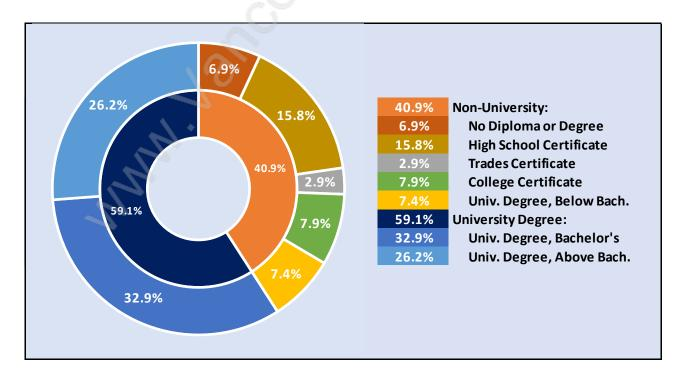
Households by Household Size in Southlands Total Number of Households - 1,968

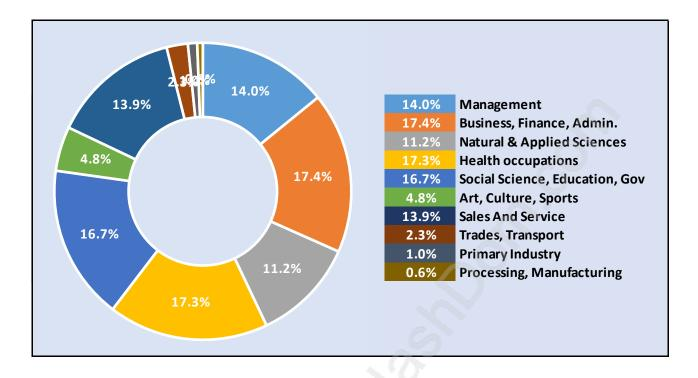


Dwellings in Southlands

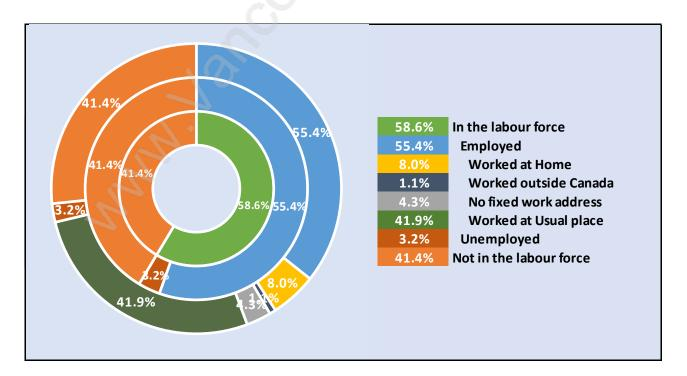


Population Age 15+ in Southlands

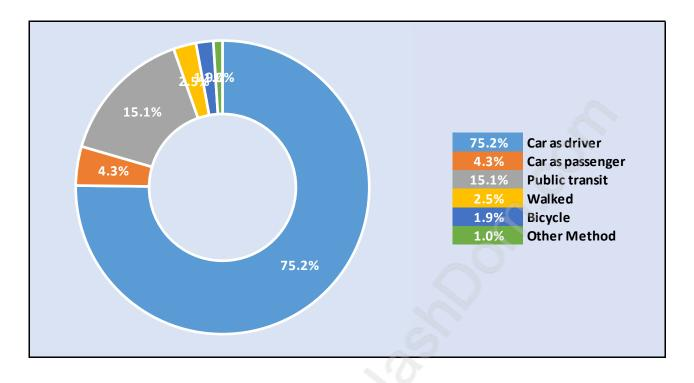




Labour Force Participation in Southlands

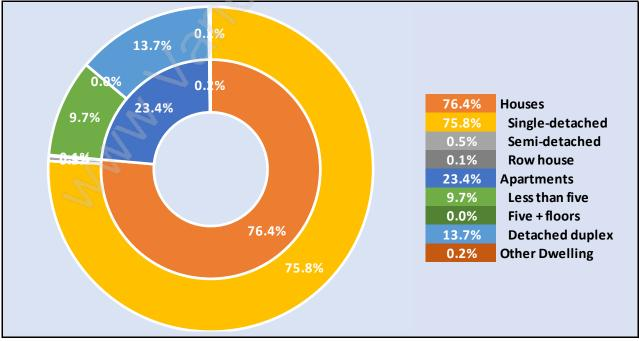


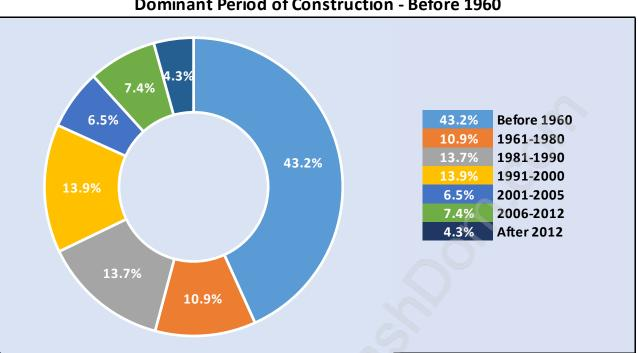
Travel To Work in (from) Southlands



Occupied Dwellings by Structure Type in Southlands

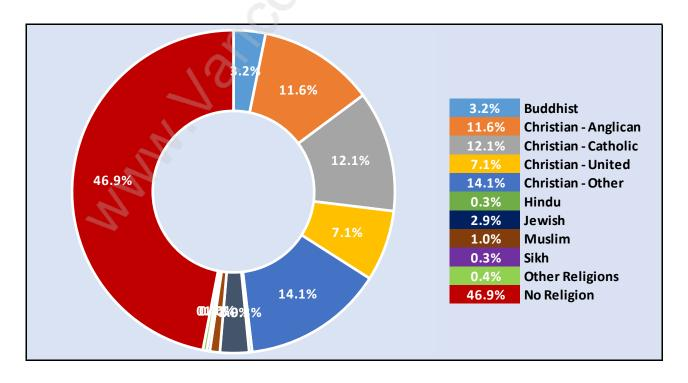
Dominant Bulding Type - Houses





Private Dwellings by Period of Construction in Southlands Dominant Period of Construction - Before 1960

Population by Religion in Southlands



Population by Home Languages in Southlands

	0% 10%	20%	30%	40%	50%	60%	70%	80%	90%
English								80	.1%
Mandarin	4.5%								
Chinese n.o.s	4.2%								
Multiple Languages	3.2%								
Cantonese	3.2%								
Other Languages	1.2%								
French	0.5%								
Korean	0.4%								
Russian	0.4%								
Tagalog	0.3%								
German	0.3%								
Japanese	0.3%								
Persian	0.2%								
Greek	0.2%								
Serbian	0.2%								
Panjabi	0.1%								
Vietnamese	0.1%								
Spanish	0.1%								
Turkish	0.1%								
Hungarian	0.1%								
Ukrainian	0.1%								
Hindi	0.0%								
Tamil	0.0%								
Urdu	0.0%								
Bengali	0.0%								
Gujarati	0.0%								
Portuguese	0.0%								
Arabic	0.0%								
Polish	0.0%								
Italian	0.0%								
Aboriginal Languages	0.0%								
Somali	0.0%								
Czech	0.0%								
Creoles	0.0%								
Croatian	0.0%								
Romanian	0.0%								
Dutch	0.0%								