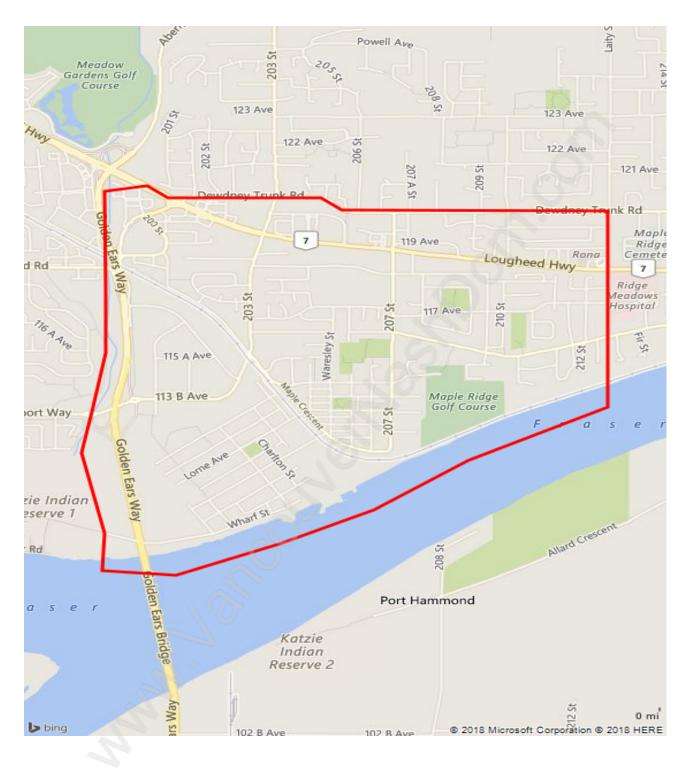
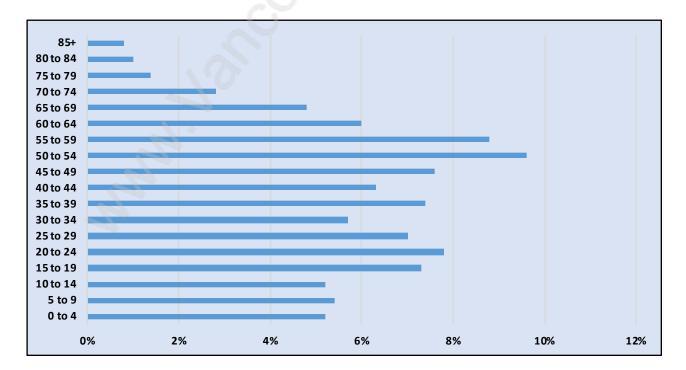
Southwest Maple Ridge

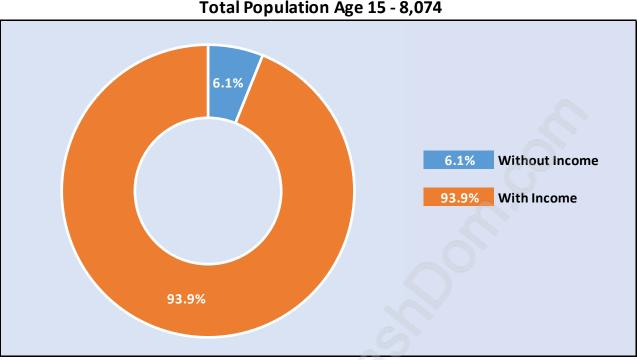




Population Trends in Southwest Maple Ridge

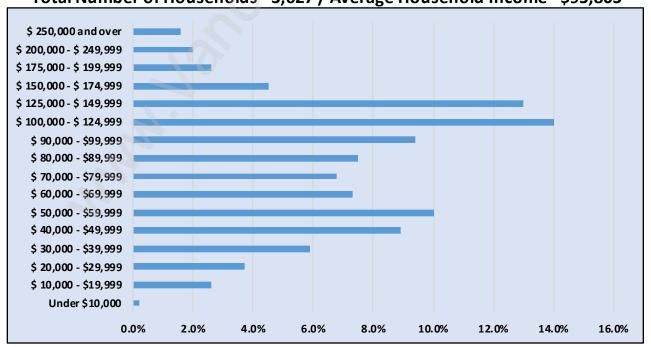
Population by Age in Southwest Maple Ridge





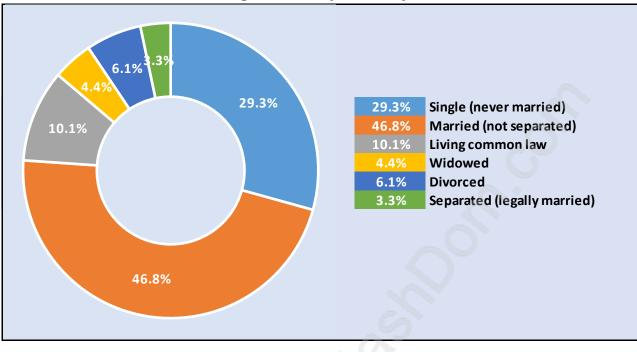
Population Age 15+ by Income Status in Southwest Maple Ridge Total Population Age 15 - 8,074

Households by Income in Southwest Maple Ridge Total Number of Households - 3,627 / Average Household Income - \$95,803

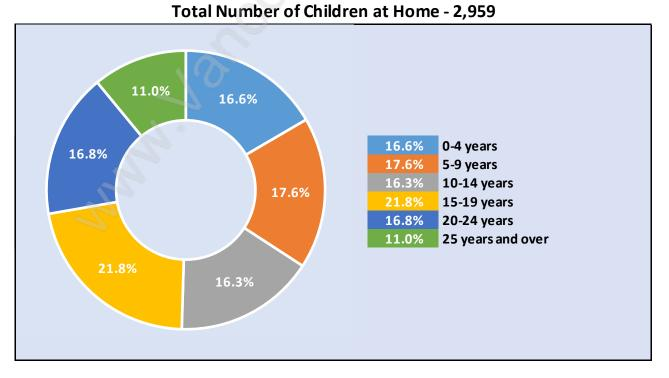


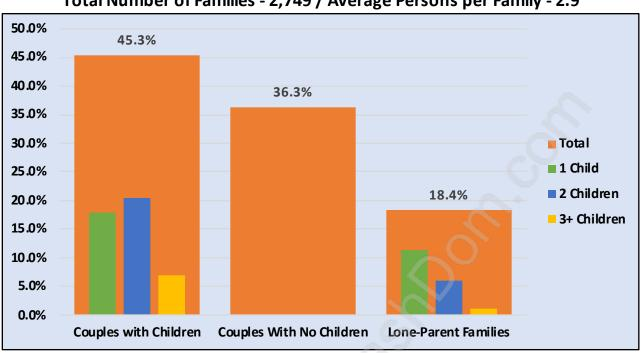
Families in Southwest Maple Ridge

Average Persons per Family - 2.9



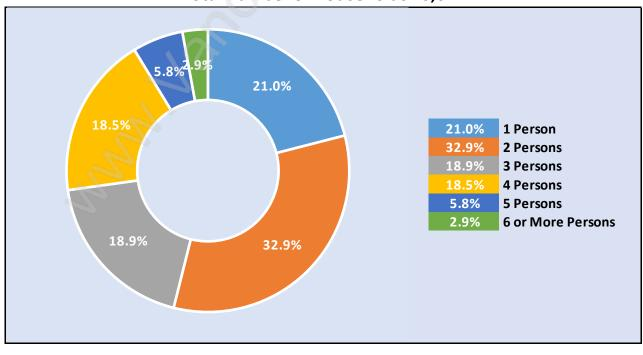
Children at Home in Southwest Maple Ridge

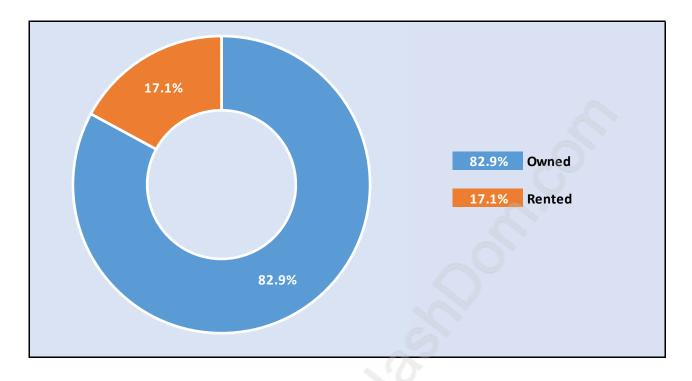




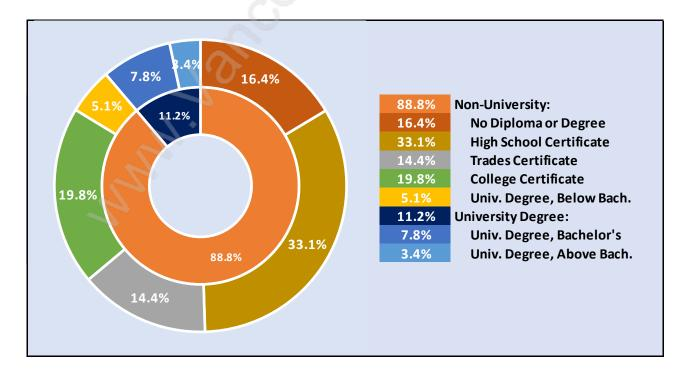
Family Structure in Southwest Maple Ridge Total Number of Families - 2,749 / Average Persons per Family - 2.9

Households by Household Size in Southwest Maple Ridge Total Number of Households - 3,627

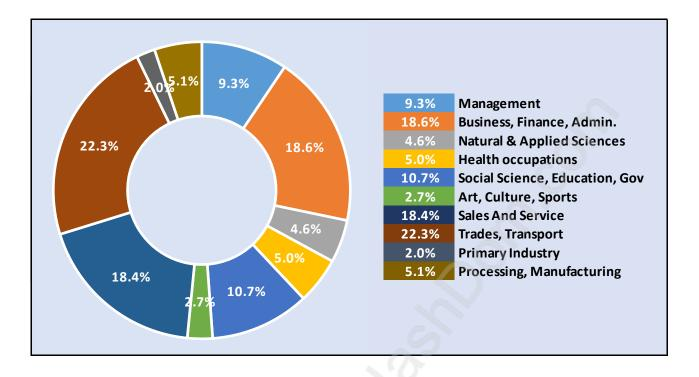




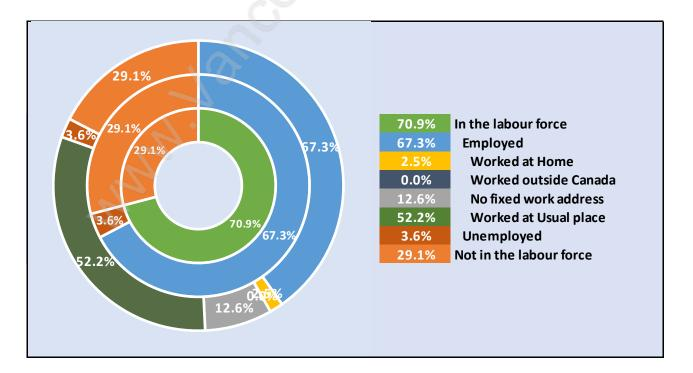
Population Age 15+ in Southwest Maple Ridge



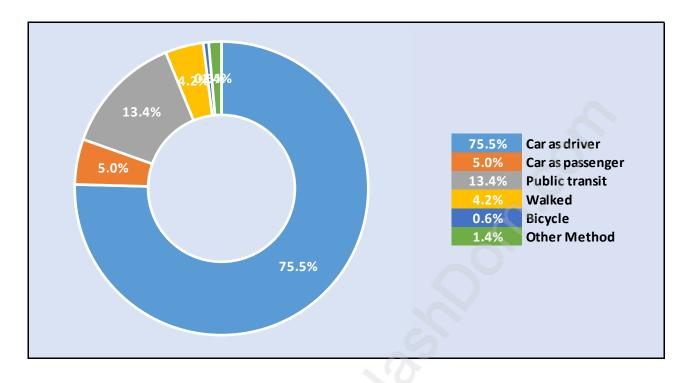
Labour Force by Occupation in Southwest Maple Ridge



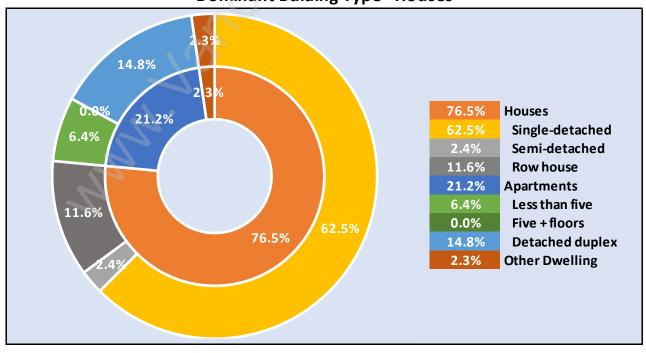
Labour Force Participation in Southwest Maple Ridge

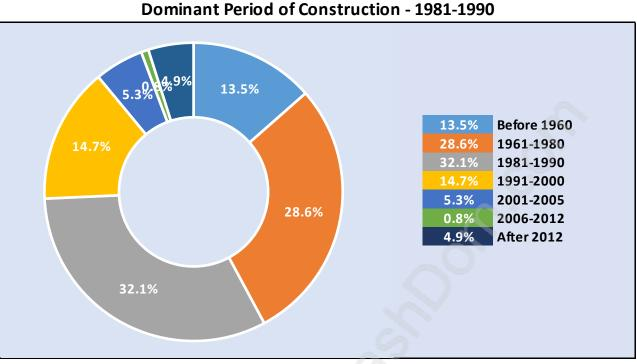


Travel To Work in (from) Southwest Maple Ridge



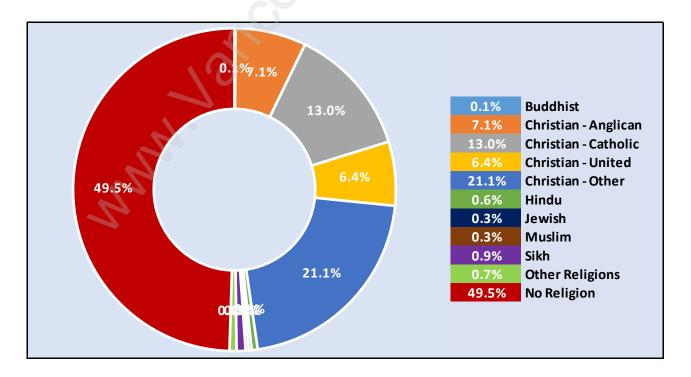
Occupied Dwellings by Structure Type in Southwest Maple Ridge Dominant Bulding Type - Houses





Private Dwellings by Period of Construction in Southwest Maple

Population by Religion in Southwest Maple Ridge



Population by Home Languages in Southwest Maple Ridge

	0% 10%	20%	30%	40%	50%	60%	70%	80%	90%	100%
English										94.6%
Multiple Languages	1.8%									
Panjabi	0.9%									
Other Languages	0.3%									
Persian	0.3%									
Chinese n.o.s	0.2%									
Hindi	0.2%									
Korean	0.2%									
Russian	0.2%									
Cantonese	0.1%									
Tagalog	0.1%									
Vietnamese	0.1%									
Mandarin	0.1%									
Spanish	0.1%									
German	0.1%									
Portuguese	0.1%									
French	0.1%									
Polish	0.1%									
Hungarian	0.1%									
Romanian	0.1%									
Tamil	0.0%									
Urdu	0.0%									
Bengali	0.0%									
Gujarati	0.0%									
Japanese	0.0%									
Arabic	0.0%									
Greek	0.0%									
Italian	0.0%									
Aboriginal Languages	0.0%									
Somali	0.0%									
Czech	0.0%									
Turkish	0.0%									
Serbian	0.0%									
Creoles	0.0%									
Croatian	0.0%									
Dutch	0.0%									
Ukrainian	0.0%									