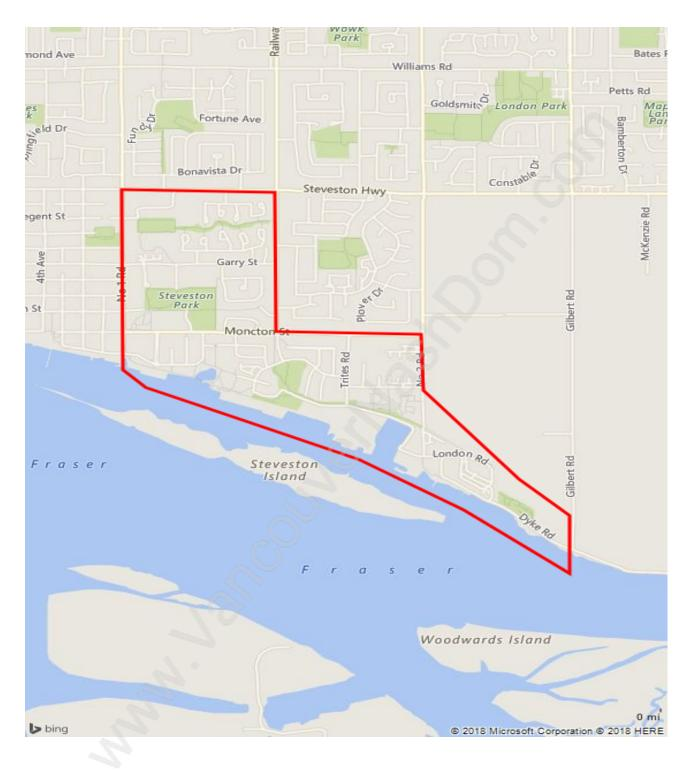
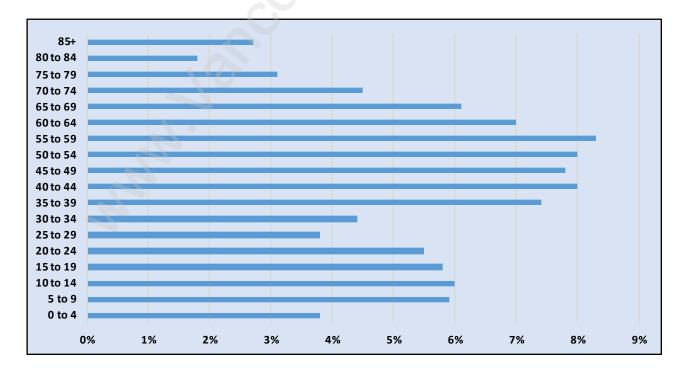
Steveston South

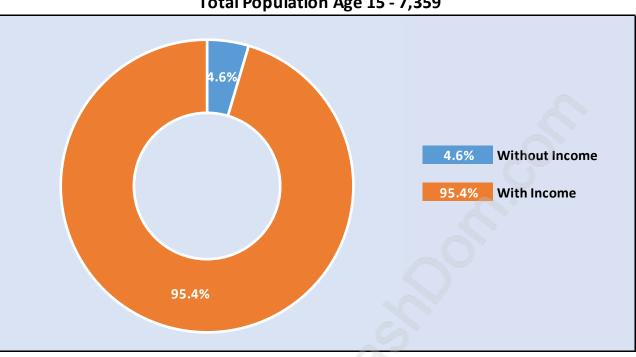




Population Trends in Steveston South

Population by Age in Steveston South



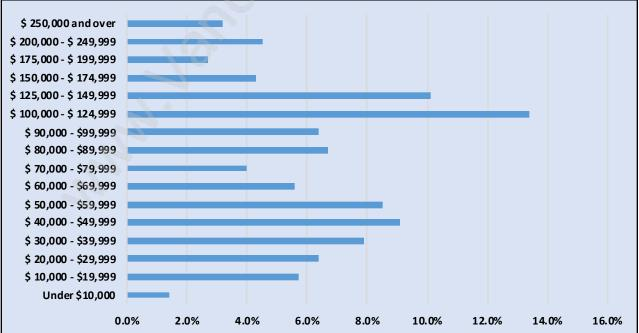


Population Age 15+ by Income Status in Steveston South

Total Population Age 15 - 7,359

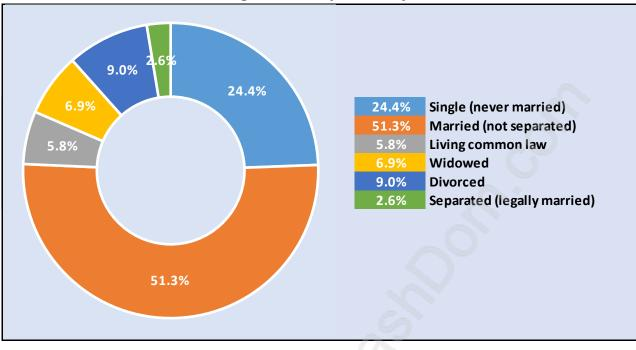
Households by Income in Steveston South



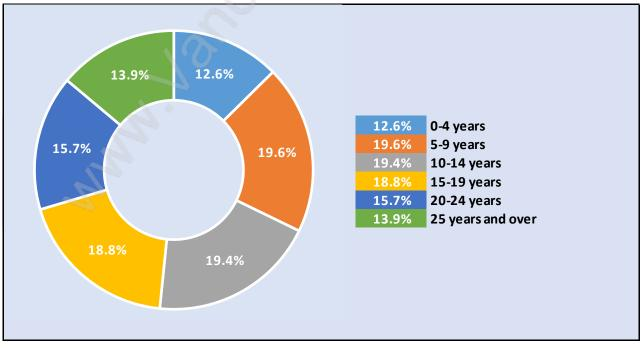


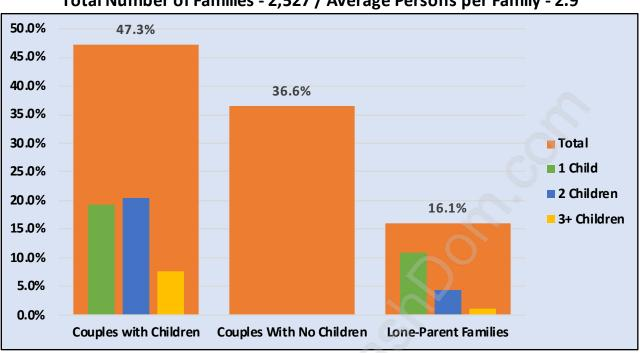
Families in Steveston South

Average Persons per Family - 2.9



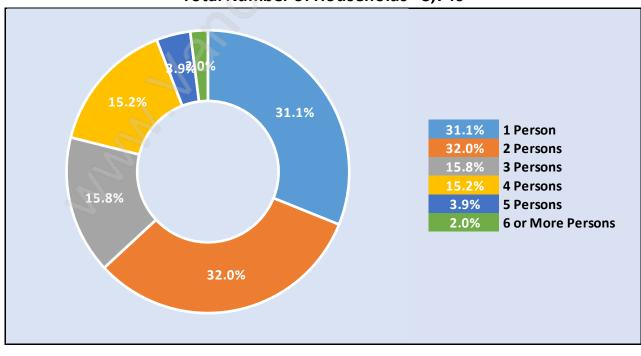
Children at Home in Steveston South Total Number of Children at Home - 2,669



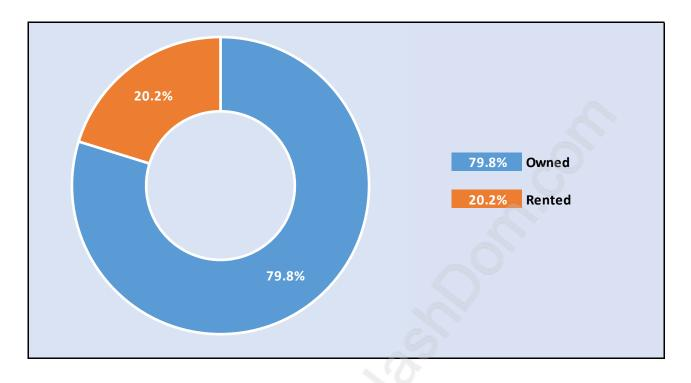


Family Structure in Steveston South Total Number of Families - 2,527 / Average Persons per Family - 2.9

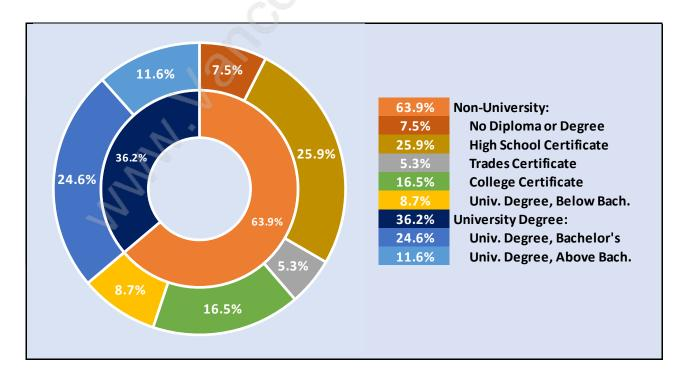
Households by Household Size in Steveston South Total Number of Households - 3,740

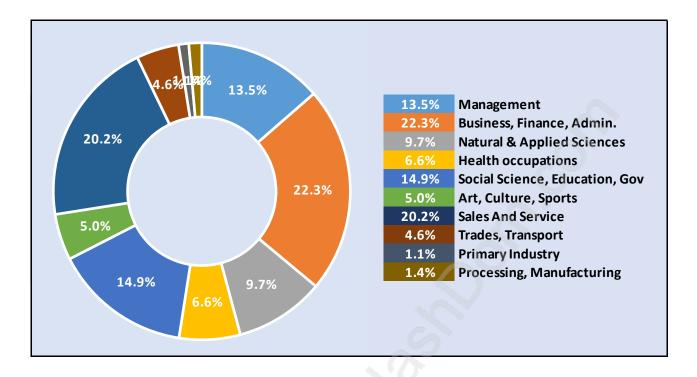


Dwellings in Steveston South

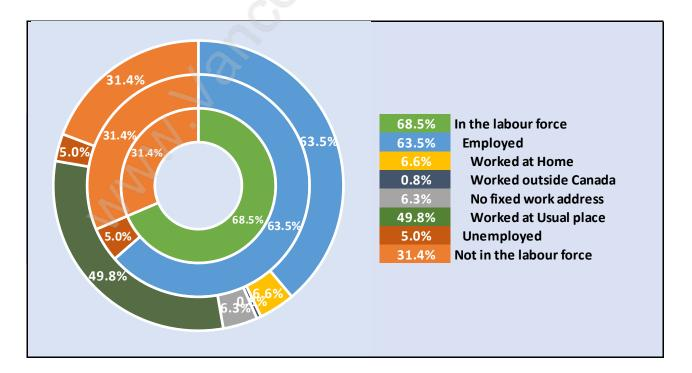


Population Age 15+ in Steveston South

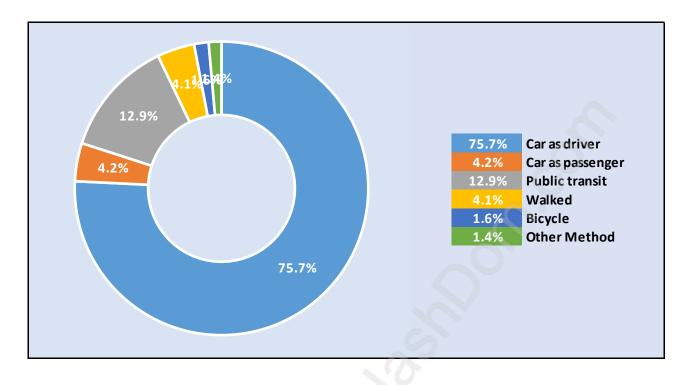




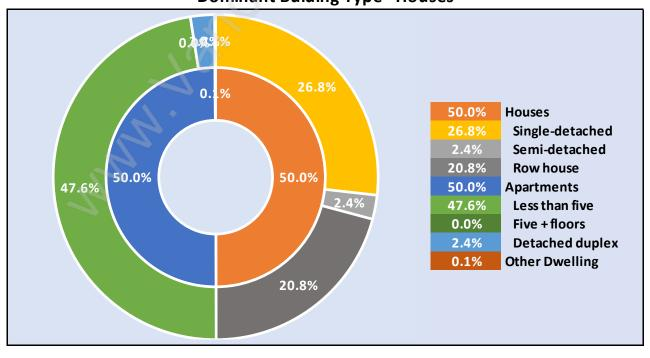
Labour Force Participation in Steveston South

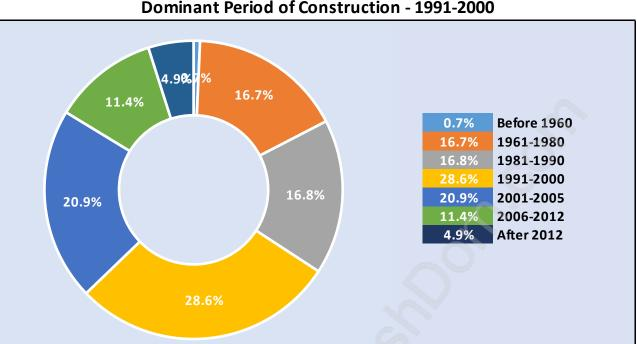


Travel To Work in (from) Steveston South



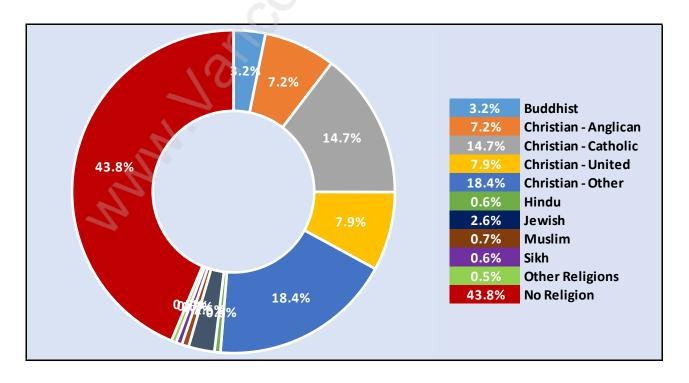
Occupied Dwellings by Structure Type in Steveston South Dominant Bulding Type - Houses





Private Dwellings by Period of Construction in Steveston South Dominant Period of Construction - 1991-2000

Population by Religion in Steveston South



Population by Home Languages in Steveston South

C)%	10%	20%	30%	40%	50%	60%	70%	80%
English									75.5%
Cantonese		6.1%							
Multiple Languages		4.3%							
Chinese n.o.s	3	3.7%							
Mandarin	3	8.5%							
Other Languages	1.2	.%							
Russian	1.1	%							
Japanese	0.9	%							
Spanish	0.7	%							
Tagalog	0.5	%							
French	0.5	%							
Korean	0.39								
Persian	0.39								
Arabic	0.29								
Panjabi	0.19								
Hindi	0.19								
German	0.19								
Portuguese	0.19								
Polish	0.19								
Czech	0.19								
Turkish	0.19								
Serbian	0.19								
Romanian	0.19								
Ukrainian	0.19								
Vietnamese	0.0%								
Tamil	0.0%								
Urdu Bongali	0.09								
Bengali	0.09								
Gujarati	0.09								
Greek	0.0%								
Italian Aboriginal Languages	0.0%								
Aboriginal Languages Somali	0.0%								
Creoles	0.09								
Creatian	0.09								
Hungarian	0.09								
Dutch	0.0%								
Duich	0.07	0							