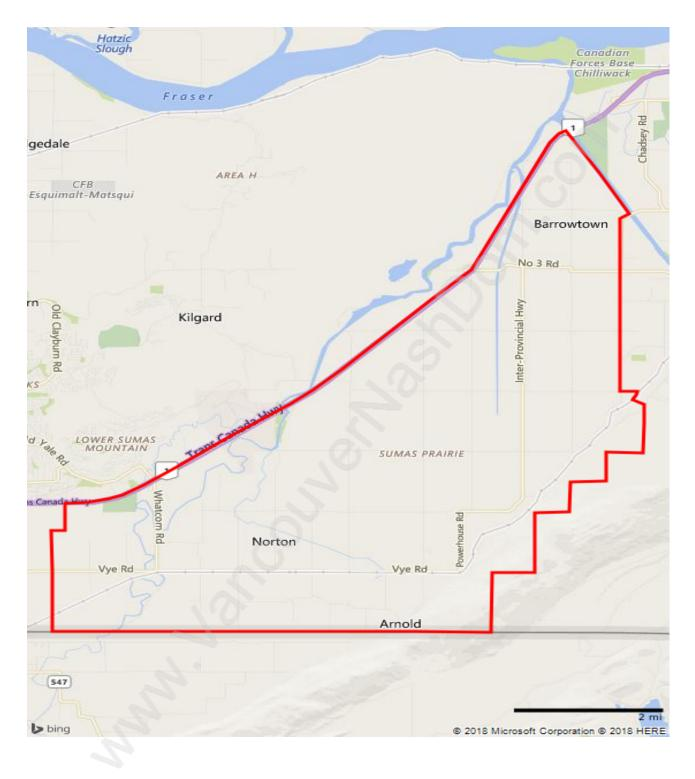
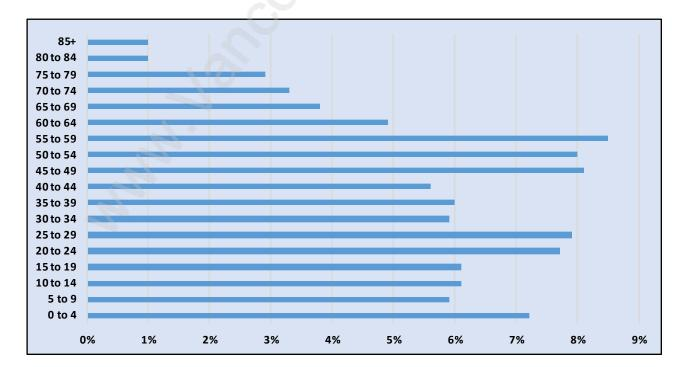
Sumas Prairie





Population Trends in Sumas Prairie

Population by Age in Sumas Prairie

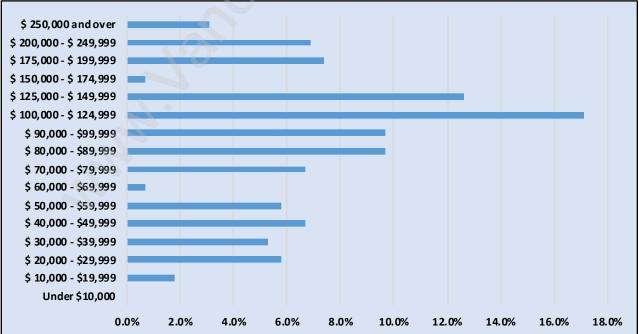


Total Population Age 15 - 2,202

Population Age 15+ by Income Status in Sumas Prairie

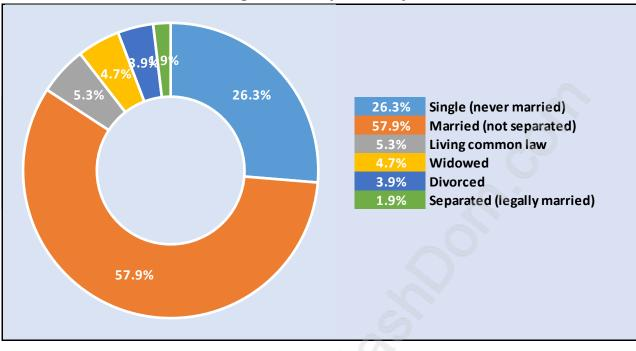
Households by Income in Sumas Prairie

Total Number of Households - 808 / Average Household Income - \$108,986

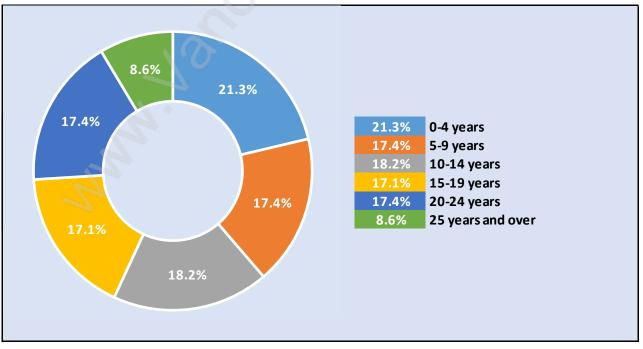


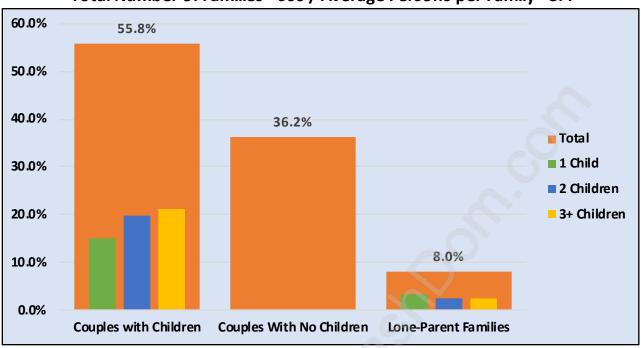
Families in Sumas Prairie

Average Persons per Family - 3.4



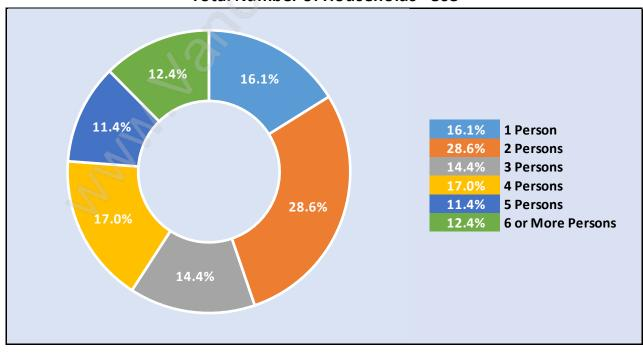
Children at Home in Sumas Prairie Total Number of Children at Home - 932



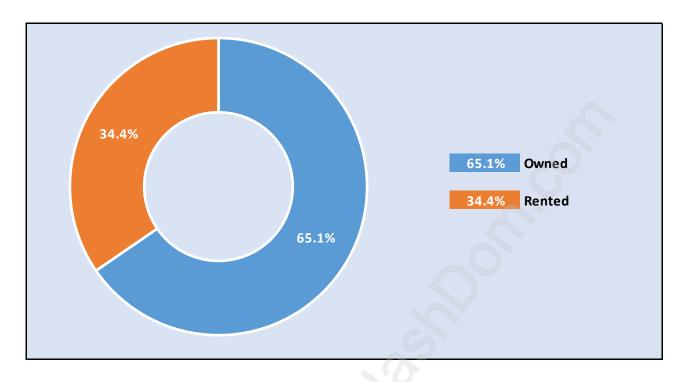


Family Structure in Sumas Prairie Total Number of Families - 660 / Average Persons per Family - 3.4

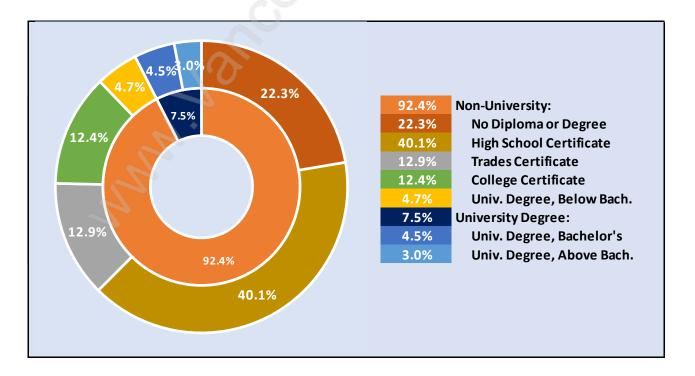
Households by Household Size in Sumas Prairie Total Number of Households - 808

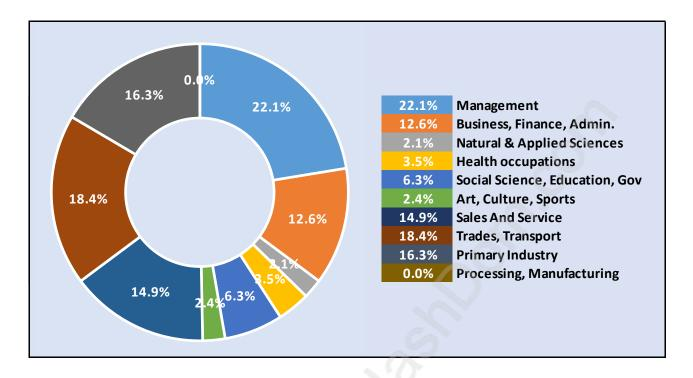


Dwellings in Sumas Prairie

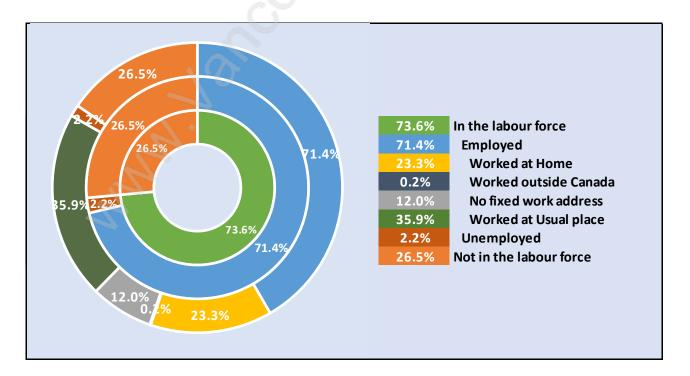


Population Age 15+ in Sumas Prairie

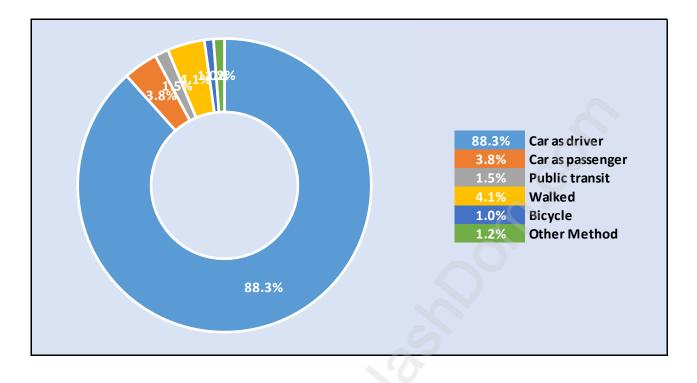




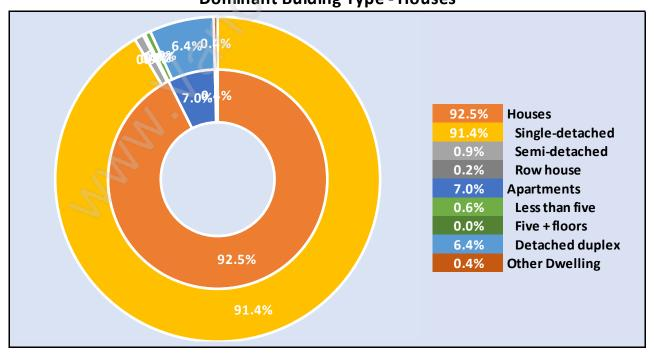
Labour Force Participation in Sumas Prairie

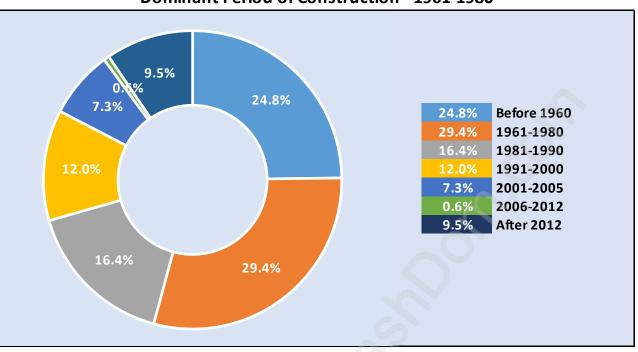


Travel To Work in (from) Sumas Prairie



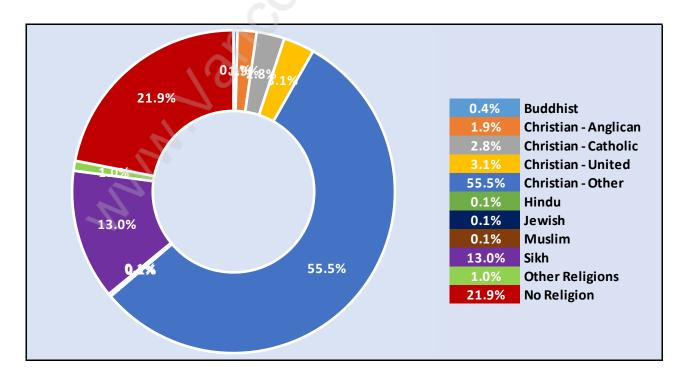
Occupied Dwellings by Structure Type in Sumas Prairie Dominant Bulding Type - Houses





Private Dwellings by Period of Construction in Sumas Prairie Dominant Period of Construction - 1961-1980

Population by Religion in Sumas Prairie



Population by Home Languages in Sumas Prairie

	0% 1	0%	20%	30%	40%	50%	60%	70%	80%	90%	100%
English										86.09	%
Panjabi		8.8%	Ś								
Multiple Languages	2.7	%									
German	0.6%										
Taga log	0.3%										
Other Languages	0.3%										
Japanese	0.3%										
Russian	0.3%										
Dutch	0.3%										
Hindi	0.2%										
French	0.2%										
Mandarin	0.1%										
Spanish	0.1%										
Cantonese	0.0%										
Chinese n.o.s	0.0%										
Vietnamese	0.0%										
Tamil	0.0%										
Urdu	0.0%										
Bengali	0.0%										
Gujarati	0.0%										
Korean	0.0%										
Persian	0.0%										
Portuguese	0.0%										
Arabic	0.0%										
Greek	0.0%										
Polish	0.0%										
Italian	0.0%										
Aboriginal Languages	0.0%										
Somali	0.0%										
Czech	0.0%										
Turkish	0.0%										
Serbian	0.0%										
Creoles	0.0%										
Croatian	0.0%										
Hungarian	0.0%										
Romanian	0.0%										
Ukrainian	0.0%										