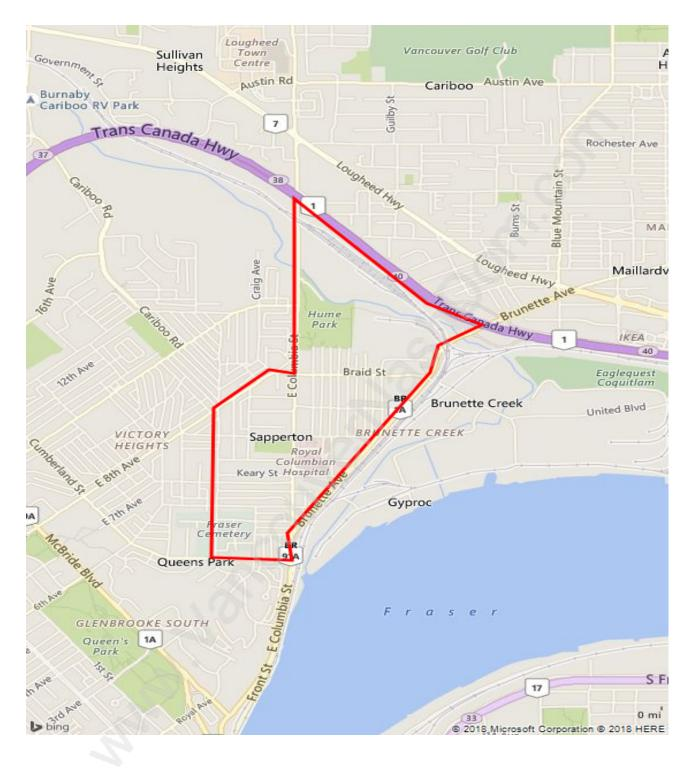
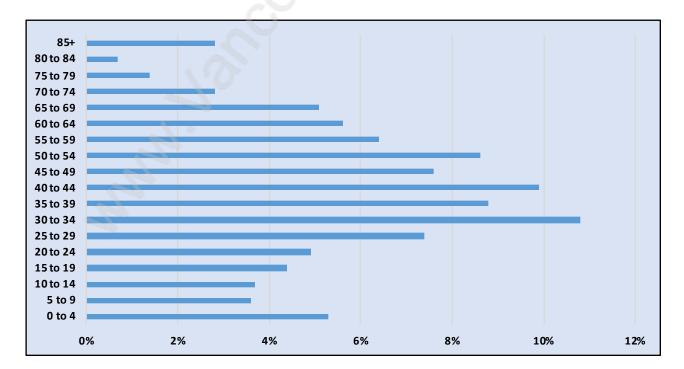
Supperton





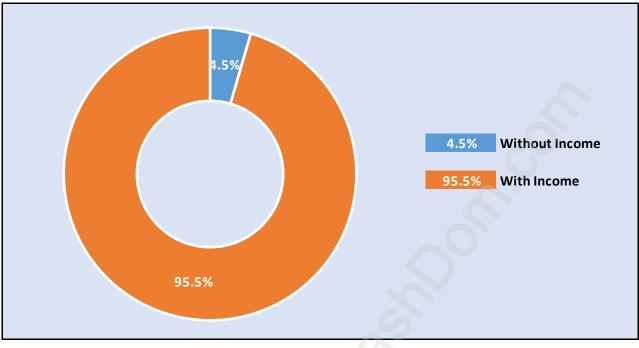
Population Trends in Supperton

Population by Age in Supperton



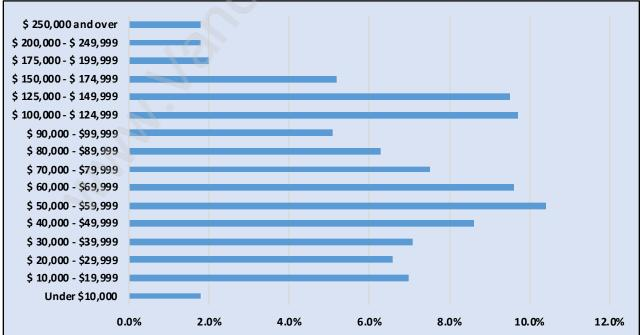
Population Age 15+ by Income Status in Supperton

Total Population Age 15 - 4,091



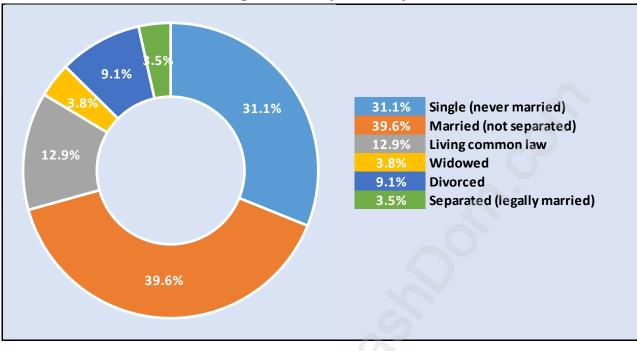
Households by Income in Supperton



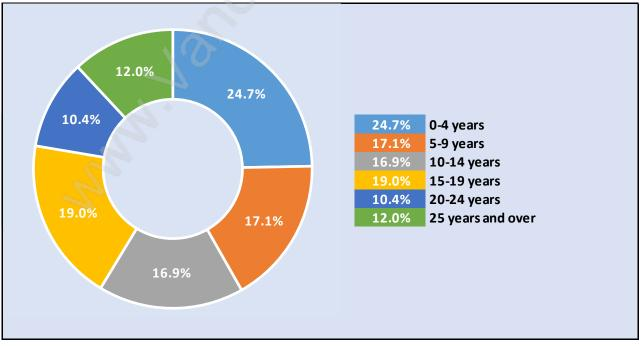


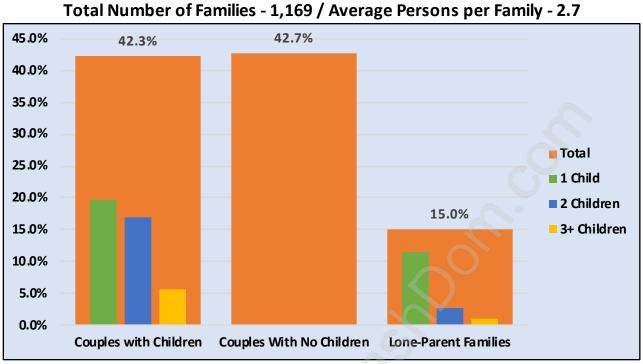
Families in Supperton

Average Persons per Family - 2.7



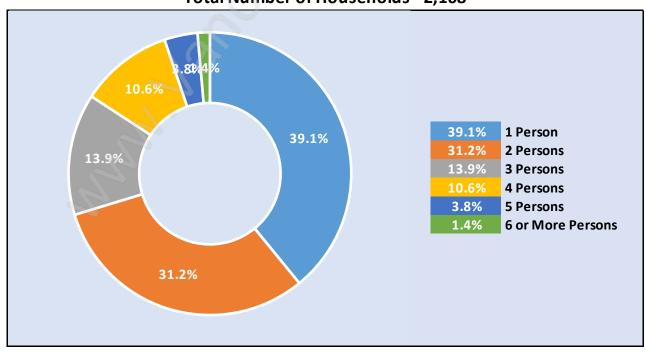
Children at Home in Supperton Total Number of Children at Home - 1,035



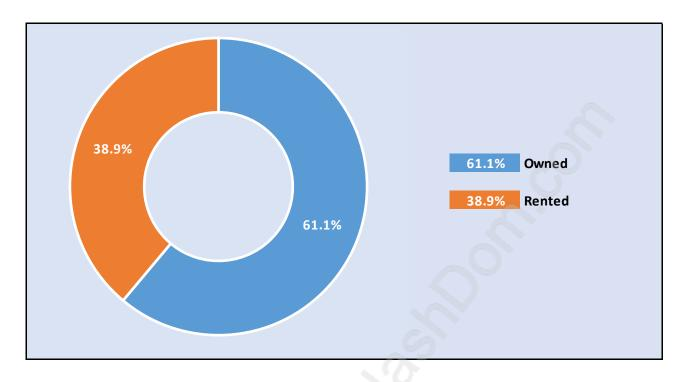


Family Structure in Supperton

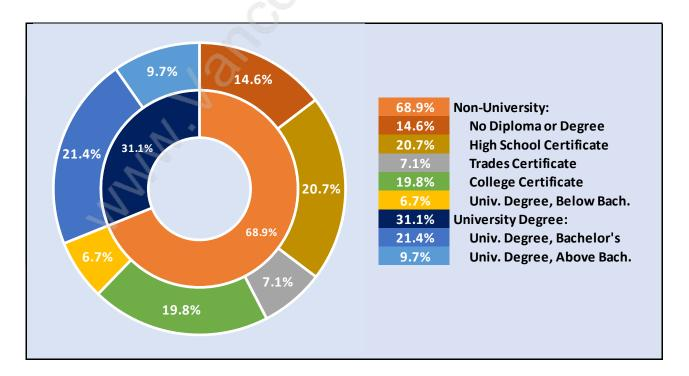
Households by Household Size in Supperton Total Number of Households - 2,168

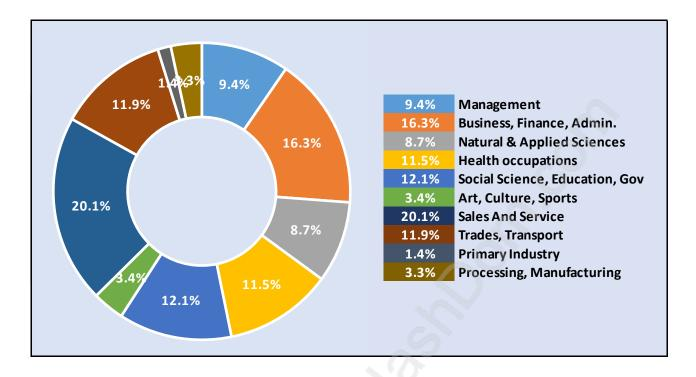


Dwellings in Supperton

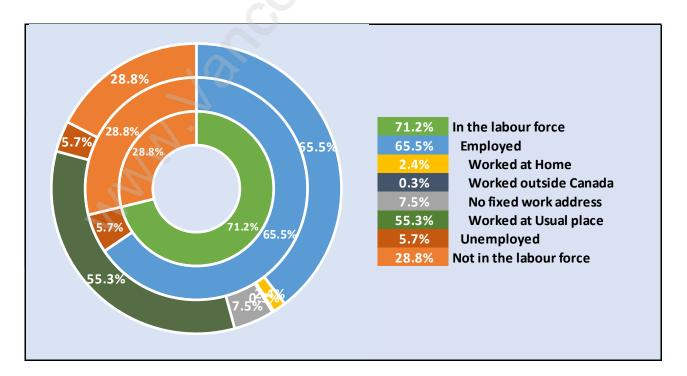


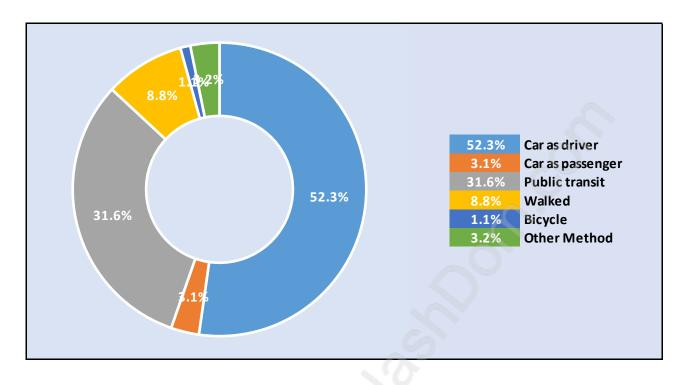
Population Age 15+ in Supperton



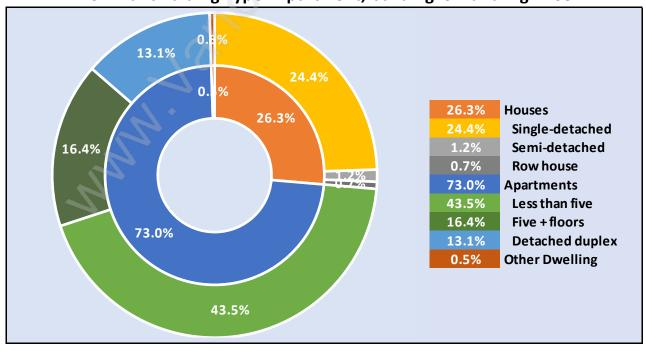


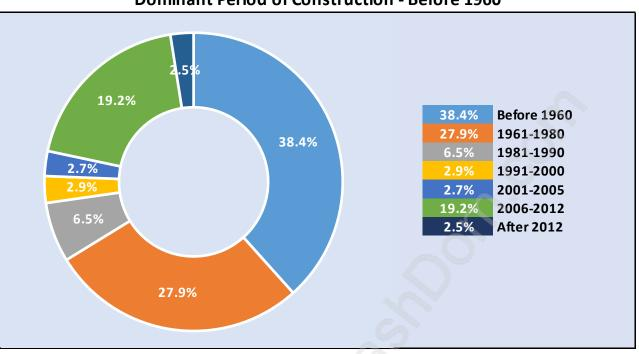
Labour Force Participation in Supperton





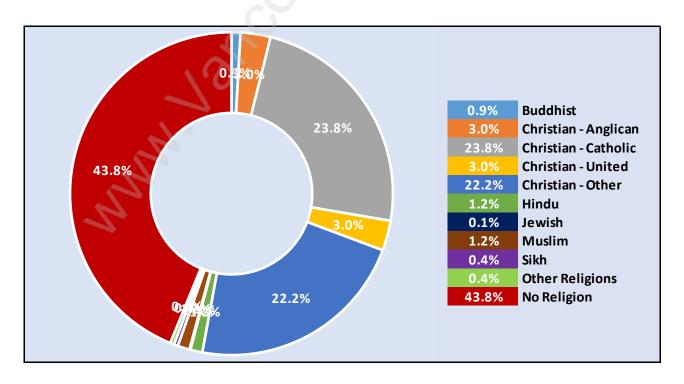
Occupied Dwellings by Structure Type in Supperton Dominant Bulding Type - Apartment, building low and high rise





Private Dwellings by Period of Construction in Supperton Dominant Period of Construction - Before 1960

Population by Religion in Supperton



Population by Home Languages in Supperton

	0% 109	% 20 %	30%	40%	50%	60%	70%	80%	90%
English								8	32.2%
Multiple Languages	5.19	%							
Tagalog	2.7%								
Other Languages	2.2%								
Mandarin	1.0%								
Cantonese	0.9%								
Chinese n.o.s	0.8%								
Spanish	0.7%								
Korean	0.7%								
Persian	0.4%								
Panjabi	0.3%								
Portuguese	0.3%								
Arabic	0.3%								
French	0.3%								
Russian	0.3%								
Polish	0.3%								
Romanian	0.3%								
Hindi	0.2%								
Czech	0.2%								
Vietnamese	0.1%								
Bengali	0.1%								
Japanese	0.1%								
Serbian	0.1%								
Croatian	0.1%								
Hungarian	0.1%								
Tamil	0.0%								
Urdu	0.0%								
Gujarati	0.0%								
German	0.0%								
Greek	0.0%								
Italian	0.0%								
Aboriginal Languages	0.0%								
Somali	0.0%								
Turkish	0.0%								
Creoles	0.0%								
Dutch	0.0%								
Ukrainian	0.0%								