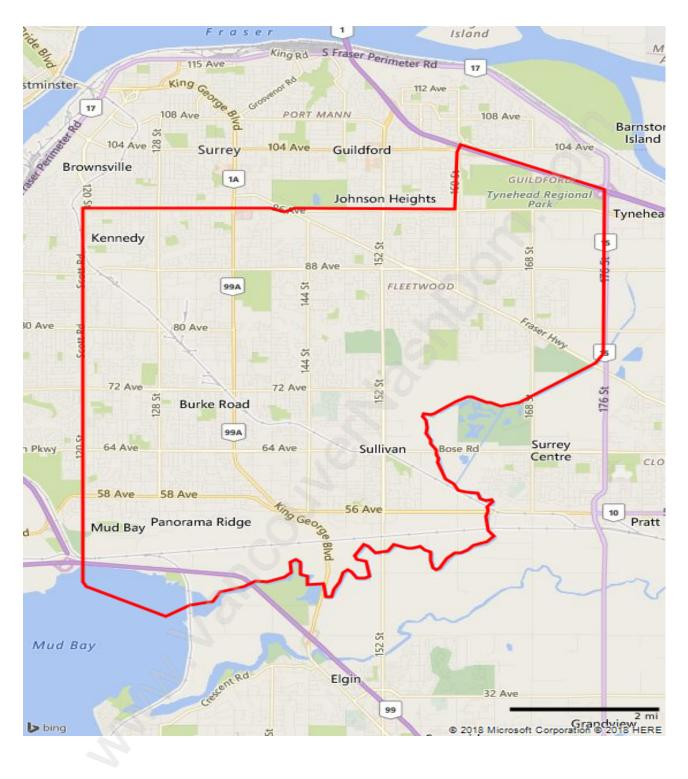
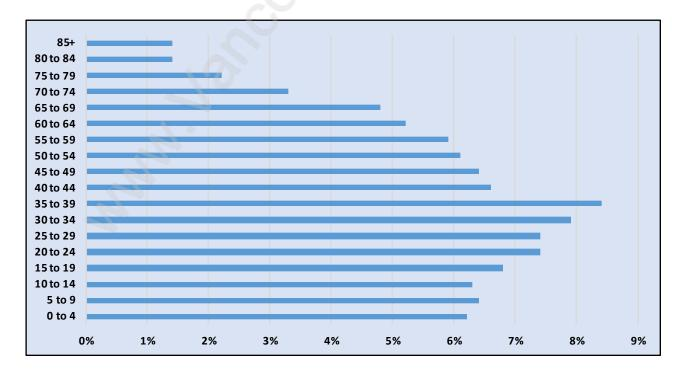
Surrey





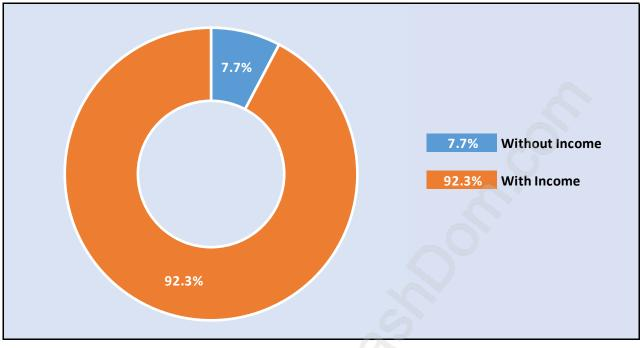
Population Trends in Surrey

Population by Age in Surrey



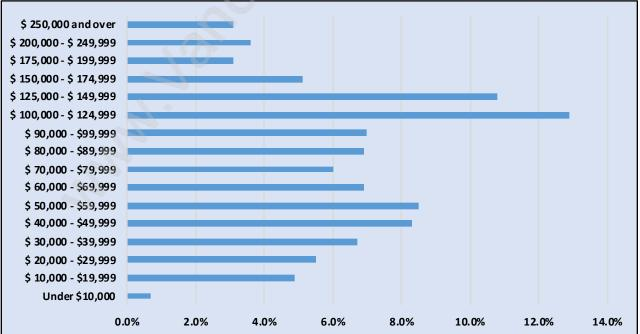
Population Age 15+ by Income Status in Surrey

Total Population Age 15 - 210,597

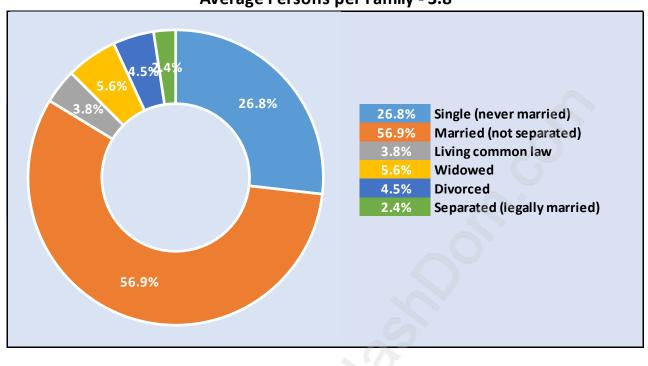


Households by Income in Surrey

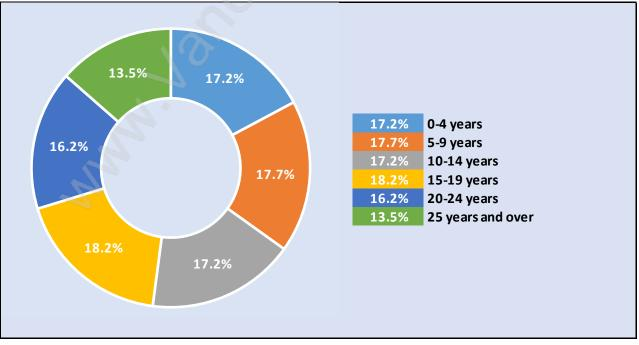
Total Number of Households - 73,425 / Average Household Income - \$100,088



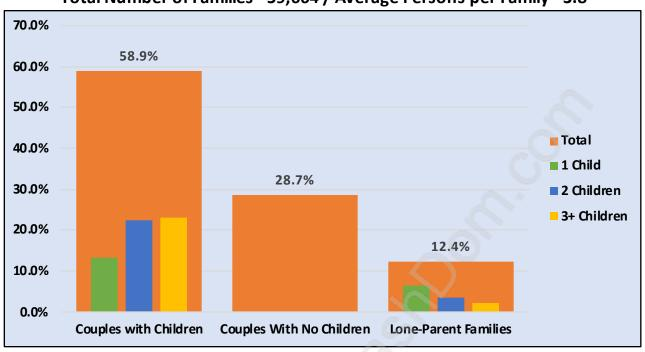
Families in Surrey Average Persons per Family - 3.8



Children at Home in Surrey Total Number of Children at Home - 93,937

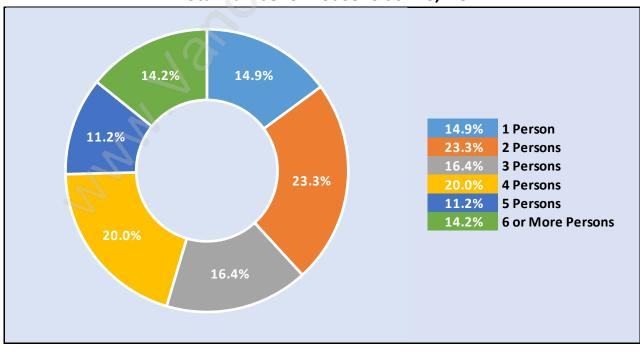


Family Structure in Surrey

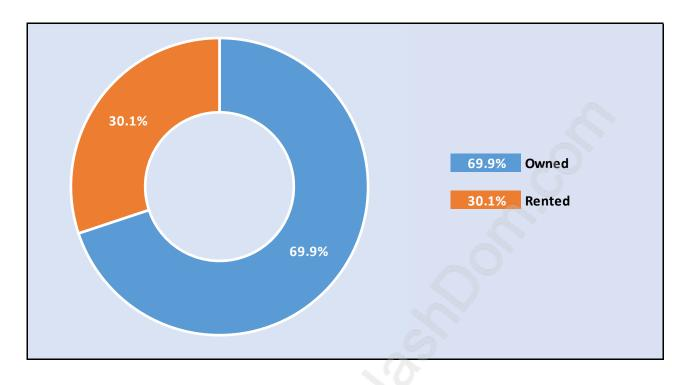


Total Number of Families - 59,664 / Average Persons per Family - 3.8

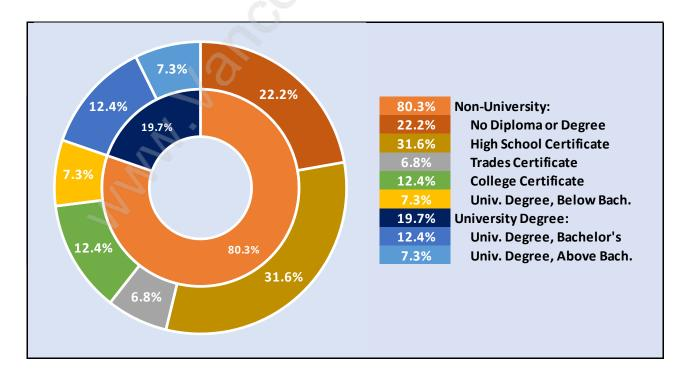
Households by Household Size in Surrey Total Number of Households - 73,425

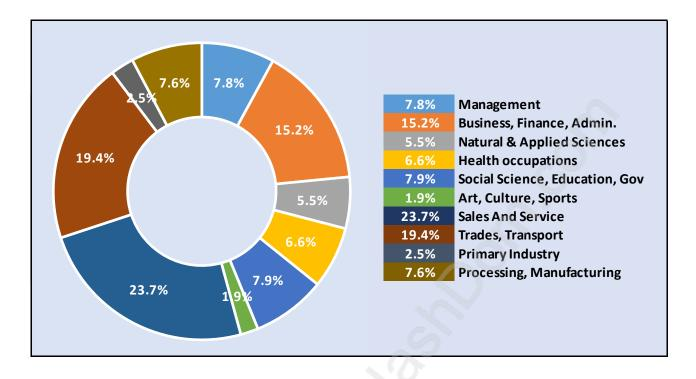


Dwellings in Surrey

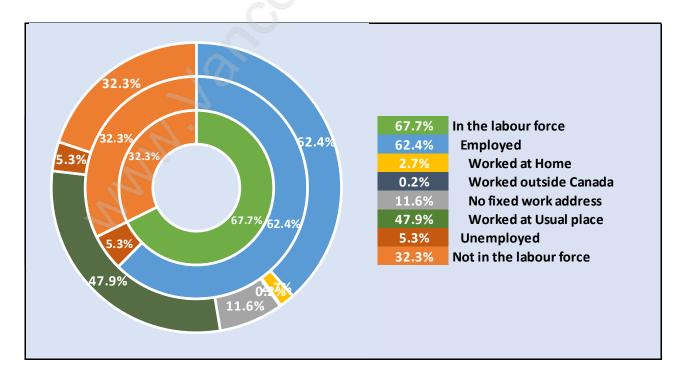


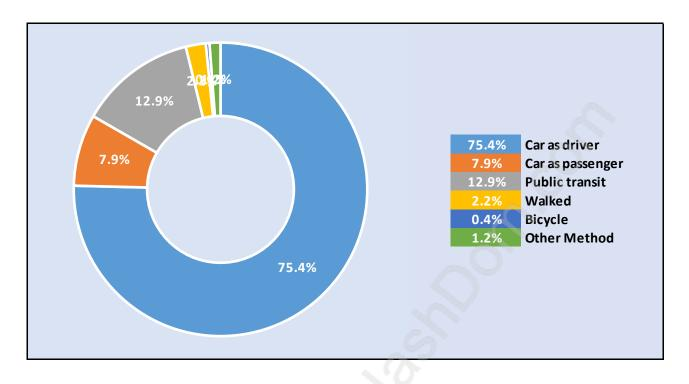
Population Age 15+ in Surrey





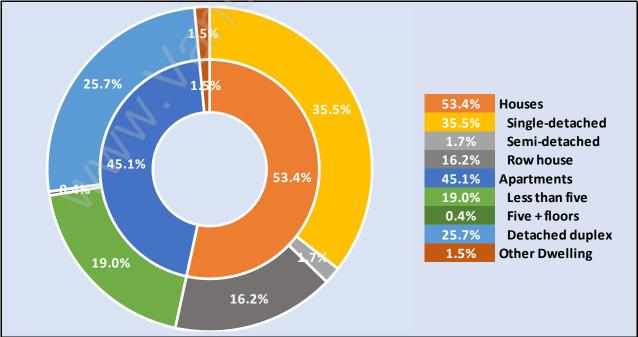
Labour Force Participation in Surrey



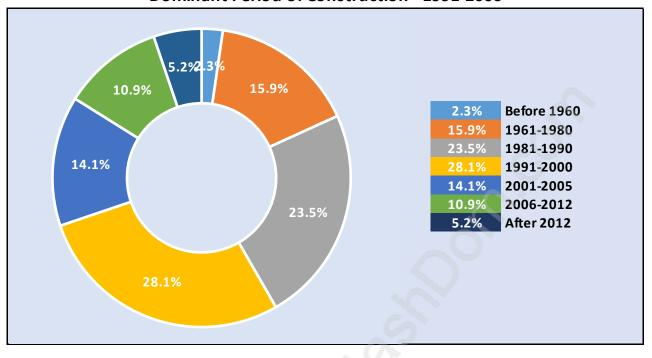


Occupied Dwellings by Structure Type in Surrey

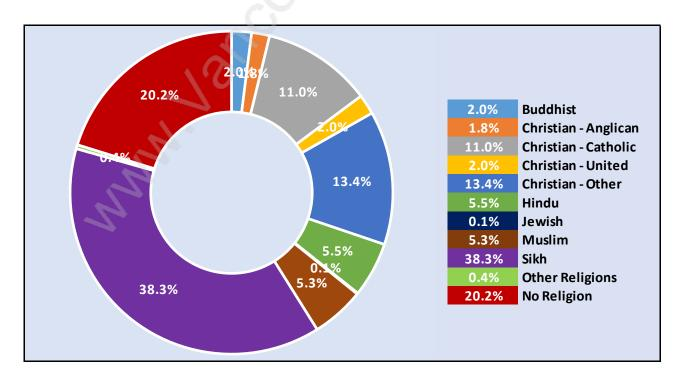
Dominant Bulding Type - Houses



Private Dwellings by Period of Construction in Surrey Dominant Period of Construction - 1991-2000



Population by Religion in Surrey



Population by Home Languages in Surrey

	0%	10%	20%	30%	40%	50%	60%
Englist	ו ד					49.6%	0
Panjab				28.1%			
Multiple Language		9.8%					
Hind	i 2. 1%						
Tagalog	g 1.3 %						
Other Languages	s 1.2%						
Urdu	J 1.2%						
Vietnames	e 1.0%						
Mandarir	า 🚺 0.9%						
Chinese n.o.s	s 0.7%						
Spanisł	า 0.7%						
Korea	n 0.6%						
Cantonese	e 0.5%						
Persia	า 0.4%						
Arabio	0.3%						
Gujarat	i 0.2%						
French	· · · · · · · · · · · · · · · · · · ·						
Polis							
Tami							
Bengal							
Germar	()						
Japanese							
Portuguese							
Russiar							
Italiar							
Somal							
Hungaria							
Romania							
Greel							
Aboriginal Language							
Czect							
Turkish							
Serbiar							
Creoles							
Croatia							
Dutch							
Ukrainiar	n 0.0%						