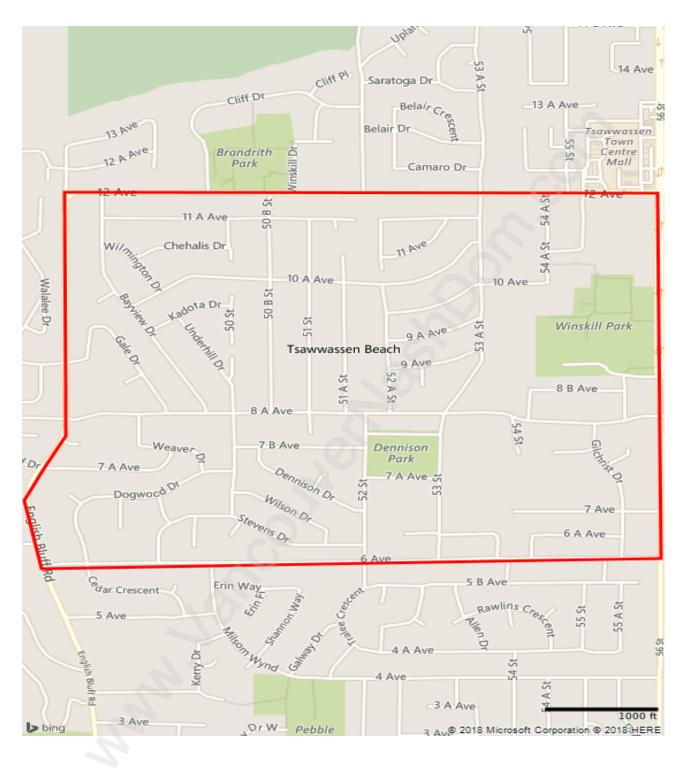
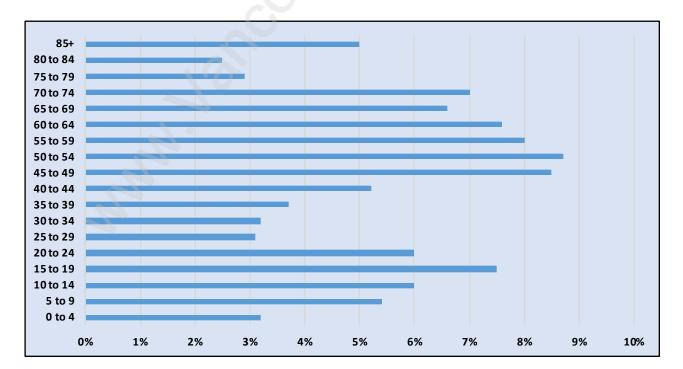
Tsawwassen Central



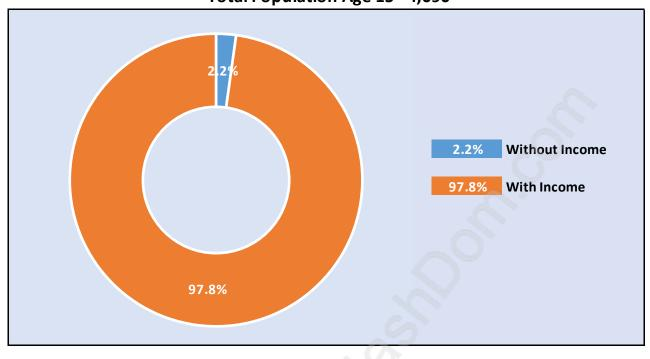


Population Trends in Tsawwassen Central

Population by Age in Tsawwassen Central

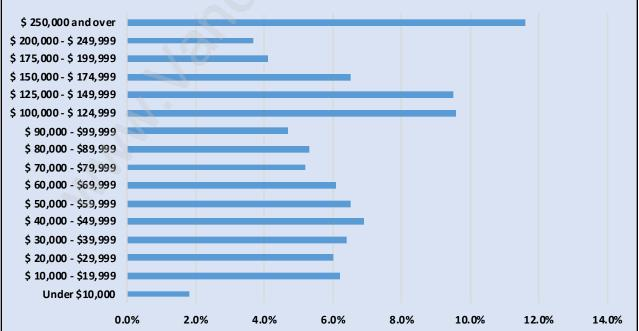


Population Age 15+ by Income Status in Tsawwassen Central Total Population Age 15 - 4,090



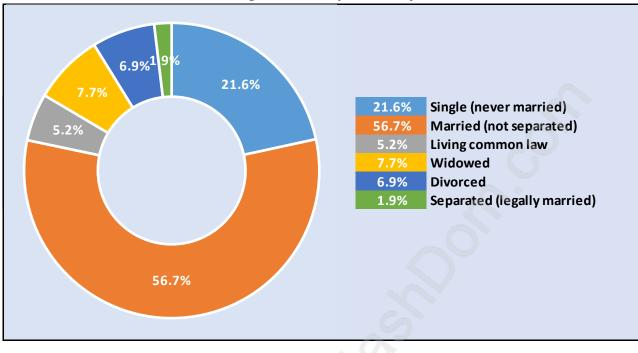
Households by Income in Tsawwassen Central



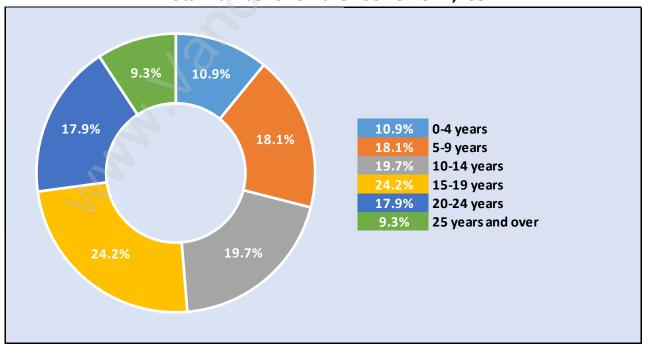


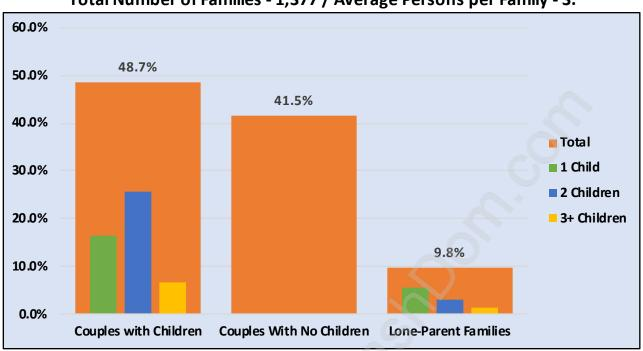
Families in Tsawwassen Central

Average Persons per Family - 3



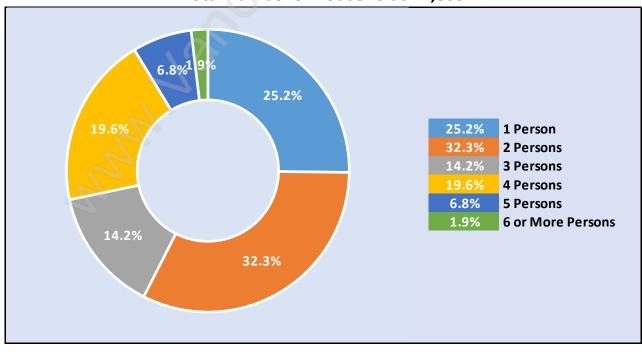
Children at Home in Tsawwassen Central Total Number of Children at Home - 1,468

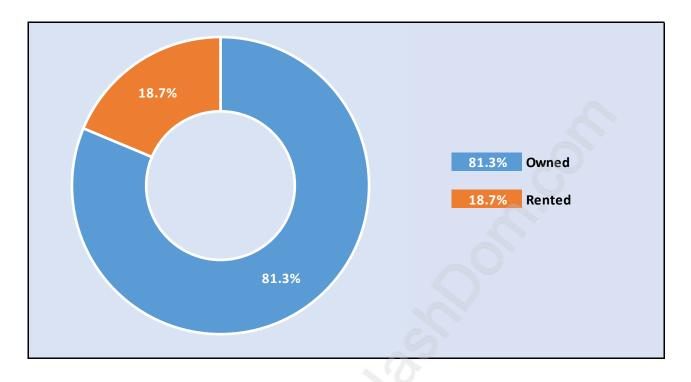




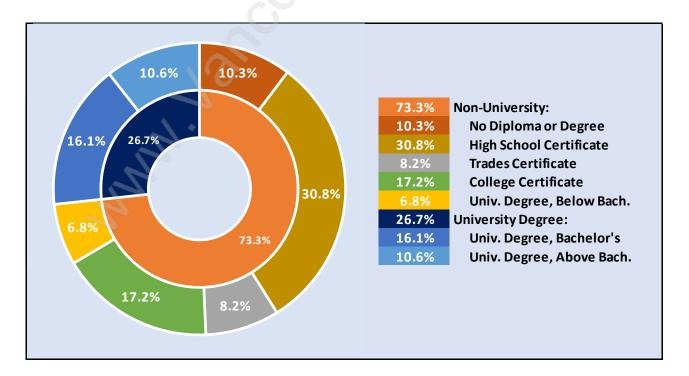
Family Structure in Tsawwassen Central Total Number of Families - 1,377 / Average Persons per Family - 3.

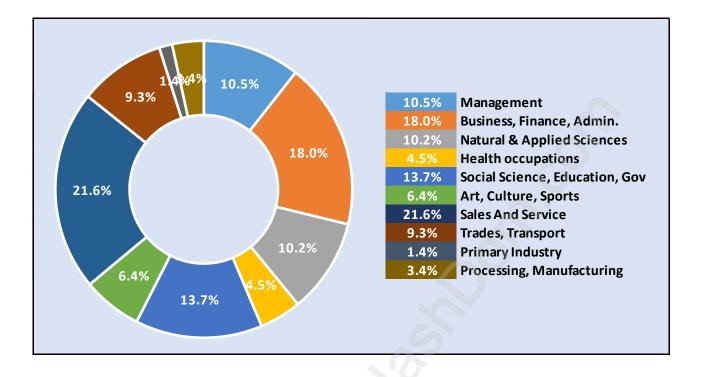
Households by Household Size in Tsawwassen Central Total Number of Households - 1,860



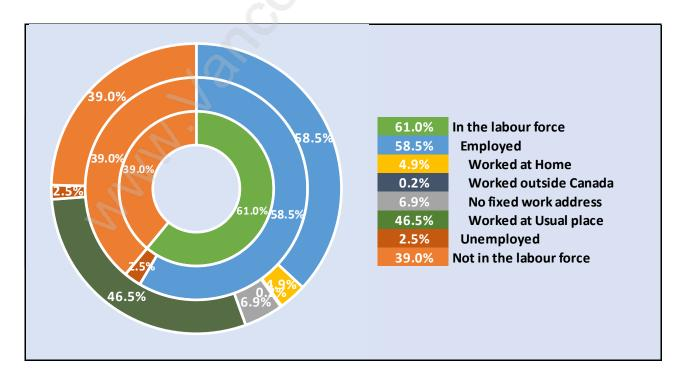


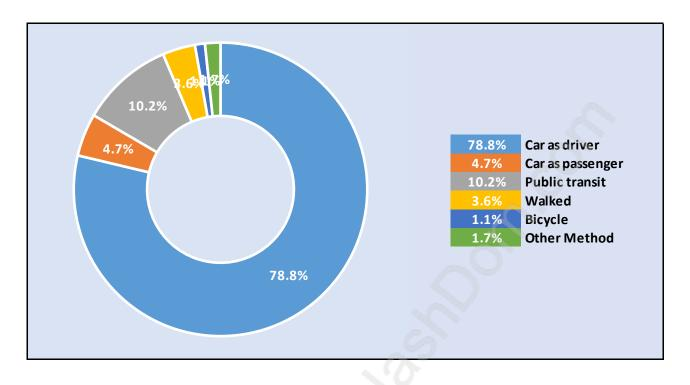
Population Age 15+ in Tsawwassen Central



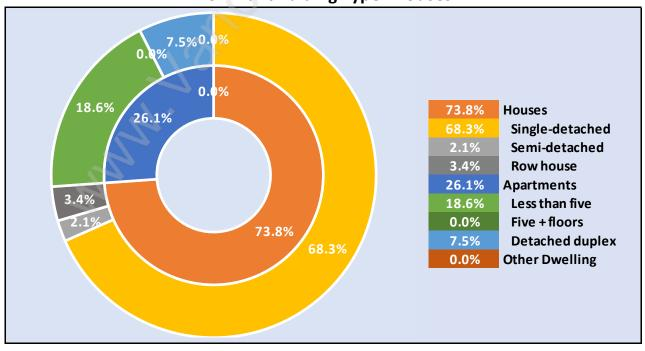


Labour Force Participation in Tsawwassen Central

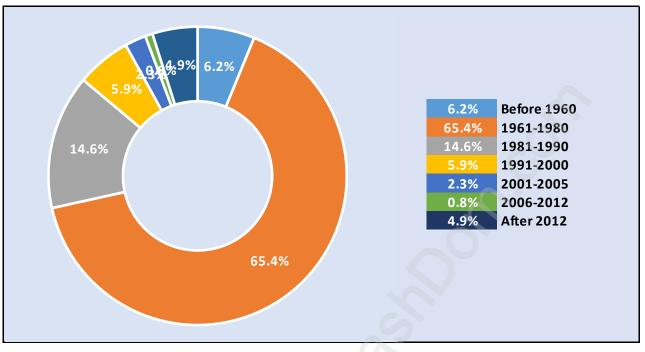




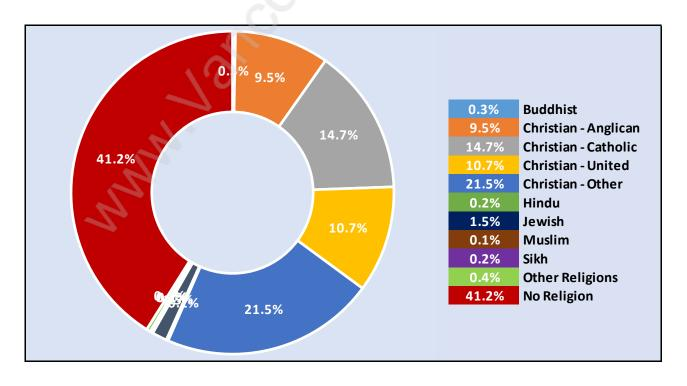
Occupied Dwellings by Structure Type in Tsawwassen Central Dominant Bulding Type - Houses



Private Dwellings by Period of Construction in Tsawwassen Central Dominant Period of Construction - 1961-1980



Population by Religion in Tsawwassen Central



Population by Home Languages in Tsawwassen Central

	0%	10%	20%	30%	40%	50%	60%	70%	80%	90%	100%
English											94.1%
Multiple Languages		3%									
Other Languages		.7%									
Mandarin		.7%									
French	0	.6%									
Chinese n.o.s	0.	4%									
Panjabi	0.	3%									
German	0.	3%									
Cantonese	0.	2%									
Hindi	0.	2%									
Spanish	0.	2%									
Tagalog	0.	1%									
Japanese	0.	1%									
Persian	0.	1%									
Portuguese	0.	1%									
Arabic	0.	1%									
Greek	0.	1%									
Russian	0.	1%									
Polish	0.	1%									
Italian	0.	1%									
Czech	0.	1%									
Romanian	0.	1%									
Vietnamese	0.	0%									
Tamil	0.	0%									
Urdu	0.	0%									
Bengali	0.	0%									
Gujarati	0.	0%									
Korean	0.	0%									
Aboriginal Languages	0.	0%									
Somali	0.	0%									
Turkish	0.	0%									
Serbian	0.	0%									
Creoles	0.	0%									
Croatian	0.	0%									
Hungarian	0.	0%									
Dutch	0.	0%									
Ukrainian		0%									