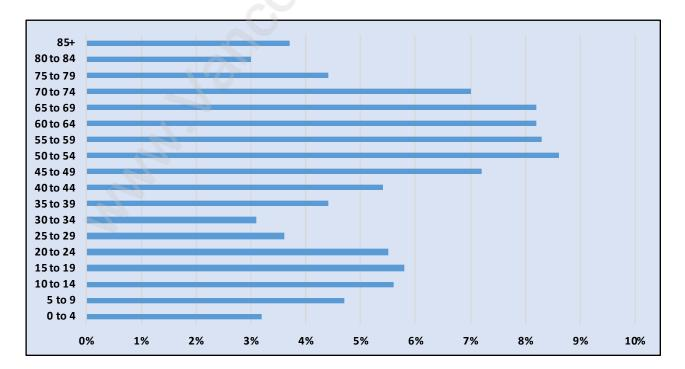
#### Tsawwassen



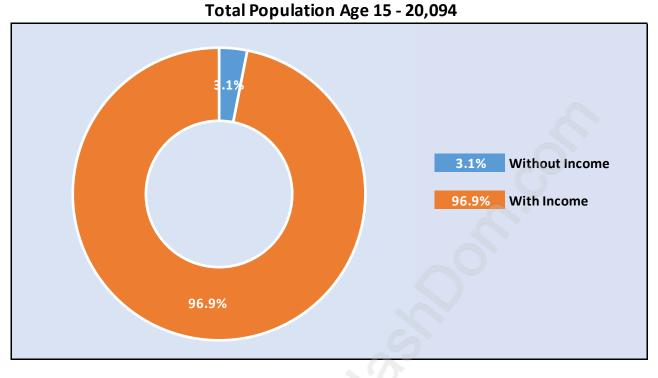


## **Population Trends in Tsawwassen**

Population by Age in Tsawwassen

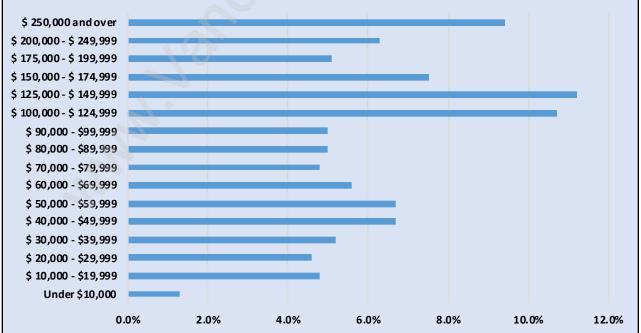


# Population Age 15+ by Income Status in Tsawwassen



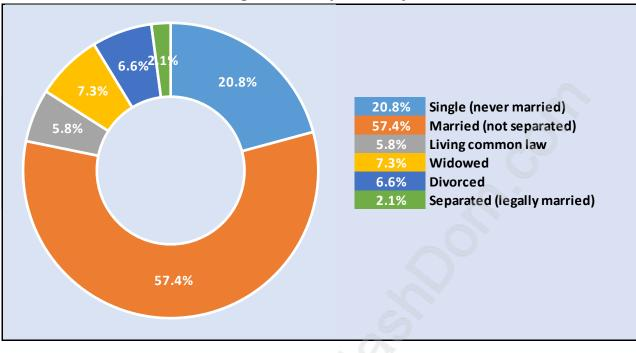
#### Households by Income in Tsawwassen



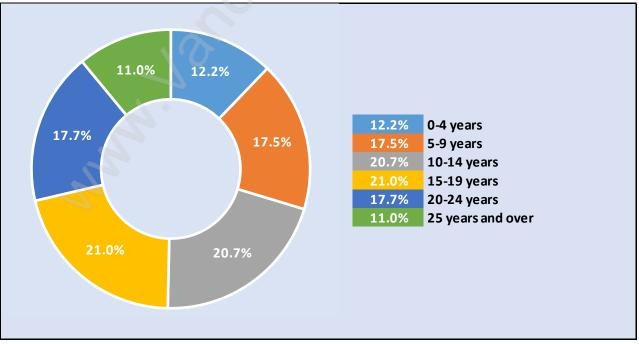


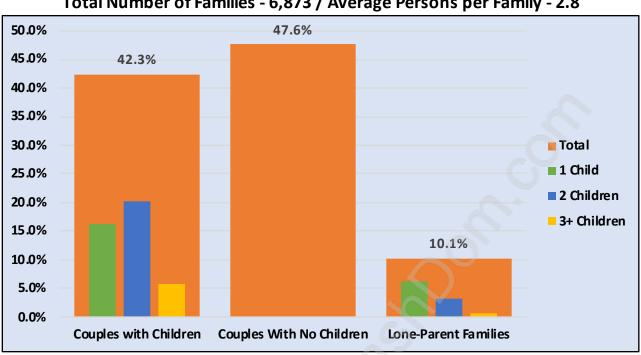
#### Families in Tsawwassen

**Average Persons per Family - 2.8** 



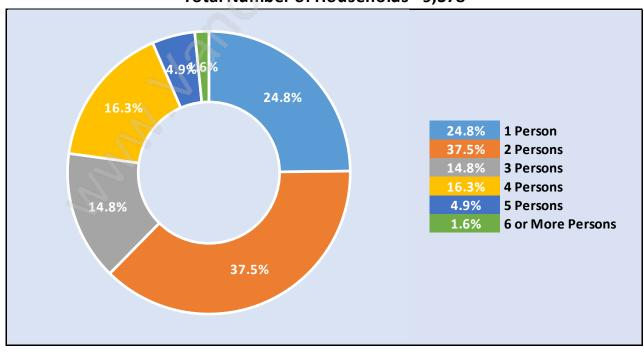
# Children at Home in Tsawwassen Total Number of Children at Home - 6,279



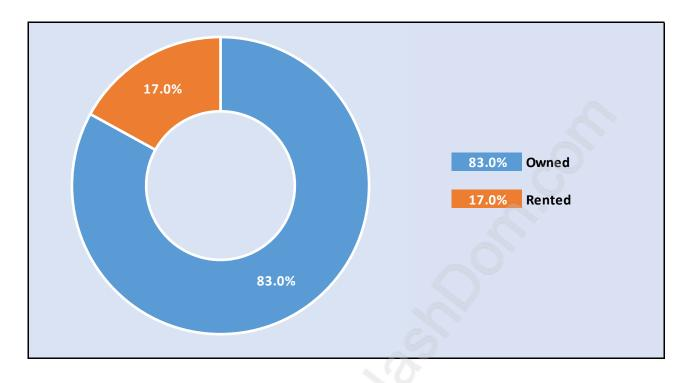


## Family Structure in Tsawwassen Total Number of Families - 6,873 / Average Persons per Family - 2.8

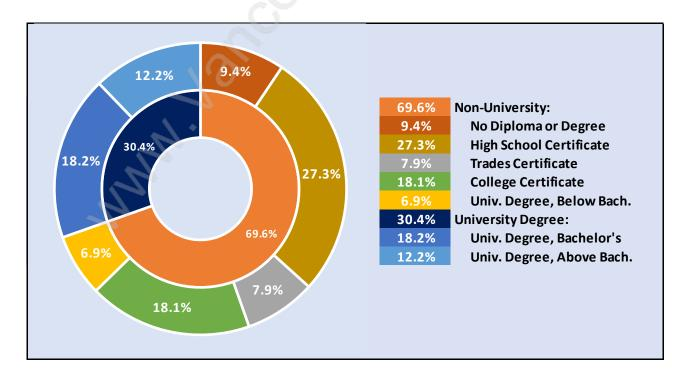
## Households by Household Size in Tsawwassen Total Number of Households - 9,378

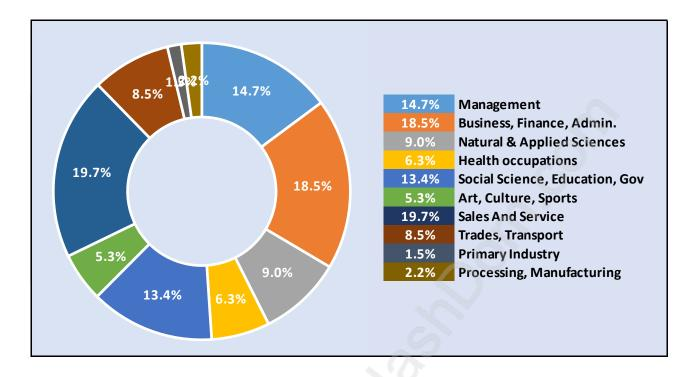


#### **Dwellings in Tsawwassen**

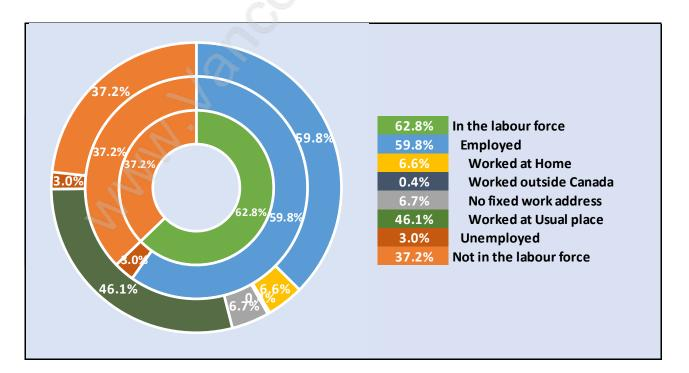


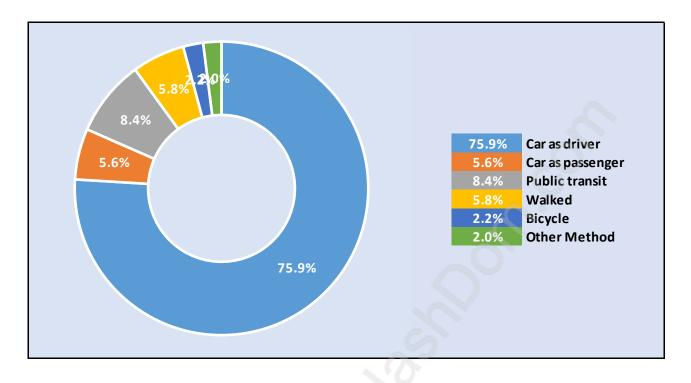
### Population Age 15+ in Tsawwassen



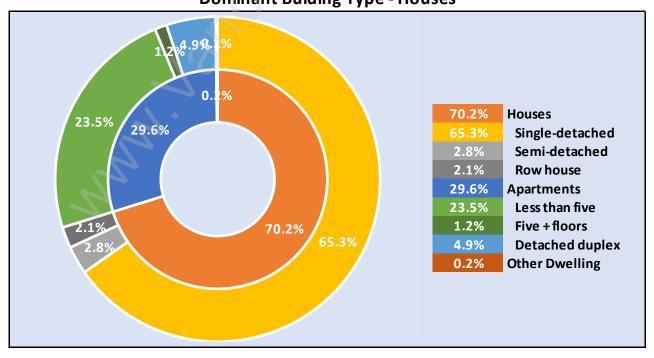


#### Labour Force Participation in Tsawwassen

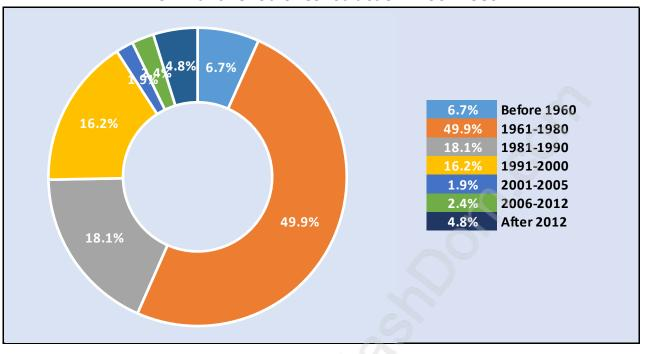




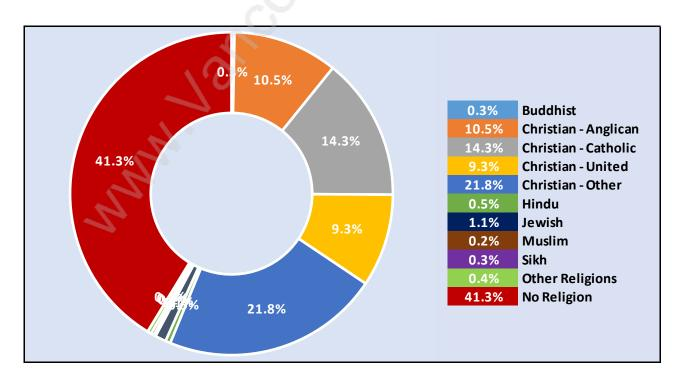
# Occupied Dwellings by Structure Type in Tsawwassen Dominant Bulding Type - Houses



### Private Dwellings by Period of Construction in Tsawwassen Dominant Period of Construction - 1961-1980



### Population by Religion in Tsawwassen



# Population by Home Languages in Tsawwassen

	0%	10%	20%	30%	40%	50%	60%	70%	80%	90%	100%
English											94.0%
Multiple Languages	1.5	%									
Other Languages	0.5%	6									
Mandarin	0.5%	6									
French	0.5%	6									
Chinese n.o.s	0.4%	6									
Cantonese	0.3%	6									
German	0.3%	6									
Korean	0.3%	6									
Panjabi	0.2%	6									
Tagalog	0.2%	6									
Spanish	0.2%	6									
Russian	0.2%	6									
Hindi	0.1%	6									
Ja panes e	0.1%	6									
Persian	0.1%	6									
Polish	0.1%	6									
Italian	0.1%	6									
Czech	0.1%	6									
Romanian	0.1%	6									
Vietna mes e	0.0%	6									
Tamil	0.0%	6									
Urdu	0.0%	6									
Bengali	0.0%	6									
Gujarati	0.0%	6									
Portuguese	0.0%	6									
Arabic	0.0%	6									
Greek	0.0%	6									
Aboriginal Languages	0.0%	6									
Somali	0.0%	6									
Turkish	0.0%	6									
Serbian	0.0%	6									
Creoles	0.0%	6									
Croatian	0.0%	6									
Hungarian	0.0%	6									
Dutch	0.0%										
Ukrainian	0.0%										