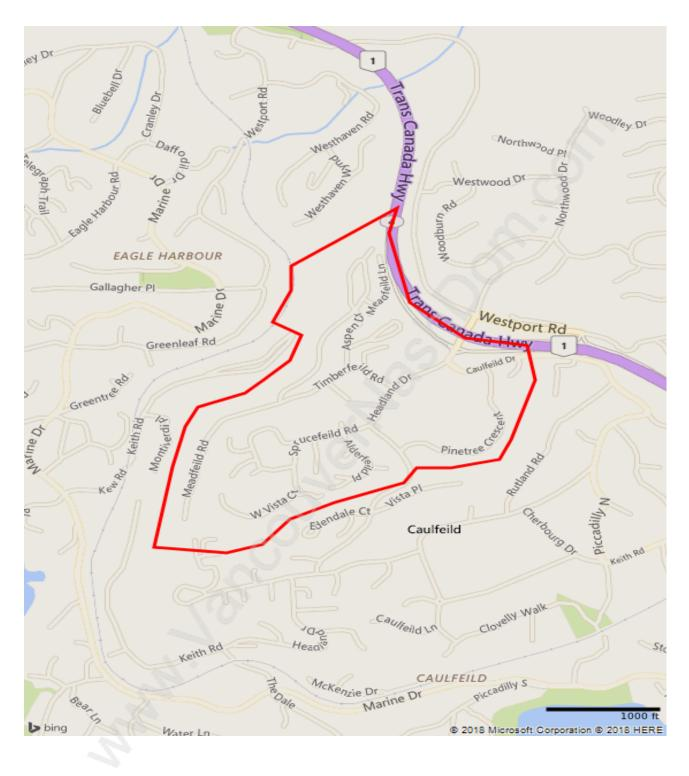
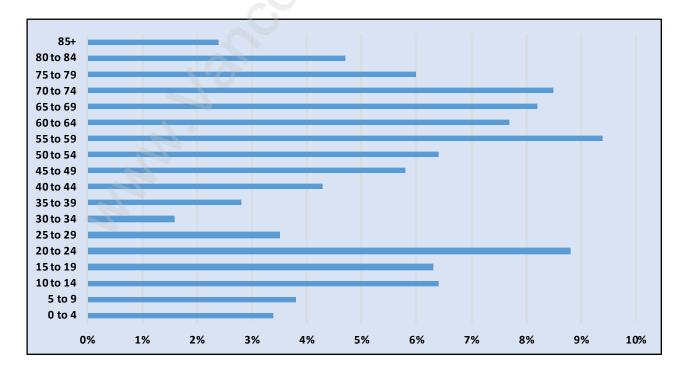
## **Upper Caulfeild**

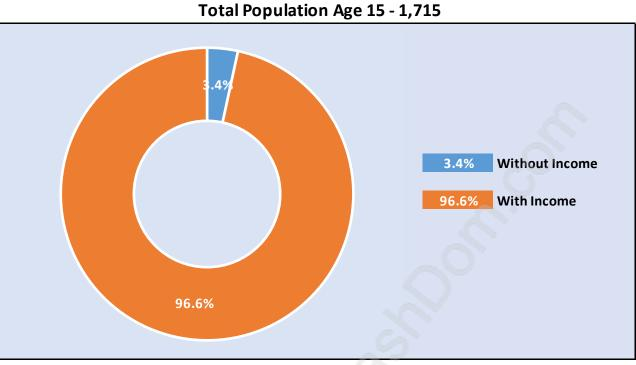


**Population Trends in Upper Caulfeild** 



# Population by Age in Upper Caulfeild

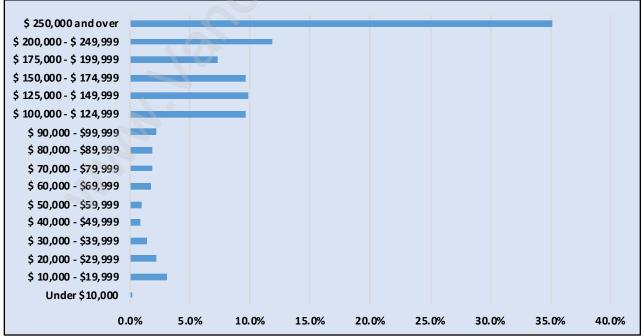




# Population Age 15+ by Income Status in Upper Caulfeild

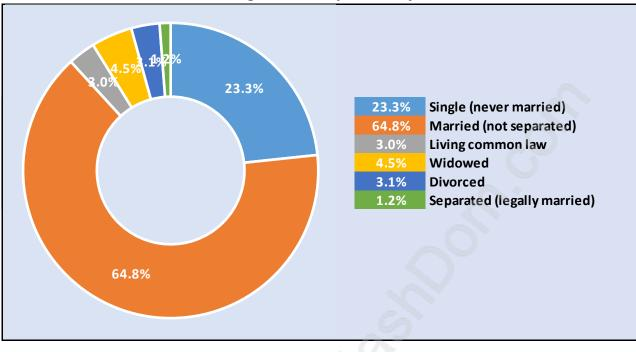
# Households by Income in Upper Caulfeild

Total Number of Households - 757 / Average Household Income - \$318,616

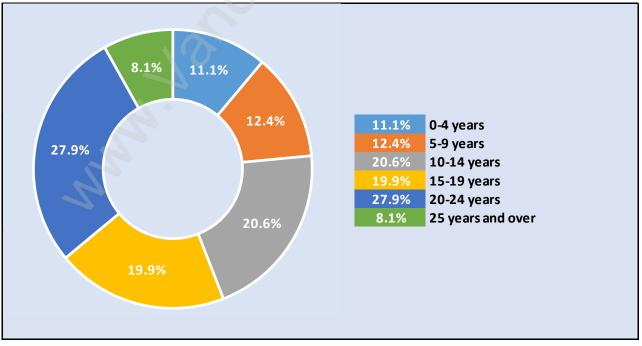


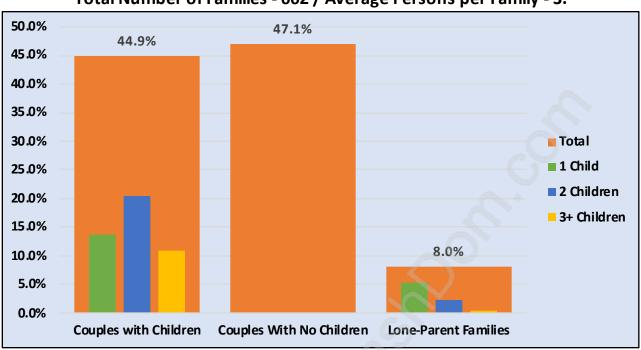
#### **Families in Upper Caulfeild**

**Average Persons per Family - 3** 



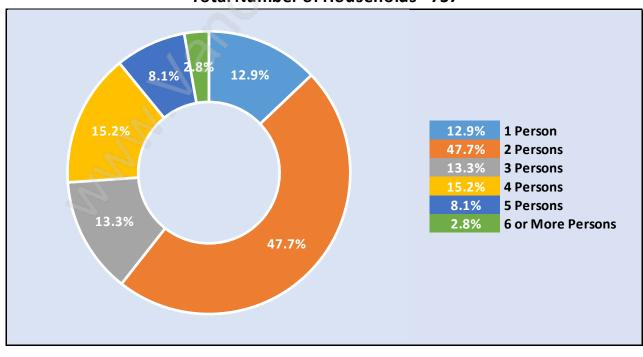
# Children at Home in Upper Caulfeild Total Number of Children at Home - 628



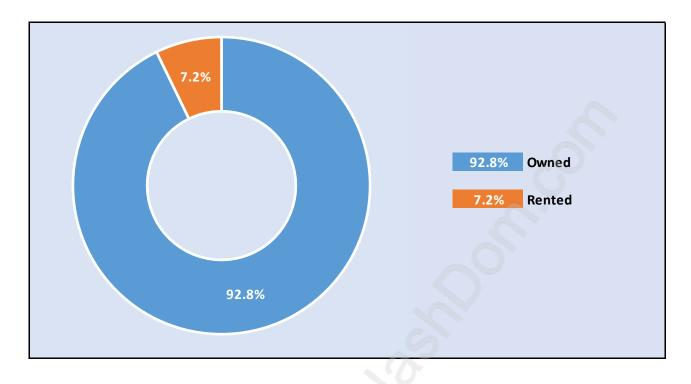


## Family Structure in Upper Caulfeild Total Number of Families - 662 / Average Persons per Family - 3.

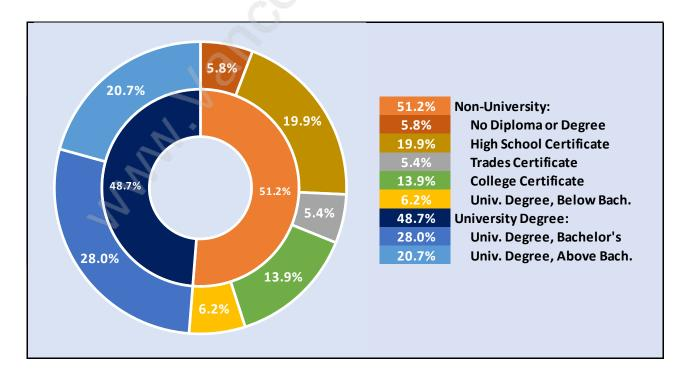
#### Households by Household Size in Upper Caulfeild Total Number of Households - 757

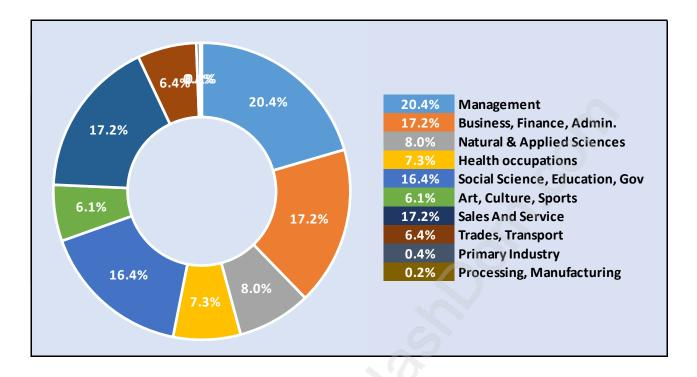


#### **Dwellings in Upper Caulfeild**

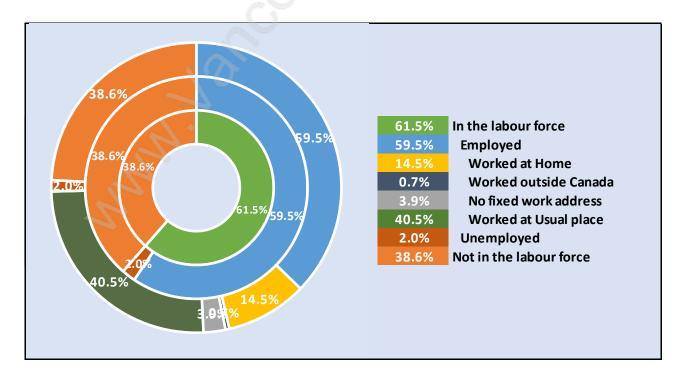


#### Population Age 15+ in Upper Caulfeild

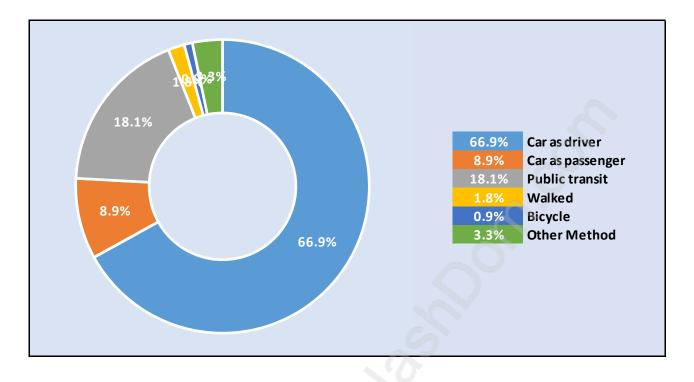




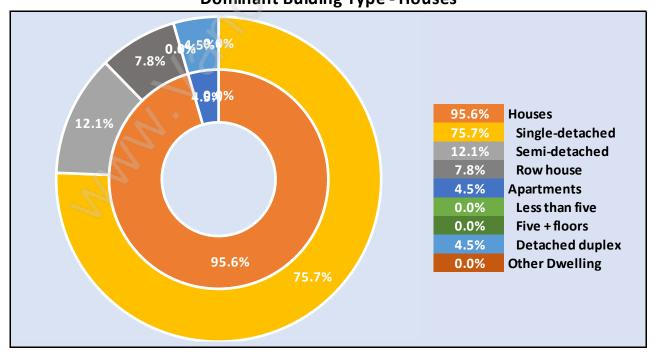
#### Labour Force Participation in Upper Caulfeild



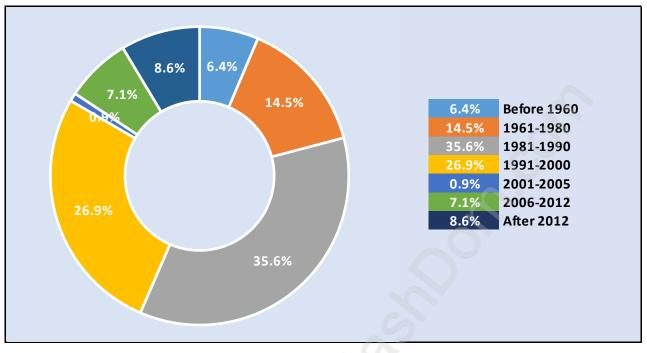
#### Travel To Work in (from) Upper Caulfeild



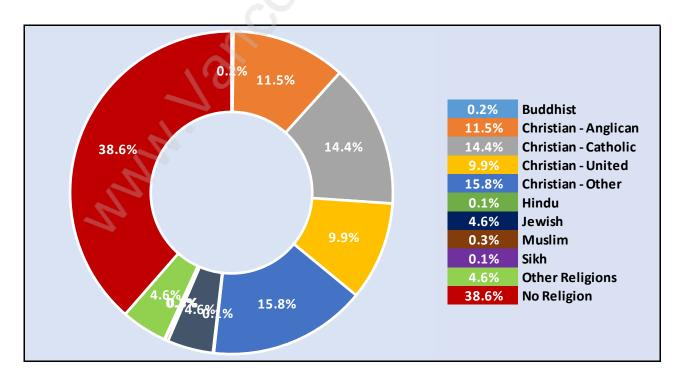
# Occupied Dwellings by Structure Type in Upper Caulfeild Dominant Bulding Type - Houses



#### Private Dwellings by Period of Construction in Upper Caulfeild Dominant Period of Construction - 1981-1990



# Population by Religion in Upper Caulfeild



# Population by Home Languages in Upper Caulfeild

	0% 10	% 20%	<b>30</b> %	40%	50%	60%	70%	80%	90%	100%
English									89	.5%
Multiple Languages	2.8%									
Persian	1.7%									
Other Languages	1.4%									
Chinese n.o.s	1.1%									
Spanish	1.0%									
German	0.5%									
Mandarin	0.4%									
Korean	0.4%									
Russian	0.2%									
Italian	0.2%									
Dutch	0.2%									
Taga log	0.1%									
Gujarati	0.1%									
Portuguese	0.1%									
Arabic	0.1%									
Turkish	0.1%									
Hungarian	0.1%									
Panjabi	0.0%									
Cantonese	0.0%									
Vietnamese	0.0%									
Hindi	0.0%									
Tamil	0.0%									
Urdu	0.0%									
Bengali	0.0%									
Japanese	0.0%									
French	0.0%									
Greek	0.0%									
Polish	0.0%									
Aboriginal Languages	0.0%									
Somali	0.0%									
Czech	0.0%									
Serbian	0.0%									
Creoles	0.0%									
Croatian	0.0%									
Romanian	0.0%									
Ukrainian	0.0%									