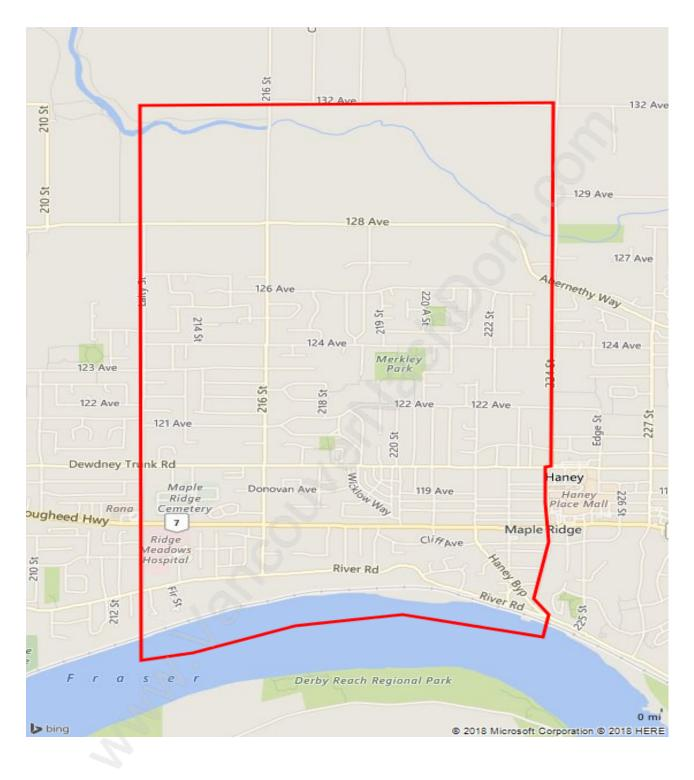
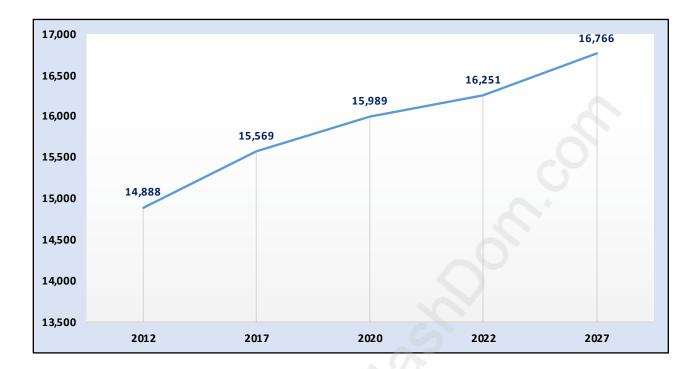
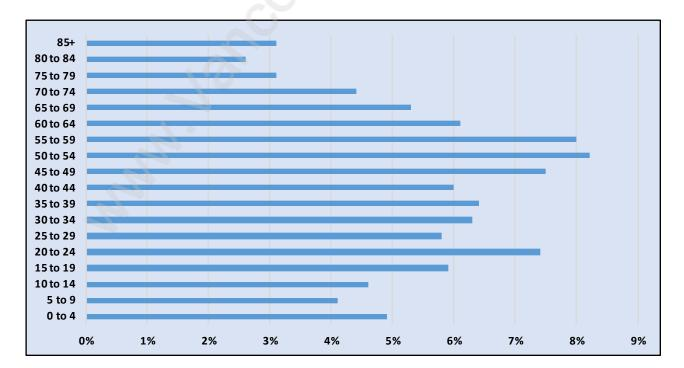
#### West Central



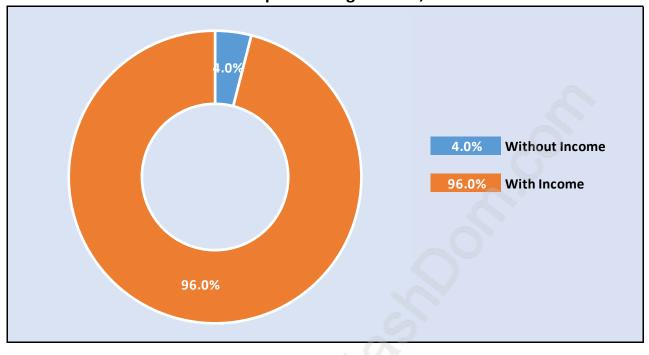


## **Population Trends in West Central**

# Population by Age in West Central

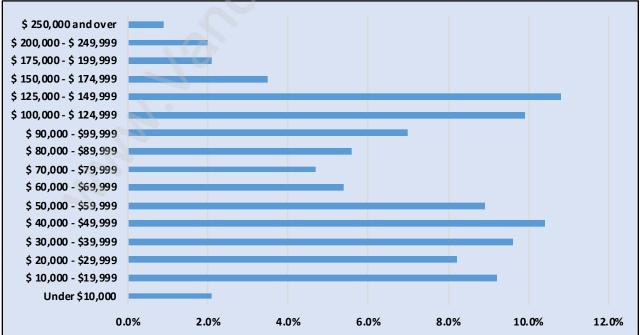


## Population Age 15+ by Income Status in West Central Total Population Age 15 - 13,070



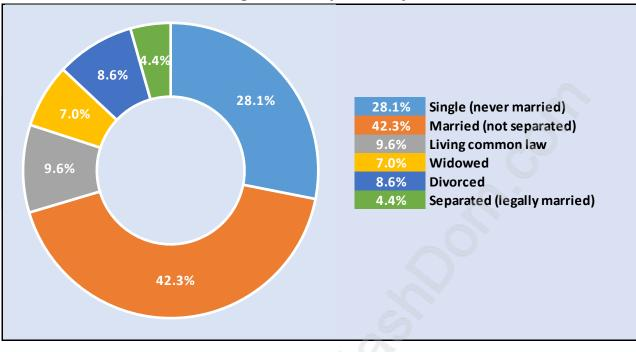
#### Households by Income in West Central



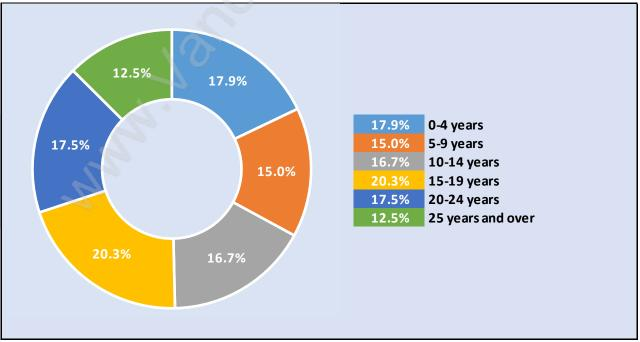


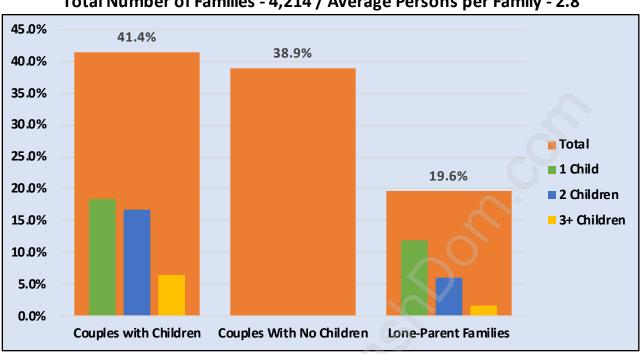
#### **Families in West Central**

**Average Persons per Family - 2.8** 



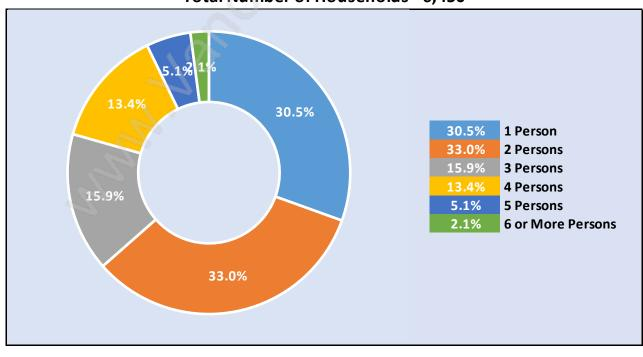
# Children at Home in West Central Total Number of Children at Home - 4,216



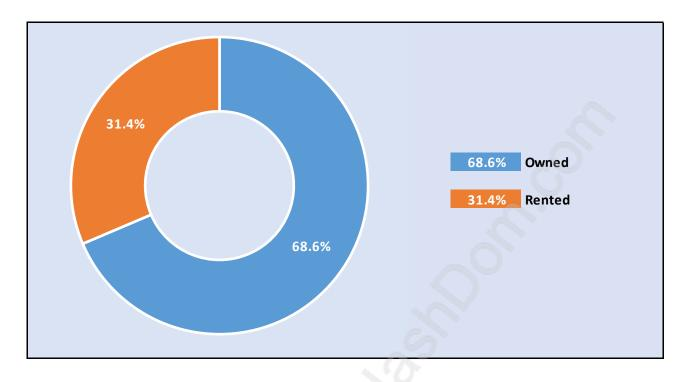


# Family Structure in West Central Total Number of Families - 4,214 / Average Persons per Family - 2.8

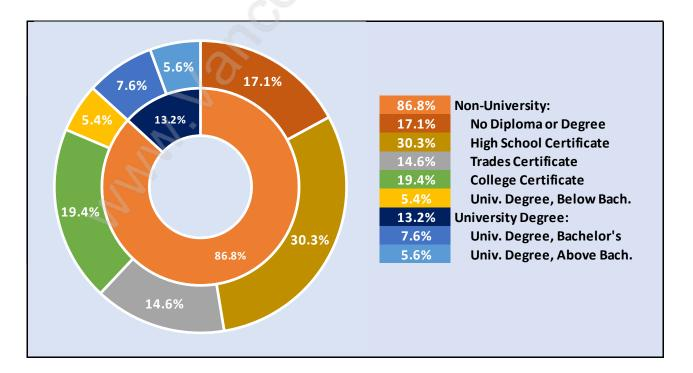
## Households by Household Size in West Central Total Number of Households - 6,450

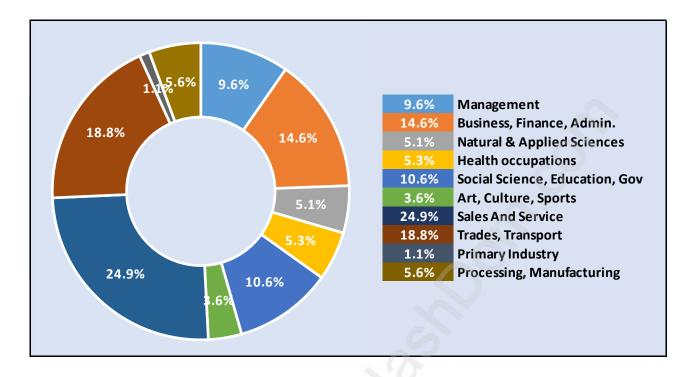


#### **Dwellings in West Central**

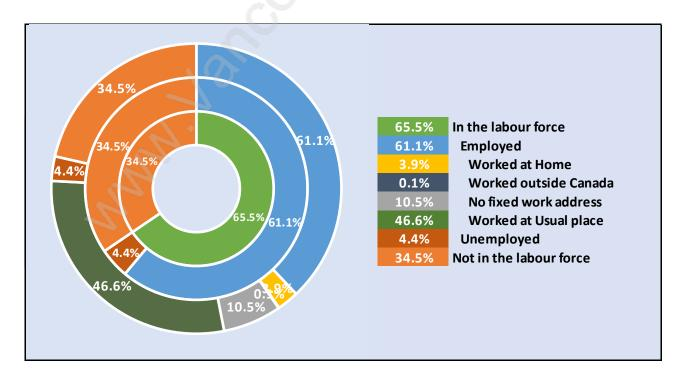


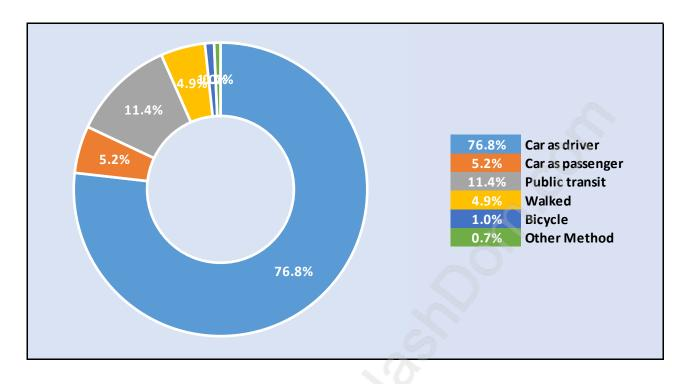
#### Population Age 15+ in West Central



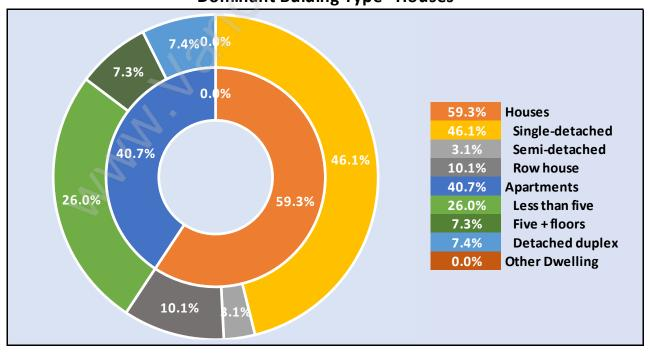


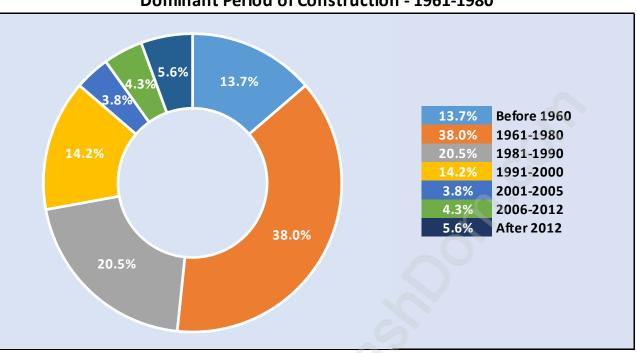
#### Labour Force Participation in West Central





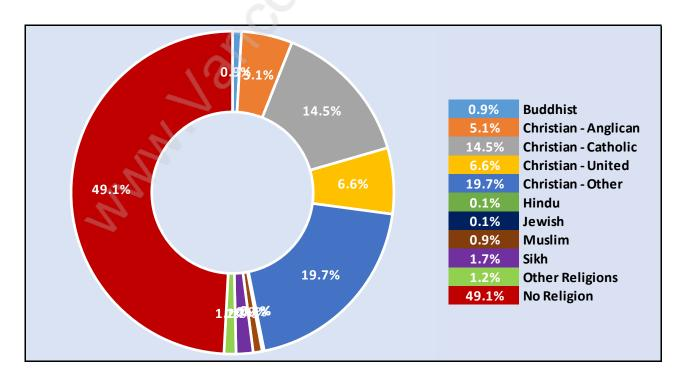
# Occupied Dwellings by Structure Type in West Central Dominant Bulding Type - Houses





## Private Dwellings by Period of Construction in West Central Dominant Period of Construction - 1961-1980

### Population by Religion in West Central



# Population by Home Languages in West Central

(	)% 1	<b>10%</b>	20%	30%	40%	50%	60%	70%	80%	90%	100%
English											93.3%
Multiple Languages	1.8	%									
Korean	0.7%	6									
Panjabi	0.5%	6									
Spanish	0.5%	6									
Persian	0.4%	6									
Tagalog	0.3%	5									
Other Languages	0.3%	5									
Russian	0.3%	5									
Cantonese	0.2%	5									
Vietna mes e	0.2%	, )									
Mandarin	0.2%	, )									
French	0.2%	5									
Chinese n.o.s	0.1%										
Hindi	0.1%										
German	0.1%										
Portuguese	0.1%										
Greek	0.1%										
Polish	0.1%										
Italian	0.1%										
Hungarian	0.1%										
Romanian	0.1%										
Tamil	0.0%										
Urdu	0.0%										
Bengali	0.0%										
Gujarati	0.0%										
Japanese	0.0%										
Arabic	0.0%	$0^{\prime}$									
Aboriginal Languages	0.0%										
Somali	0.0%										
Czech	0.0%										
Turkish	0.0%										
Serbian	0.0%										
Creoles	0.0%										
Croatian	0.0%										
Dutch	0.0%										
Ukrainian	0.0%										