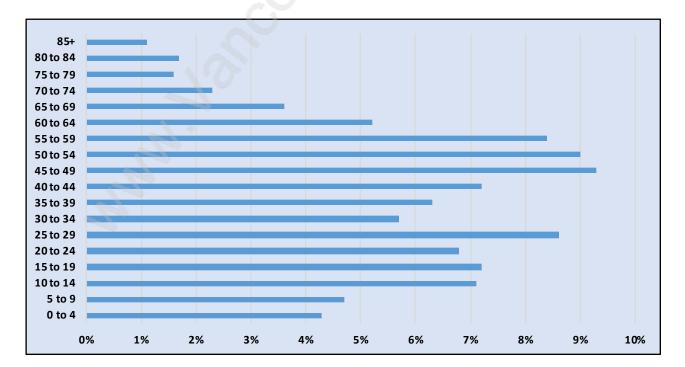
West End New Westminster



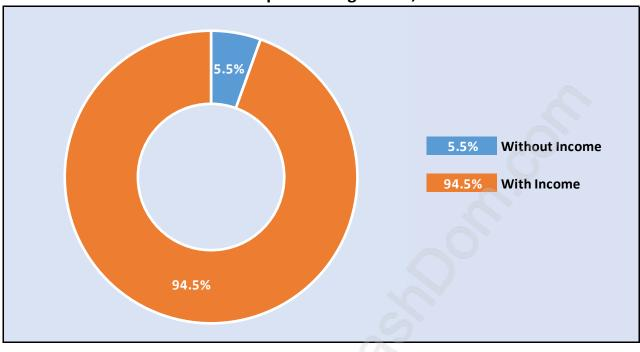


Population Trends in West End New Westminster

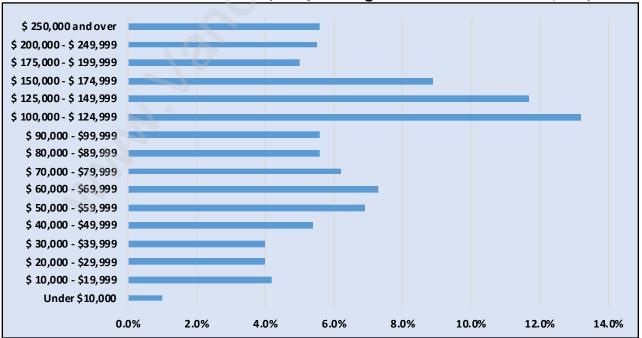
Population by Age in West End New Westminster



Population Age 15+ by Income Status in West End New Westminster Total Population Age 15 - 4,072

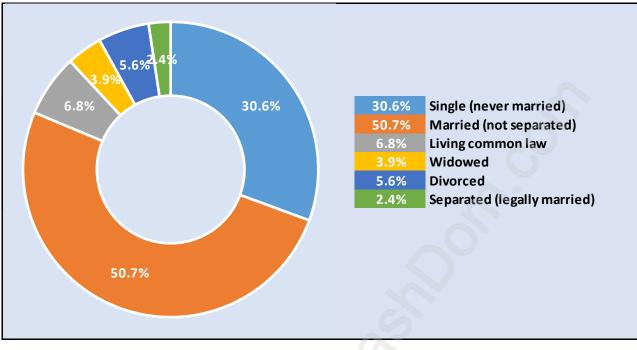


Households by Income in West End New Westminster Total Number of Households - 1,684 / Average Household Income - \$117,656

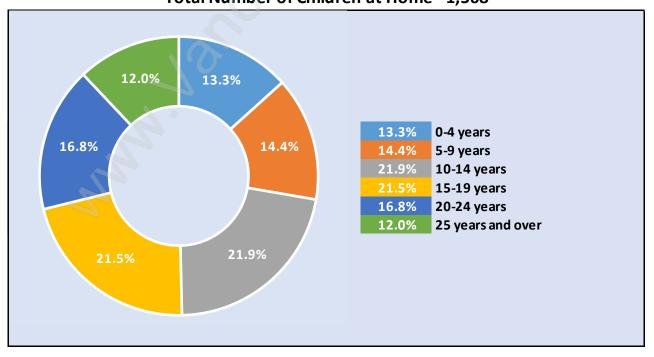


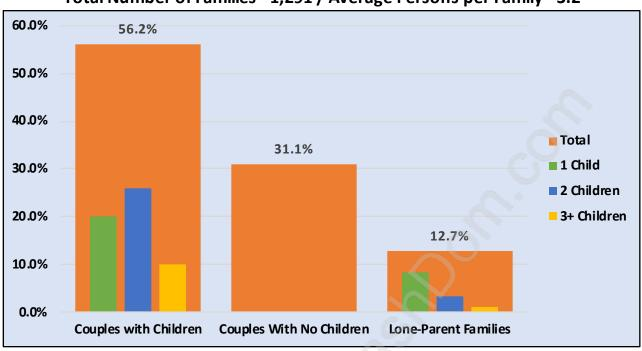
Families in West End New Westminster





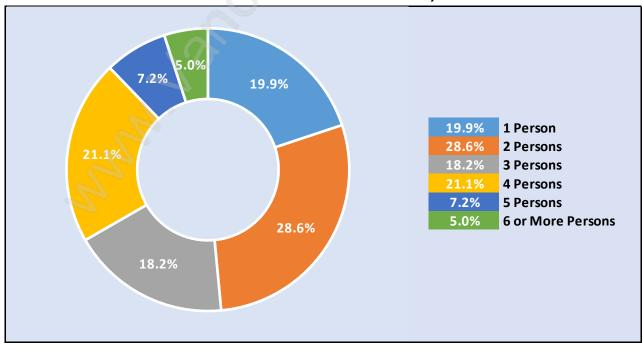
Children at Home in West End New Westminster Total Number of Children at Home - 1,568



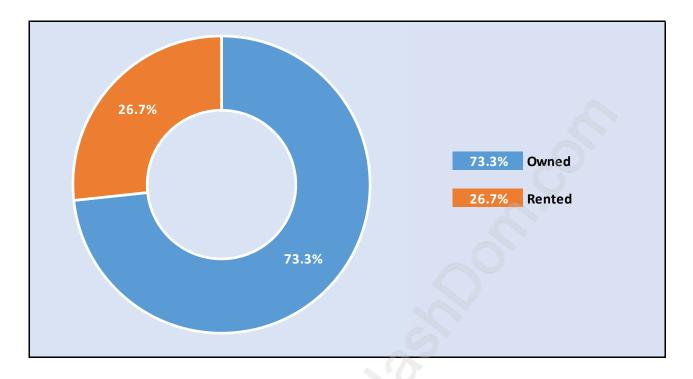


Family Structure in West End New Westminster Total Number of Families - 1,291 / Average Persons per Family - 3.2

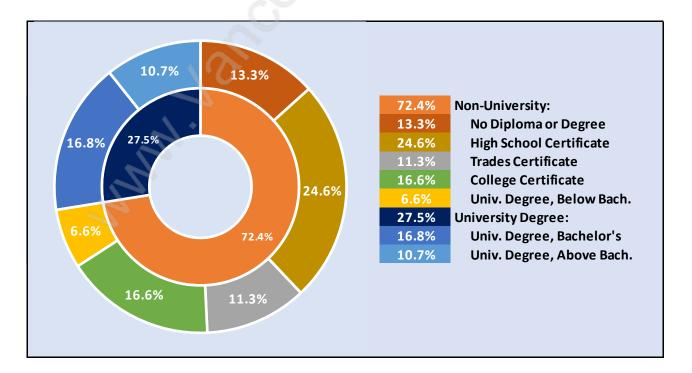
Households by Household Size in West End New Westminster Total Number of Households - 1,684



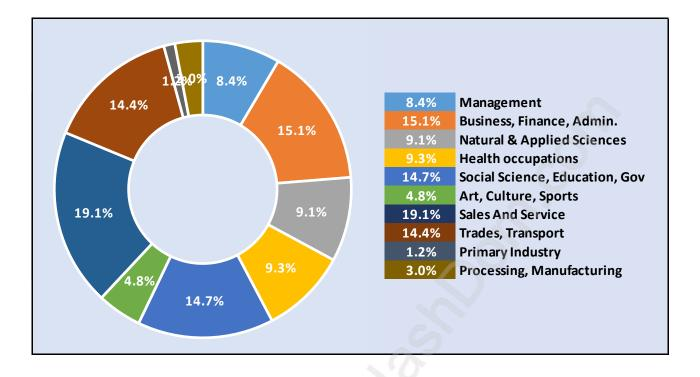
Dwellings in West End New Westminster



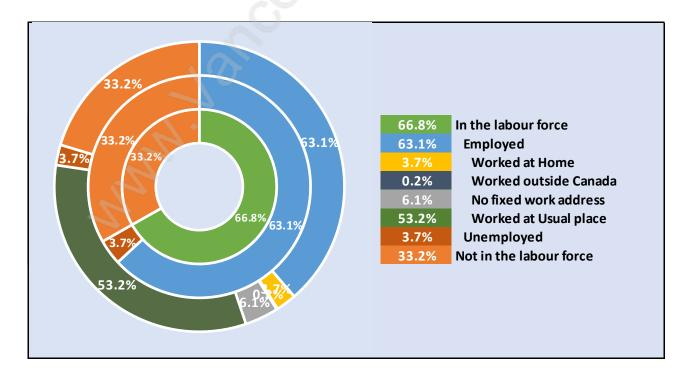
Population Age 15+ in West End New Westminster



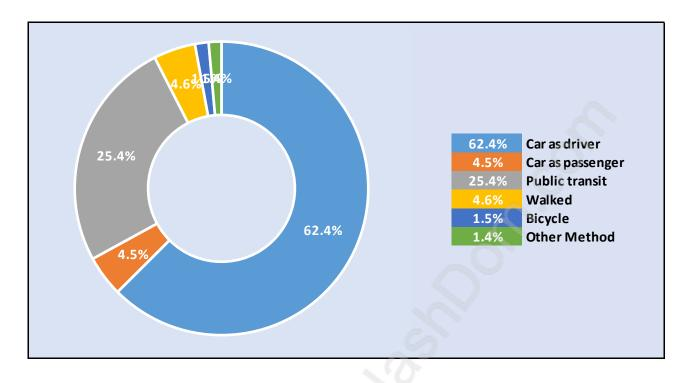
Labour Force by Occupation in West End New Westminster



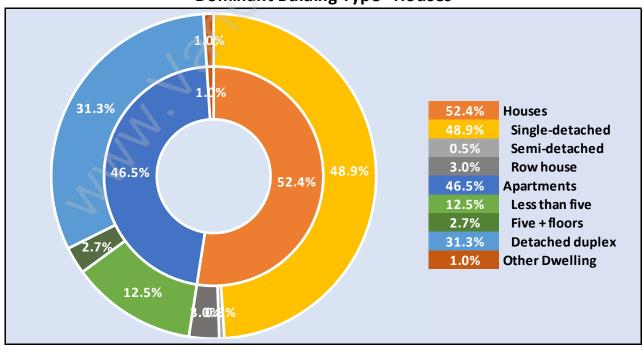
Labour Force Participation in West End New Westminster



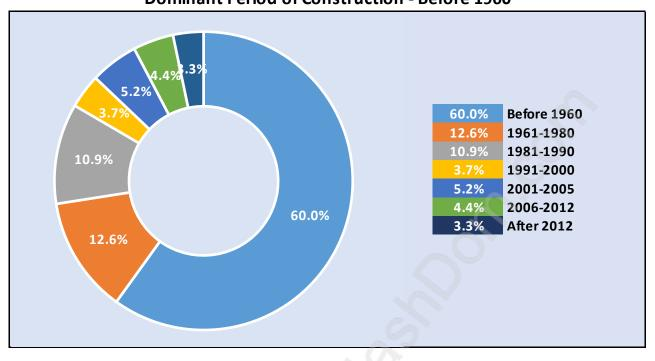
Travel To Work in (from) West End New Westminster



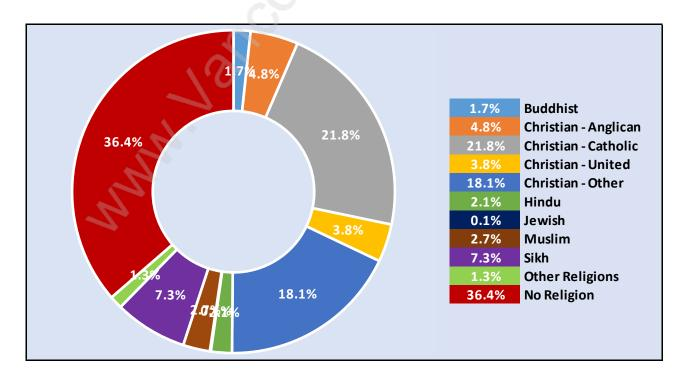
Occupied Dwellings by Structure Type in West End New Westminster Dominant Bulding Type - Houses



Private Dwellings by Period of Construction in West End New Westminster Dominant Period of Construction - Before 1960



Population by Religion in West End New Westminster



Population by Home Languages in West End New Westminster

	0%	10%	20%	30%	40%	50%	60%	70%	80%	90%
English									77.9	%
Multiple Languages		6. <mark>0%</mark>								
Panjabi	i 📃	4.2 <mark>%</mark>								
Taga log	; 📃 2	.2%								
Mandarin	1	.5%								
Spanish	1.	0%								
Other Languages	0.	8%								
Cantonese	0.	7%								
Chinese n.o.s	0.	7%								
Hindi	0.	7%								
Persian	i 0.!	5%								
Russian	- F	5%								
Romanian	- C	5%								
Bengali		4%								
Korean		1%								
Vietnamese	e 0.3	3%								
Arabic										
Polish	0.3	3%								
German		2%								
French	0.2	2%								
Urdu		L%								
Portuguese		L%								
Italian		L%								
Czech		L%								
Serbian		L%								
Croatian		L%								
Tami										
Gujarat	i 0.0)%								
Japanese										
Greek										
Aboriginal Languages										
Somali										
Turkish										
Creoles	0.0)%								
Hungarian	0.0)%								
Dutch)%								
Ukrainian	0.0)%								