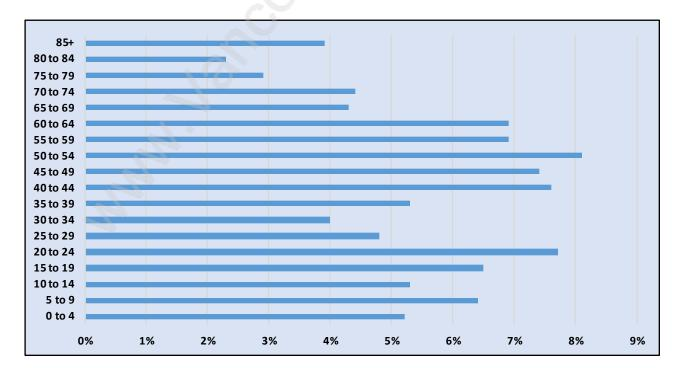
Windsor Park



1,095 1,089 1,090 1,085 1,079 1,080 1,075 1,072 1,069 1,070 1,064 1,065 1,060 1,055 1,050 2012 2017 2020 2022 2027

Population Trends in Windsor Park

Population by Age in Windsor Park

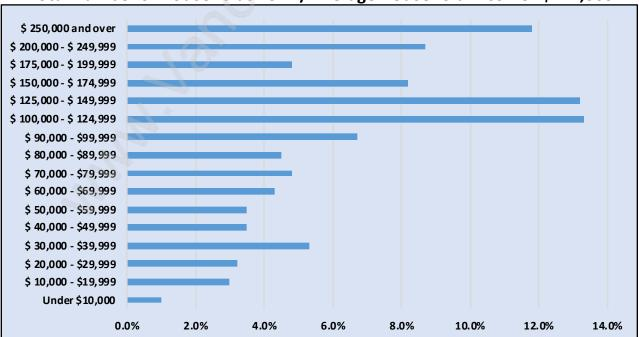


Total Population Age 15 - 853

Population Age 15+ by Income Status in Windsor Park

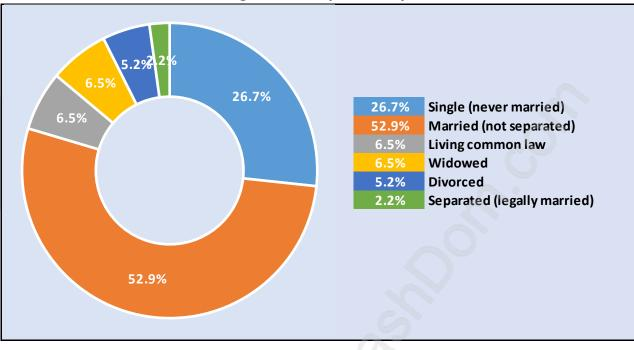
Total Number of Households - 341 / Average Household Income - \$144,360

Households by Income in Windsor Park

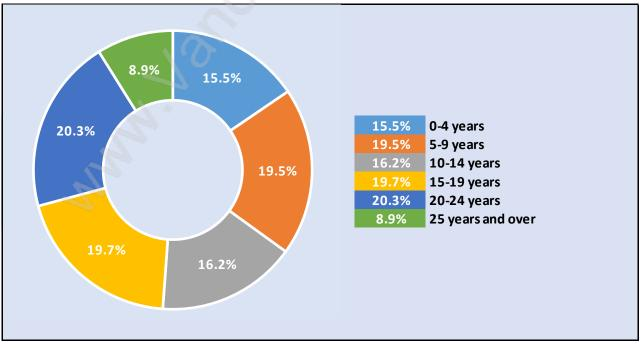


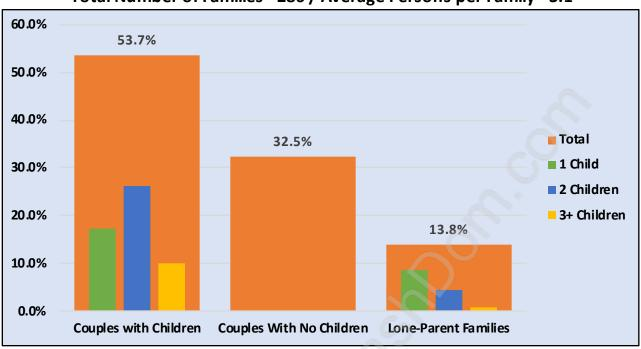
Families in Windsor Park

Average Persons per Family - 3.1



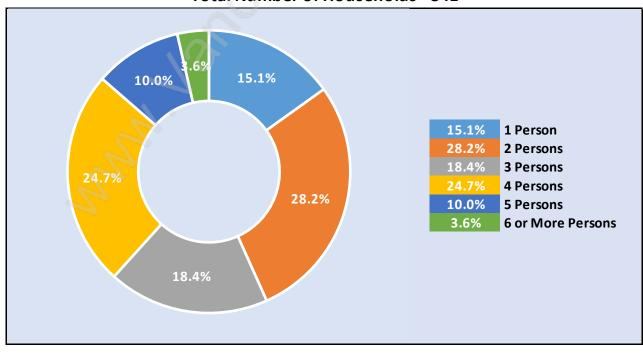
Children at Home in Windsor Park Total Number of Children at Home - 346

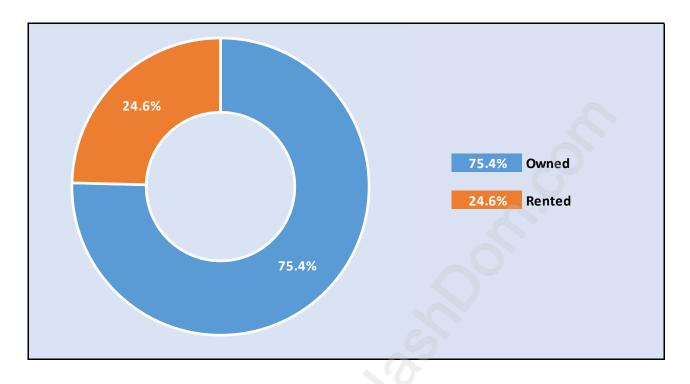




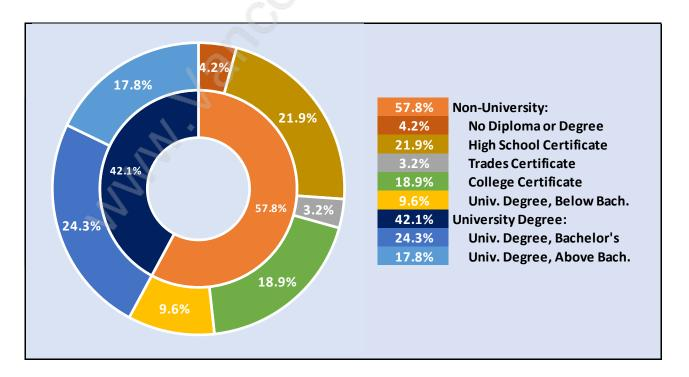
Family Structure in Windsor Park Total Number of Families - 286 / Average Persons per Family - 3.1

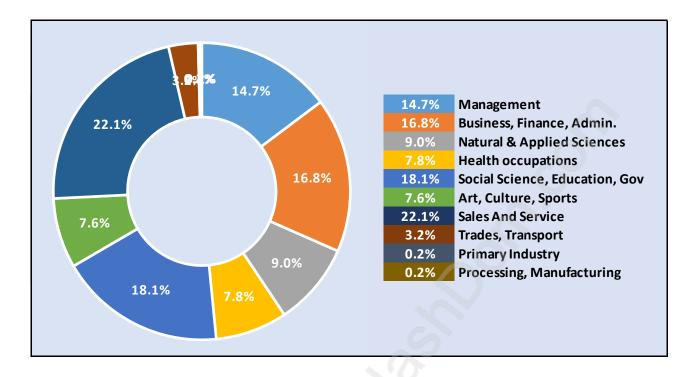
Households by Household Size in Windsor Park Total Number of Households - 341



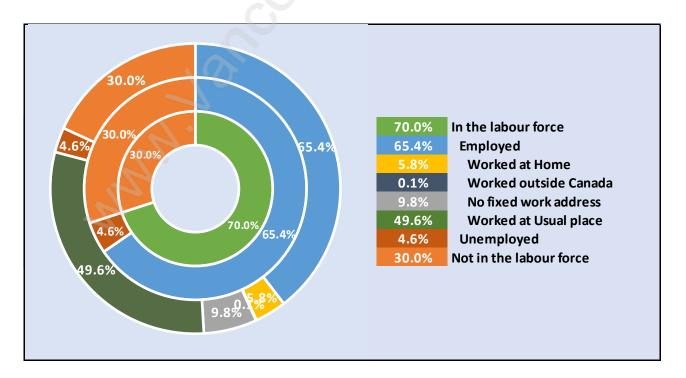


Population Age 15+ in Windsor Park

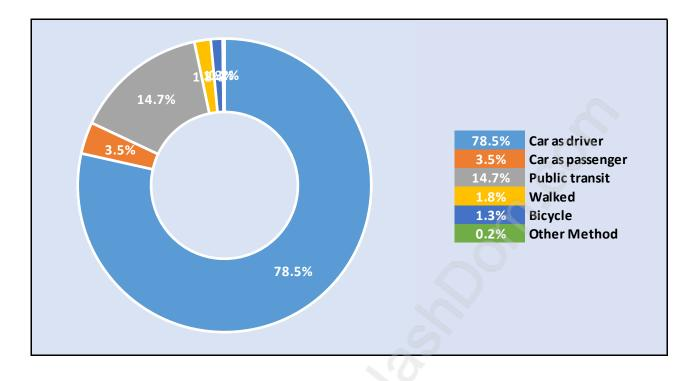




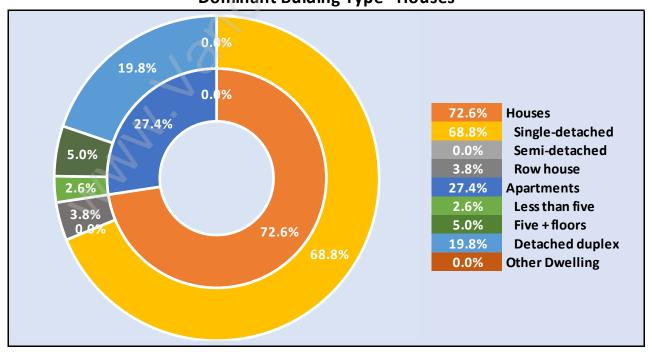
Labour Force Participation in Windsor Park

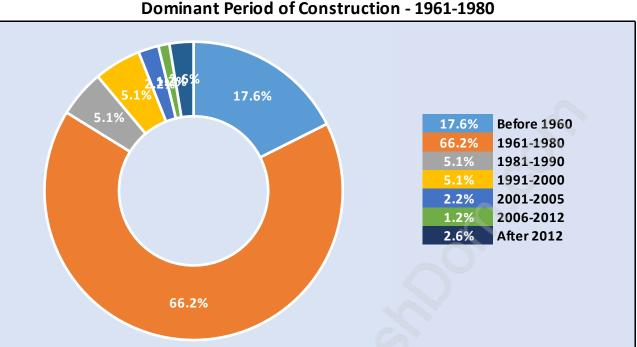


Travel To Work in (from) Windsor Park



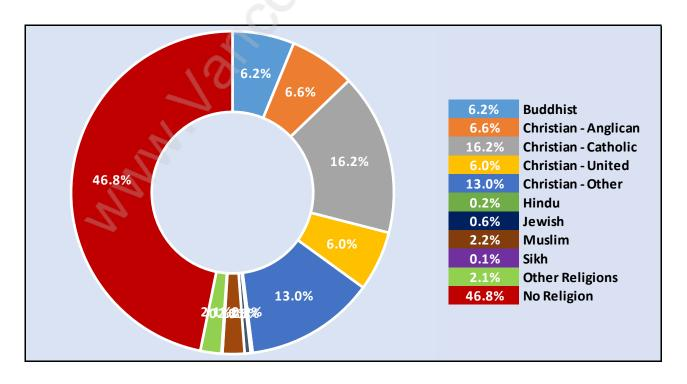
Occupied Dwellings by Structure Type in Windsor Park Dominant Bulding Type - Houses





Private Dwellings by Period of Construction in Windsor Park Dominant Period of Construction - 1961-1980

Population by Religion in Windsor Park



Population by Home Languages in Windsor Park

	0% 10%	20%	30%	40%	50%	60%	70%	80%	90%	100%
English	-				I			1	89	.4%
Multiple Languages	2.7%									
Cantonese	1.4%									
French	1.1%									
Mandarin	1.0%									
Korean	0.9%									
Persian	0.9%									
Spanish	0.4%									
Urdu	0.4%									
Japanese	0.4%									
Czech	0.4%									
Romanian	0.4%									
German	0.2%									
Tagalog	0.1%									
Other Languages	0.1%									
Panjabi	0.0%									
Chinese n.o.s	0.0%									
Vietnamese	0.0%									
Hindi	0.0%									
Tamil	0.0%									
Bengali	0.0%									
Gujarati	0.0%									
Portuguese	0.0%									
Arabic	0.0%									
Greek	0.0%									
Russian	0.0%									
Polish	0.0%									
Italian	0.0%									
Aboriginal Languages	0.0%									
Somali	0.0%									
Turkish	0.0%									
Serbian	0.0%									
Creoles	0.0%									
Croatian	0.0%									
Hungarian	0.0%									
Dutch	0.0%									
Ukrainian	0.0%									