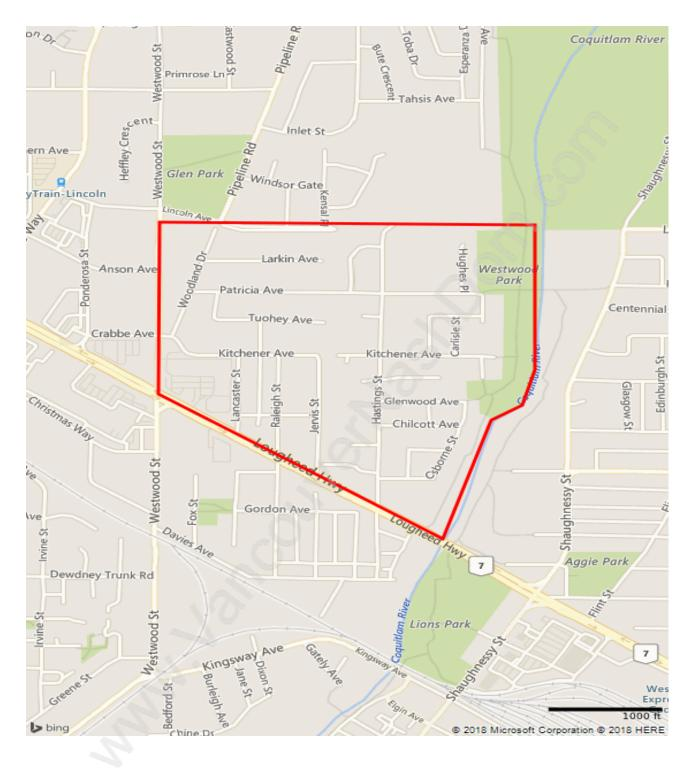
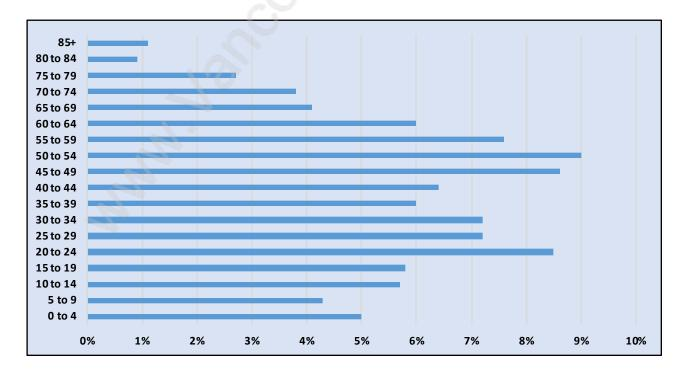
#### **Woodland Acres**

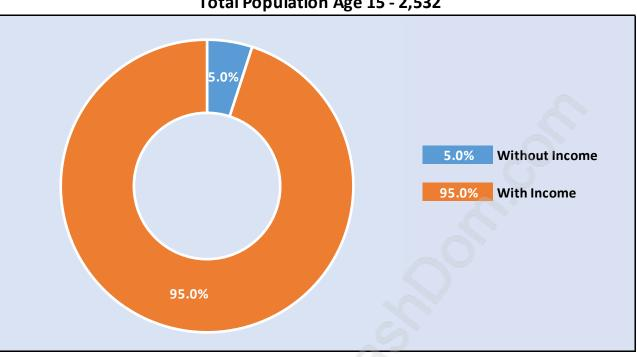




#### **Population Trends in Woodland Acres**

### Population by Age in Woodland Acres

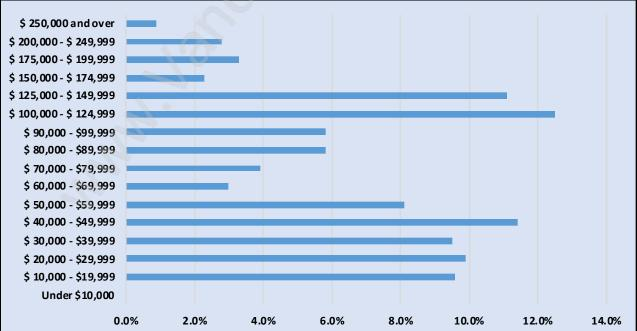




### Population Age 15+ by Income Status in Woodland Acres Total Population Age 15 - 2,532

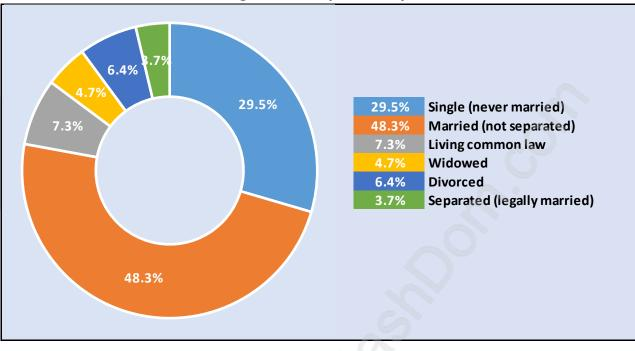
## Households by Income in Woodland Acres

#### Total Number of Households - 1,037 / Average Household Income - \$86,140

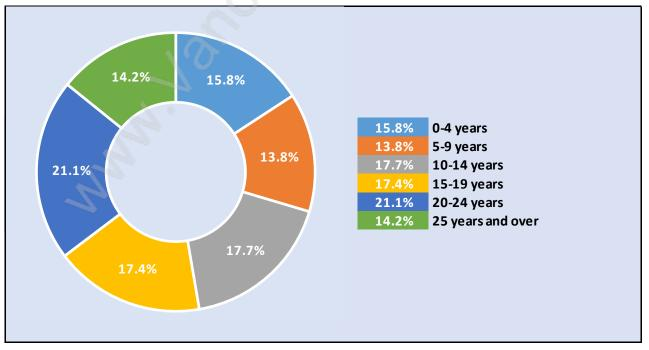


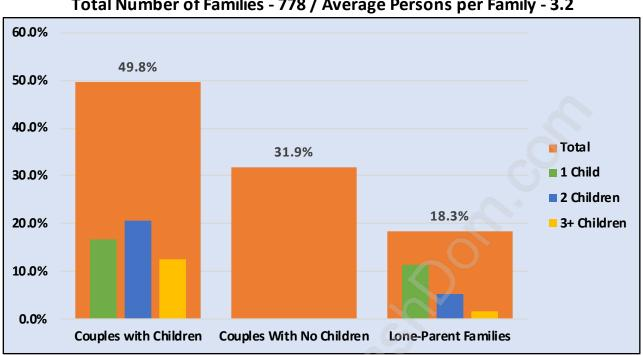
#### **Families in Woodland Acres**

Average Persons per Family - 3.2



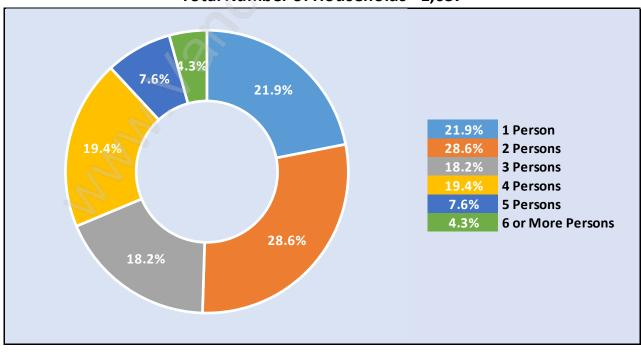
#### Children at Home in Woodland Acres Total Number of Children at Home - 944

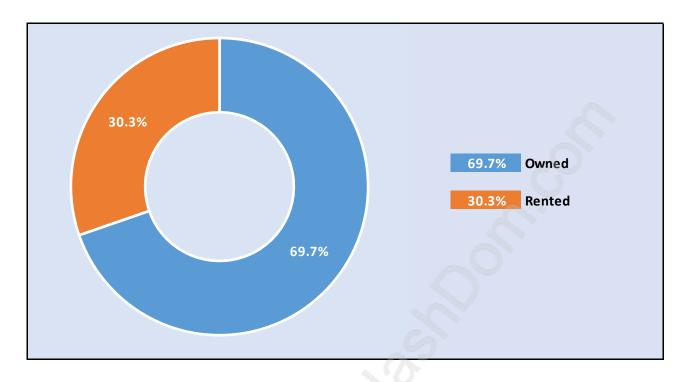




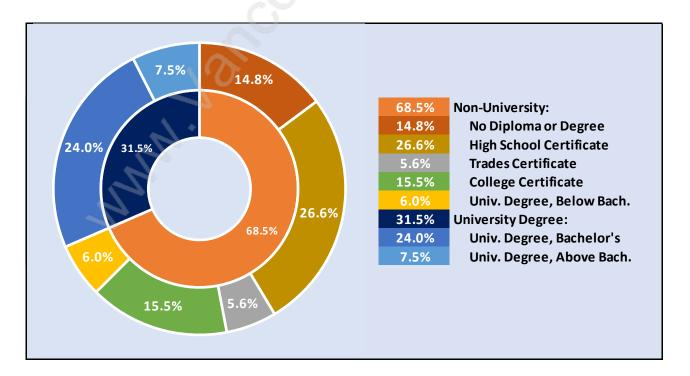
#### Family Structure in Woodland Acres Total Number of Families - 778 / Average Persons per Family - 3.2

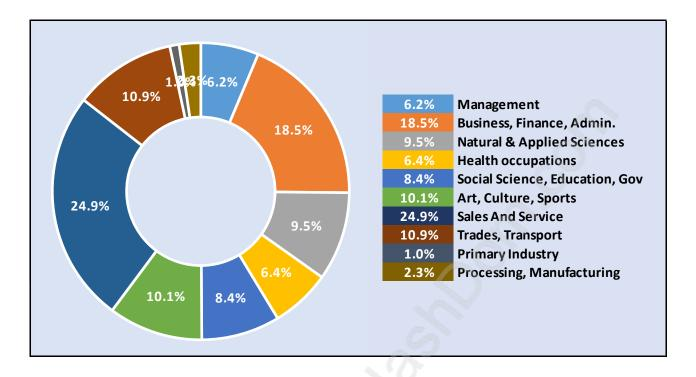
### Households by Household Size in Woodland Acres Total Number of Households - 1,037



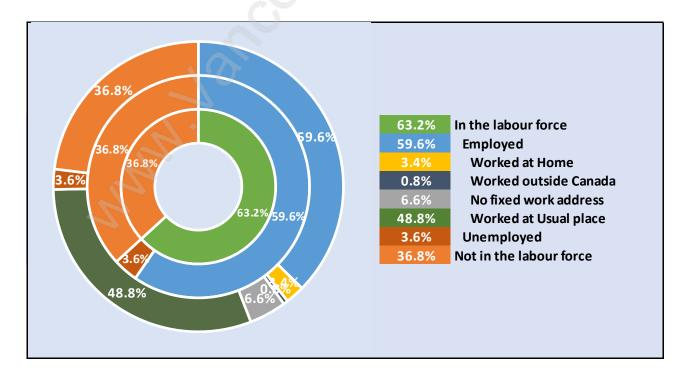


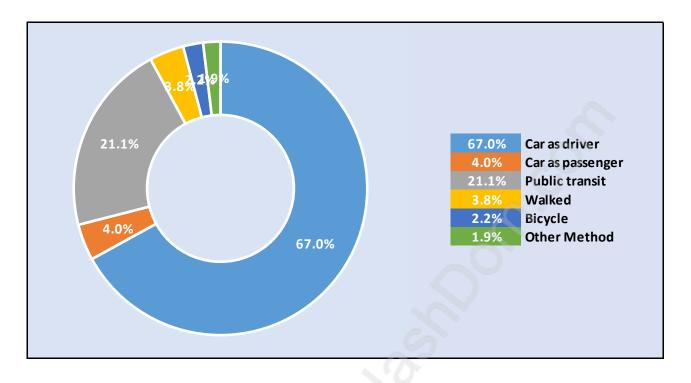
#### Population Age 15+ in Woodland Acres



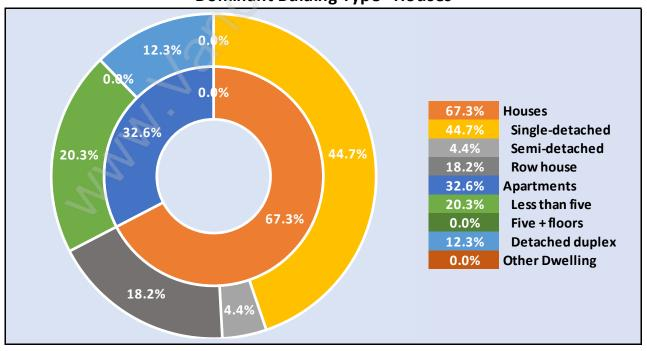


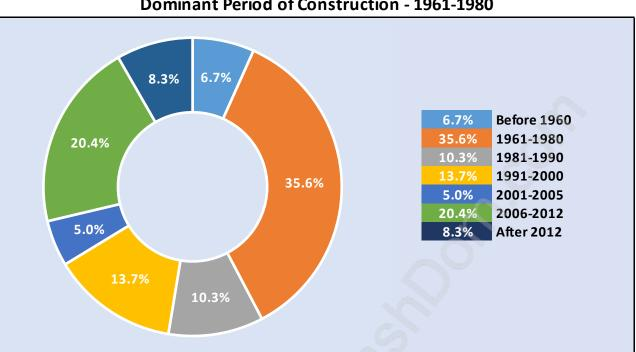
#### Labour Force Participation in Woodland Acres





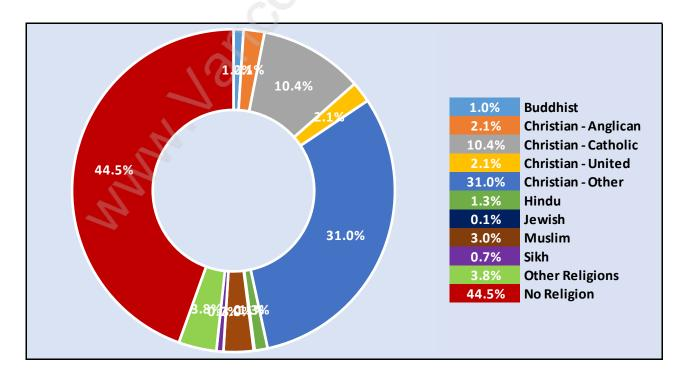
### Occupied Dwellings by Structure Type in Woodland Acres Dominant Bulding Type - Houses





#### Private Dwellings by Period of Construction in Woodland Acres Dominant Period of Construction - 1961-1980

### Population by Religion in Woodland Acres



## Population by Home Languages in Woodland Acres

	0%	10%	20%	30%	40%	50%	60%	70%	80%
English								69.5	5%
Mandarin		5.4%							
Multiple Languages		5.1%							
Cantonese		3.5%							
Chinese n.o.s	2	2.9%							
Korean	1.	6%							
Persian	1.	6%							
Other Languages	1.	3%							
Romanian	1.	2%							
Taga log	1.:	1%							
Russian	1.:	1%							
Spanish		0%							
Hindi	0.9	9%							
Arabic	0.5								
Polish									
Panjabi									
Gujarati	0.4								
German	0.3								
Japanese									
French									
Vietnamese									
Portuguese	0.2								
Croatian									
Urdu	0.1								
Czech	0.1								
Turkish	0.1								
Tamil									
Bengali									
Greek									
Italian									
Aboriginal Languages Somali									
Serbian	0.0 0.0								
Creoles	0.0								
Hungarian									
Dutch									
Ukrainian									
UKI dii II dii	0.0	70							